
ANNUAL RE





CSIR-INSTITUTE OF HIMALAYAN BIORESOURCE TECHNOLOGY Palampur (H.P.), India

Annual Report 2010-11

With Best Compliments from

Dr. Paramvir Singh Ahuja
Director



CSIR-INSTITUTE OF HIMALAYAN BIORESOURCE TECHNOLOGY PALAMPUR (HP) 176 061

© DIRECTOR, CSIR-IHBT, PALAMPUR

Published by: Dr. Paramvir Singh Ahuja

Director

CSIR-Institute of Himalayan Bioresource Technology

Palampur, Himachal Pradesh-176 061 INDIA

Phone: +91- 1894-230411, Fax: +91- 1894-230433

Email: director@ihbt.res.in Web: http://www.ihbt.res.in

Editorial Board:

Dr. Amita Bhattacharya

Dr. Markandey Singh

Dr. V Shanmugam

Dr. Vipin Hallan

Dr. Sanjay K Uniyal

Dr. Shashi Bhushan

Dr. Gireesh Nadda

Dr. Neeraj Kumar

Dr. Pralay Das

Mr. Sanjay Kumar

Mr. Prashanta Kumar Behera

Convener: Mr. Mukhtiar Singh

Photography and cover design: Mr. Pabitra Gain

MISSION

Committed to provide R&D services on economic bioresources in western Himalayan region leading to value added plants, products and processes for industrial, societal and environmental benefits.

THRUST AREAS

- Biodiversity mapping and conservation
- Bioprospection of Himalayan bioresources
- Genomics, proteomics and metabolomics
- Adaptation biology
- Natural products chemistry
- Plant health management
- Nanobiology
- Bioinformatics



CONTENTS

From the Director's desk	i
Characterization and management of Himalayan bioresources	1
Genomics and proteomics	12
Bioinformatics	16
Nanobiology	18
Natural products chemistry	20
Medicinal and aromatic plant chemistry	29
Plantation crops	41
Edible and spice crops	50
Flower crops	55
Microbiology	61
Plant Protection	63
CSIR-EMPOWER Scheme	68
Rural development	69
Support services	89
Rajbhasha activities(राजभाषा गतिविधियां)	94
Patents and publications	97
Doordarshan programmes	116
Awards and recognition	117
Thesis awarded	118
Invited lectures	120
Guest lecturers	123
Training, workshop, meeting organized	124
Conferences/ symposia organized	126
Visits abroad	126
Trainings imparted	126
Linkages	127
MoUs	129
Meeting attended and participation in exhibitions	130
Visitors	130
Important events	133
Research Council	146
Management council	147
Staff	148



FROM THE DIRECTOR'S DESK

The relevance of IHBT's research mandate is underlined by the fact that '2010 was the year of biodiversity' and '2011 is the year of Chemistry'. Today, ecological integrity in the face of anthropogenic pressures and climate change is of utmost importance. Furthermore, the economics of ecologies and their sustainability in natural and agrarian systems is significant. Green technologies are central to drive growth and improve the quality of the environment as well as standard of life. Value addition to products per unit of our bioresources is the key for future development of a harmonious society. It is towards this global goal that our mandate focuses.



The gap of on-site data, which has been the major lacunae in forecasting the imprints of climate change has been filled up to an extent through our initiatives in demarcating long term experimental plots for periodic monitoring in different ecosystems in the Himalayan region. This was possible with the support of the H.P. State Forest Department. Simulation studies under Free Air CO₂ Enrichment and controlled environments were also initiated to strengthen the validation of our forecasting at the level of ecosystems, communities, organisms, metabolomes, proteomes and genomes. In this context, genome wide expression studies with *Picrorhiza kurrooa* reflect the changes in the production of the active principles that could occur under varying temperature regimes.

The reclaiming of the dumping sites of National Hydro Power Corporation in difficult Himalayan terrain was a daunting challenge undertaken by the Biodiversity division.

Activities were intensified on the demonstrations, trainings and distribution of quality planting materials in the areas of medicinal and aromatic plants, tea, flower crops, spices, stevia and bamboos to meet the increasing demands for these crops. Our experiments on saffron in association with SKUAST in J&K proved successful in raising disease free bulbs. This model needs up-scaling for field applications. Virus free rootstocks and budwood of apple, plum and cherry were developed for distribution to farmers via commercial Tissue Culture Units in H.P., namely, Neva Plantations, Kangra Monal Biotech, Una and Rajat Biotech, Ghumarwin.

Bamboos supplied to the Delhi Parks and Garden Society adorned the sites of the Commonwealth Games. Locally, trainings were imparted on charcoal making from bamboos in the small-drumbased-kilns designed for domestic use in homesteads. The mobile essential oil extraction unit was deployed for field demonstrations in remote rural areas. This was a major attraction at the CSIR Technofest -2010 pavilion at Pragati Maidan, New Delhi. Many agencies and State governments are interested in deploying this unit. A pilot scale process was standardized for the extraction of β -ascein from seeds of *Aesculus indica*, which otherwise goes waste in the mid-Himalayan zone. Apple and rose seed oil processes are other possibilities for waste biomass utilization. Process for obtaining

dietary fiber from apple pomace is also being worked upon in association with Himachal Pradesh Horticultural Produce Marketing & Processing Corporation Ltd. (HPMC).

For the synthesis of natural products and pharmaceuticals, eco-friendly chemo- and regio-selective reduction of nitro compounds is very important, and significant strides have been made by our scientists in this direction. Furthermore, an economic and green process was developed for the synthesis of hydroxylated DSB's (distyrylbenzenes) and OPVs (oligophenylenevinylenes). These have a wide spectrum of bioactivities for drug development.

A significant development during the year was the inauguration of our Regulatory Research Centre by the Hon'ble Chief Minister of H.P., Prof. Prem Kumar Dhumal. This centre would hasten the testing of new products developed at the institute as well as by other agencies. New initiatives in the areas of Nanobiology and Bioinformatics yielded good results and strengthened the mandate of the institute.

The other infrastructural facilities that were added include the extension of floor space for nutraceutical processing and Transmission Electron Microscope.

The quality of our publications witnessed a steady improvement in all areas of research. IHBT made concerted efforts to portray its know-how through circulation of bulletins, TV/radio broadcasts and popular articles in relevant magazines.

The year witnessed the commencement of the AcCSIR giving an academic orientation to the institutional system so as to provide quality HR to the nation in S&T.

With the challenges posed by the members of the Research Council, and the dynamic leadership of our Director General, **Team IHBT** marched ahead contributing towards environmental, societal and scientific goals for economic benefits.

(Paramvir Singh Ahuja)

Par MK

CHARACTERIZATION AND MANAGEMENT OF HIMALAYAN BIORESOURCES

SURVEY AND MAPPING

Field survey generates primary information on the occurrence, distribution, density and ecological attributes of the floral wealth of a geographical entity for efficient planning and management of plant resources. Since 1994, the important components of this activity have been survey, collection and enumeration of plant specimens, and digitization of data. A total of 33 localities in Bilaspur, Hamirpur, Kangra, Kullu, Mandi, Solan and Una districts of H.P. were covered in 19 surveys for floristic, ethnobotanical and ecological studies during the year (**Fig. 1a**). Out of these, 6 surveys were conducted for ecological studies, 3 for marking permanent plots regarding climate change, 3 for recording spectral signatures of flora, 5 for pteridophytic collections and 2 for collection of flora. A total of 400 specimens including 100 angiospermic and pteridophytic species each were collected for enrichment of IHBT herbarium (PLP). Consolidated and compiled information on the specimens in PLP was published in the form of a catalogue.



Fig. 1a A survey team in the high altitudes of Himalaya

Plant sampling in interior areas of Dhauladhar revealed heavy anthropogenic pressure on medicinal plants, primarily *Picrorhiza kurrooa*. People camp in alpine regions for almost 5 months for collection of these plants. Similarly, in a part of Chamba, almost 11% of the *Taxus baccata* population was observed to be under pressure because of debarking. No regeneration in this species was observed with complete absence of seedlings and saplings. On the other hand, *Sapium sebiferum*, a highly invasive species was observed gaining dominance in nature. Its extent of occurrence was recorded to be 4091.44km² with major distribution and concentration in Kangra followed by Mandi districts (**Fig. 1b**). Profuse flowering and recruits indicated good regeneration of this species. At majority of places, the plant was found associated with *Ageratum*, *Eupatorium*, *Lantana* and other weedy species.



Fig. 1b Extent of occurrence of Sapium sebiferum

Spectral library of Himalayan flora (Funded by Space Applications Centre, ISRO, Ahmedabad)

In continuation to previous activity, field reflectance spectra from naturally occurring and ornamental species were recorded using handheld spectroradiometer (325 to 1075nm) at 1.4nm sampling interval. The narrow band spectral indices like structural, chlorophyll related, red edge and the derivative based were computed from reflectance spectra (**Table 1**).

Table 1 Vegetation indices of plant species

Structural indices	Natural vegetation		Ornamental vegetation		
	Minimum	Maximum	Minimum	Maximum	
Normalized Difference Vegetation Index (NDVI)	0.5139	0.8828	0.5475	0.8951	
Simple Ratio (SR)	3.1146	16.0689	3.4198	18.0576	
Soil Adjusted Vegetation Index (SAVI)	0.3709	0.7712	0.4791	0.7804	
Modified SAVI (MSAVI)	0.3376	0.8293	0.4774	0.8451	
Optimized SAVI (OSAVI)	0.4580	0.8319	0.5170	0.8438	
Modified SR (MSR)	-0.5486	-0.2081	0.4215	0.2065	
Renormalized Difference Vegetation Index (RDVI)	0.3573	0.7375	0.4891	0.7457	
Chlorophyll/Pigment related Indices					
Modified Chlorophyll Absorption Index (MCARI)	-0.0647	1.1208	0.4249	0.8556	
Transformed CARI (TCARI)	0.0658	0.3876	0.1146	0.3054	
Structural Insensitive Pigment Index (SIPI)	0.6808	0.8936	0.7312	0.8925	
Normalized Pigment Chlorophyll Index (NPCI)	-0.0300	0.4083	0.0821	0.7218	
Photochemical Reflectance Index (PRI)	-0.0011	9.7784	-0.1751	-0.0115	
Red Edge Indices					
REDEDGE (740 nm)	0.2237	0.0523	0.0883	0.2081	
REDEDGE (750 nm)	0.1324	0.4822	0.2238	0.4951	
Zarco Tejada and Miller (ZTM)	1.5122	3.4393	1.4108	2.7761	
Derivative Analysis Indices					
dG - Minimum of 1^{st} derivative reflectance in the green (~570 nm)	-0.0039	-0.0005	-0.0009	0.0001	
dg - Maximum of 1st derivative reflectance of the green (~525 nm)	0.0008	0.0049	0.0011	0.0046	

Normalized Difference dG and dg (GGFN)	2.5000	15.0000	0.8571	4.6000
DRE - Maximum of 1 st derivative of the reflectance in the red edge (~700-710 nm)	0.0038	0.0142	0.0074	0.0137
Normalized difference of dRE and dG (EGFN)	0.4140	0.8240	0.2813	0.8514
DDRE - Maximum of ^{2nd} derivative reflectance in the red edge (~690 nm)	0.0004	0.0011	0.0005	0.0012

Plant diversity and soil attributes

The inter-correlation between Indian Remote Sensing Satellite (IRS) P6 LISS III multispectral image, plant species diversity and physico-chemical characteristics of soil were evaluated in the Kinnaur region of H.P. The study aimed at modeling of spectral variability of vegetation communities. It was inferred that the plant species diversity and soil physico-chemical characteristics affecting vegetation communities can be assessed using low cost multispectral satellite data.

Above ground biomass estimation

Extensive surveys were conducted during March-April, 2010 in Bilaspur forest division. In a rapid assessment strategy, total 60 plots of 0.5ha representing 8 forest types were selected (**Fig. 2**). In addition, the four corners of the plots were recorded using GPS receiver for spatio-temporal monitoring. Five sub-plots of $10 \times 10 \text{m}^2$ were laid in the four corners as well as in the centre for estimating shrub population and biomass. In all these sub-plots, four corners of $1 \times 1 \text{m}^2$ plots were laid to assess the herbaceous populations.

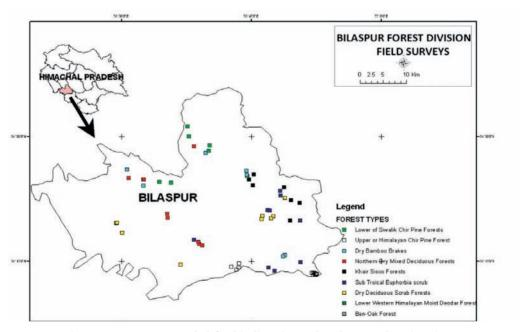


Fig. 2 Forest types sampled for biodiversity and carbon stock estimations

For ecological analyses of the landscape, latest high resolution satellite data (IRS LISS III and LISS IV satellite sensors) and 1:15000 topographic maps were used. The forest management maps were also scanned and digitized for Range and Beat boundaries.

At present, there are one Reserve Forest (RF), 13 Demarcated Protected Forests (DPF) and 417 newly notified DPFs in the entire forest division. The new DPFs form 80-85% of the forest area. The boundaries for these new DPFs were identified from the forest topo-sheets and digitized for their actual area estimation.

A total of 200 species of plants were encountered in the whole district. Of which, population data of ca.150 species was recorded. The voucher specimens were deposited in the herbarium of the institute.

Ecological characterization

A study was undertaken to describe the vegetation of Kinnaur on a multiple scale in three contrasting landscapes and to assess the extent of fragmentation using satellite images. Kinnaur (30°22'40"N to 33°12'40"N and 75°47'55"E to 79°04'20"E), a north-eastern frontier district in H.P., spans over an area of about 6400km² and has a heterogeneous landscape. It has three subdivisions, Pooh, Kalpa and Nichar. The species diversity of vegetation communities and their soil physico-chemical characteristics were also compared. The total landscape area (TLA) covered by natural vegetation is 285415.80ha with Nichar (Fig. 3), Kalpa (Fig. 4), and Pooh covering 65142.16, 52901.93 and 167371.71ha area, respectively. Pooh, the largest block lying in the east was poor in terms of landscape composition as compared to Nichar. Though rich in LSE, the extent of fragmentation was highest in Nichar. It has higher mean values of species diversity than other blocks. This was in contrast to the Pooh landscape, where the patch as well as the species diversity were the lowest. The mean values of soil physico-chemical characteristics in the three blocks showed that the available N and P significantly differentiate the landscapes. The mean values for soil bulk density, pH, EC and available P were significantly higher, but the values for soil porosity, saturation percentage, moisture percentage, organic C, available N and K, total N and K, and C/N ratio were low in Pooh as compared to Kalpa and Nichar.

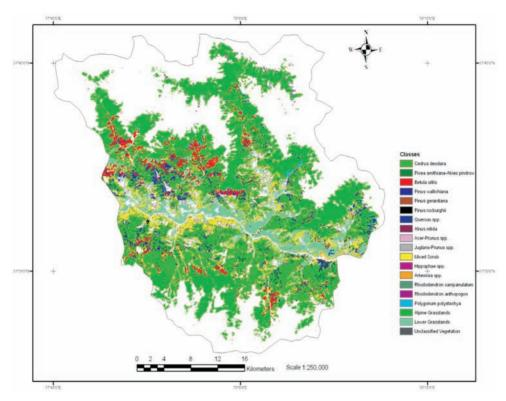


Fig. 3 Vegetation map of Nichar landscape

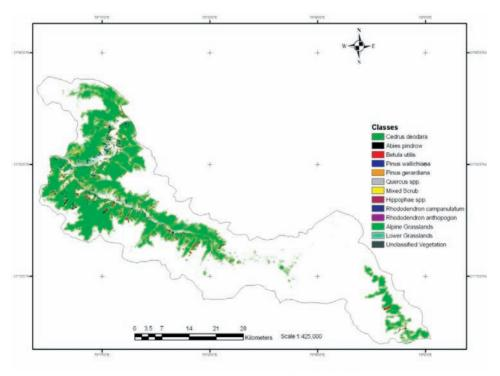


Fig. 4 Vegetation map of Kalpa landscape

Exploratory studies on climate change and adaptation of species complexes (NWP-0020)

The physical, soil and geological maps of the study areas (Dhauladhar Wildlife Sanctuary, Great Himalayan National Park, Rupi-Bhabha Wildlife Sanctuary and Pin Valley National Park) were prepared in Geographic Information System (GIS) environment. These maps were prepared by scanning, geo-referencing and digitization of the hard copy maps published by Survey of India (SOI), Dehradun; National Bureau of Soil Survey & Landuse Planning (NBSS & LUP), Nagpur; and Wadia Institute of Himalayan Geology, Dehradun, respectively. The physical map depicts information on major locations, transport network, contours, glaciers and rivers in the study area. The soil and geological maps provide information on soil taxonomy and lithological units of the region, respectively.

In seed biology studies, seeds of *Rumex nepalensis* collected from different altitudes differed in their germination response such that the percent germination in high altitude ecotypes showed greater decline with rise in temperature. However, the optimum seed germination in *Trifolium repens* occurred at 20°C.

The transcriptome of *P. kurrooa* was analysed at high (HPSC) and low picrosides synthesizing (LPSC) conditions using next generation sequencing platform. HPSC and LPSC represented different temperature regimes expected during climate change scenario. For HPSC, a total of 31338 assembled transcripts were obtained with 100bp as the minimum length, 403.87bp as average length at 64.68 average coverage. A total of 2029 assembled transcripts (6.48%) were longer than 1000bp, while the longest assembled transcript was 5326bp. For LPSC, 63718 assembled transcript sequences were obtained with minimum 100bp length, 434.39bp average length and an average coverage of 71.26. Sequences longer than 1000bp were 4988 with a maximum sequence length of 5210bp. Data showed up-regulation of the pathway genes at HPSC.

Initiatives on pteridophytes

In order to initiate studies on ferns and fern allies (pteridophytes) at IHBT, preliminary surveys were conducted in Palampur, Kangra, Dharamshala, Kandi, Bundla, Banuri, Bir and Billing areas of Kangra district, and Ghatasni, Jhitingri and Barot areas of Mandi district during July to October 2010. Around 300 specimens belonging to 100 species, 35 genera and 18 families were collected. The genera, *Adiantum, Chielanthes, Conoigramma, Polypodium, Polystichum, Pteris* and *Thelypteris* dominated the surveyed areas. The collected specimens were processed, identified and deposited in the herbarium of the institute.

Three pteridophytes viz., *Microlepia setosa* (Sm.) Alston (**Fig. 5a**), *Dryopteris zayuensis* Ching and S.K. Wu (**Fig. 5b**) and *Pteris biaurita* L. subsp. fornicata Fraser-Jenk (**Fig. 5c**). hitherto unknown in the flora of H.P. were discovered. Herbarium specimens of these species were deposited in the IHBT herbarium as PLP-11001, 11002 and 11003, respectively, and also introduced in the Fernery.



Ecological attributes of habitats of pteridophytes

Survey to interior areas of Dhauladhar and population quantification revealed high species richness mainly in wetlands and dense forest canopy along water bodies. Wide range of ecological attributes like soil, topography and climate endowed the landscape with rich fern diversity including several epiphytic ferns viz., *Athyrium, Polypodium, Phymatopteris* and *Lepisorus*. At majority of the places, ferns were found associated with *Ageratum, Eupatorium, Urtica* and *Lantana*.



Characterization of fern spores

Characterization of spores with respect to morphology, surface ornamentation and types play a key role in fern taxonomy. SEM studies were, therefore, initiated and spores of *Pteris vittata*, *P. cretica* and *Phymatopteris* species were characterized.



Fig. 5 Pteridophytes a) Microlepia setosa, b) Dryopteris zayuensis and c) Pteris biaurita L. subsp. fornicata

Establishment of fernery

A fern house (500m²) was established (**Fig. 6**) at the botanical garden of the institute for the conservation of pteridophytes. Around 100 species including some rare and economically important taxa collected from different locations of H.P. were introduced in the fernery. Species of Adiantum, Asplenium, Athyrium, Chielanthes, Coniogramma, Cyathea, Cyrtomium, Diplazium, Equisetum, Microsorum, Onychium, Osmunda, Polystichum, Pteris and Thelypteris were introduced.



Fig. 6 Fernery at IHBT

Heavy metal tolerance

In continuation to earlier studies, ferns growing on fly ash were analyzed for heavy metal accumulation and subsequent metabolic adaptation to metal stress. Five fern species viz., Adiantum capillus-veneris, Ampelopteris prolifera, Diplazium esculentum, Pteris vittata and Thelypteris dentata were collected from the vicinity of fly ash. P. vittata, a hyper-accumulator of arsenic was the most tolerant plant among the three tested species. P. cretica was more suitable than Diplazium maximum and Polystichum squarrosum in bioaccumulation and tolerance to Cr.

In a separate activity on phytoremediation, three fern species viz., *Pteris cretica*, *Polystichum squarrosum* and *Diplazium esculentum* were found to be tolerant to Cr in a hydroponic experiment.

Botanical garden

A botanical garden spreading over 3 acres was established for recreation and generation of awareness among people on the importance of plants in human life and environment. A number

of trees, climbers, shrubs and herbs of medicinal and ornamental value were planted. The garden has 110 tree species, 40 shrubs, lianas and climbers each, and 10 palms besides a collection of 100 pteridophytic species and 40 species of bamboos. The important genera planted in the garden include *Oroxylum*, *Cassia*, *Michelia*, *Tabebuia*, *Mangifera*, *Platanus*, *Nyctanthes*, *Duboisia*, *Eucalyptus*, *Pinus*, *Bauhinia*, *Crpytolepis*, *Bignonia*, *Salix*, *Ginkgo*, *Crataegus*, *Juniperus*, *Cryptomeria* and *Sophora*. While a fernery was established, work on establishment of bambusetum is in progress.

himFlorIS

himFlorIS is an information system developed on the basis of floristic survey of H.P. during 2003-2009. Presently, it provides information on 1141 plant species distributed across 49 landscape elements (LSEs). LSEs, physiographic factors, abundance of the species at a particular location, geographical locations of a plant on the map, and taxonomic classification of the species along with its photographs and ethno-botanical uses are also included in the system.

REVEGETATION OF DUMPING SITES OF NATIONAL HYDROELECTRIC POWER CORPORATION, NHPC (Funded by NHPC, Faridabad, Haryana, India)

An MoU was signed on June 16, 2010 between IHBT and NHPC, Nagwain, district Mandi, H.P. (Head Quarter at Faridabad, Haryana) for plantation/revegetation of dumping sites of Parbati Hydro Electric Project Stage-II through integrated biotechnological approaches. Ten closed muck-dumping sites located in Sainj, Garsa, and Manikaran valleys of Kullu covering 8.78ha area were taken for revegetation. Plantation was completed at 5 dumping sites, DS-1 in Manikaran valley (Barshaini), and DS-12, DS-13, DS-14 and DS-16 in Sainj valley. Saplings of *Alnus*, *Picea*, *Aesculus*, *Ailanthus*, *Pinus*, *Cedrus*, *Populus*, *Robinia*, *Salix*, *Punica*, *Quercus* and bamboo were planted in gunny bags filled with soil, organic manure, peat moss and biofertilizer (plant growth promoting rhizobacteria) and placed in pits dug at the sites (**Fig. 7**). Pelleted seeds of *Rumex*, *Plantago* and *Tagetes minuta* were also spread on the surface of the dumping sites for providing a canopy of shrubs and herbs..



Fig. 7 Revegetation a) closed dumping site, b) muck-dumping site, c) diging of pits, and d) planting of saplings

GENOMICS AND PROTEOMICS

Pathway engineering and system biology approach towards homologous and heterologous expression of high-value phytoceuticals (artemisinin, picrosides, morphine, withanolides and podophyllotoxin)

In a new study, transcriptome sequencing of may apple (*Sinopodophyllum hexandrum*) was carried out using genome analyzer and bioinformatics. A total of 87786 *de novo* transcripts were assembled. Of these, 56422 transcripts had significance in known biological processes. Similarly, in transcriptome analysis of picrorhiza, a total of 74336 transcripts were assembled.

Assembling performance was also analyzed in response to k-mer size, wherein k-mer size of 23mer was the best choice, as it had a balance between over- and under-represented transcript numbers, coverage, maximum length obtained and average transcript length.

Molecular basis of winter dormancy

In studies on understanding molecular mechanism of winter dormancy (WD) of tea, down-regulation of genes related to cell cycle, cell division and DNA processing was observed. However, stress-responsive genes, and genes encoding chaperons were up-regulated.

In another study, the gene expressions were modulated in similar ways by high temperature (HT; 25°C) during WD and PAG (period of active growth) (**Fig. 8**).

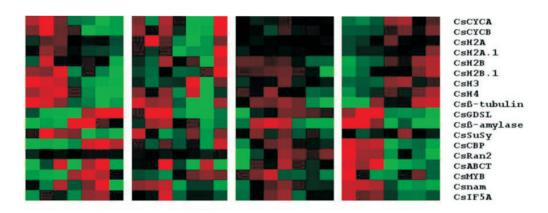


Fig. 8 Expression of 27 genes in 'two leaves and a bud' harvested at different periods of growth. Green and red color indicates down and up-regulated genes, respectively

Silencing of caffeine synthase

Agrobacterium tumefaciens carrying RNAi construct (pFGC1008-CS) of caffeine synthase (CS) cDNA was used to produce transgenic tea from roots of one month-old seedlings. The results showed suppressed expression of CS gene and a marked reduction in caffeine and theobromine contents in young shoots (**Figs. 9** & **10**). The transformation system can be used for functional analysis of genes in woody and perennial plants.

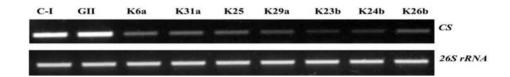


Fig. 9 Semi-quantitative PCR for caffeine synthase expression analyses

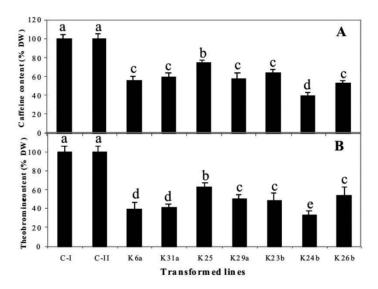


Fig. 10 (a) Caffeine and (b) theobromine contents in transformed (K) and control (C-I and C-II) lines

Development of cold inducible synthetic promoter for specific expression of transgenes in plants during cold stress (Funded by Department of Biotechnology, Govt. of India)

In continuation to previous studies on developing constructs for cold tolerance, 11 constructs viz., GFP, CaMV 35S::CBF3CDS::GFP, Spacer::AtRD29A::GFP, Spacer::3xDRE::AtRD29A::GFP, Spacer::AtRD29A::CBF3CDS::GFP

Spacer::3xDRE::AtRD29A::CBF3CDS::GFP, Spacer::CaMV35S::CBF3CDS::GFP, Spacer::AtCBF3::GFP, Spacer::AtCBF3::GFP, Spacer::AtCBF3::CBF3CDS::GFP, Spacer::3XDRE::AtCBF3::CBF3CDS::GFP, Spacer::3XDRE::AtCBF3::CBF3CDS::GFP were prepared for raising transgenics. Analyses of transgenic plants showed the effectiveness of enhanced DRE elements in gene expression.

Bioprospecting Himalayan bioresource through transgenic and nutraceutical technologies (Funded by Department of Biotechnology, Govt. of India)

In large scale expression analyses, several stress related genes in *Rheum australe* and *Caragana jubata* were identified. Genes encoding *WRKY* transcription factor and succinyl CoA ligase were used for functional evaluation. Transgenic arabidopsis plants over-expressing these genes under the control of CaMV35S promoter were generated. A higher survival rate of transgenic plants (~40%) after re-watering was observed in comparison to wild type (~ 25%). Hence, the genes have the potential for utilization in agriculturally important crops for abiotic stress tolerance.

Improving carbon and nitrogen sequestration through transgenic approach strategy to lower greenhouse gases (Funded by Department of Science and Technology, Govt. of India)

Gene construct for phosphoenol pyruvate carboxylase (PEPCase) was developed in addition to ribulose 1,5-bisphosphate (RuBP) carboxylase-oxygenase (Rubisco) and used for raising transgenic arabidopsis. T3 generation plants over-expressing all the genes exhibited significantly enhanced level of carbon and nitrogen.

Protein dynamics during seed germination under copper stress in arabidopsis over-expressing potentilla superoxide dismutase

2D electrophoresis of germinating arabidopsis wild type (WT) and transgenic seeds harboring *Potentilla atrosanguinea* Cu-Zn SOD revealed 39 differentially expressed protein spots under Cu stress (**Fig. 11**). MALDI-ToF and subsequent peptide mass fingerprinting analysis of these spots revealed that the down-regulated proteins in transgenics were related to oxidative stress, detoxification, germination, intermediary metabolism and regulatory proteins. Changes in key proteins, vis-a`-vis alleviation of oxidative stress resulted in higher germination rate and percentage.

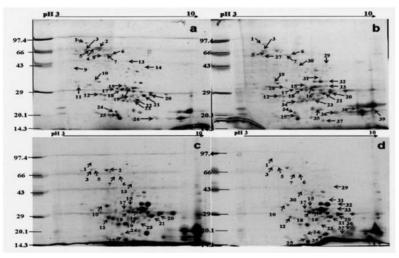


Fig. 11 2D profiles of germinating seeds of arabidopsis (a, c) WT and (b, d) transgenic line in response to 1 mM CuSO,. Arrows indicate regulated proteins

Developing formulation for improvement of food quality by lowering the level of reactive oxygen species (Funded by Department of Biotechnology, Govt. of India)

Free radical scavengers viz., superoxide dismutase (SOD), catalase (CAT) and ascorbate peroxidase (APX) were developed into formulations to increase the shelf-life of food products. Application of the SOD based formulation reduced the spoilage/scalding of ripe tomato fruits. The formulation was found to be effective in maintaining the lycopene content in tomato, and beta-carotene and chlorophyll content in spinach under low as well as high humidity storage conditions. In case of tomato, application of SOD along with CAT was found to be more effective in maintaining the nutritional quality.

BIOINFORMATICS

Computational biology and bioinformatics

In a new activity, a centre was established to develop bioinformatic tools for miRNAs and non-coding elements, epigenomics, regulomics, systems biology and Next Generation Sequencing.

Regulatory system analysis with respect to miRNA and development of related tools and servers (Funded by Department of Biotechnology, Govt. of India)

A machine learning tool was developed to predict miRNA targets in animal and plant transcriptomes. The algorithm attained very high accuracy and performance benchmarking. A novel algorithm capable of distinguishing plant miRNAs from animal miRNAs with very high accuracy even at precursor level and origin was also developed.

Graph-theoretical analysis of protein structures for identifying topological features specifying stability and function

In a new activity on structural bioinformatics, graph-theoretical models of protein structures (Protein Contact Networks, PCN) were constructed. PCN models were used for probing the topological loci of thermostable proteins. Features derived from proteins of functionally disparate classes such as allosteric and membrane proteins were used to probe structural differences and their implications in information transfer mechanisms within protein structures. A PCN model is illustrated (**Fig. 12**).

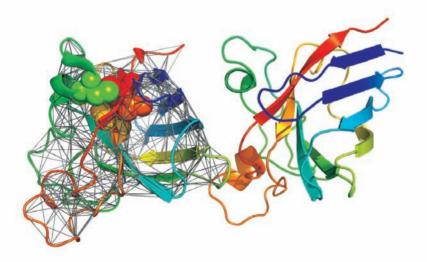


Fig. 12 Contact network of a dimeric protein depicting critical residues identified through a computational procedure

Metabolic engineering of vinca alkaloid pathway

A cDNA library was constructed from young leaves of *Catharanthus roseus* and sequenced. Analyses of sequence data revealed various genes of the secologanin and vindoline pathways (**Table 2**).

Table 2 Various genes of the secologanin (S) and vindoline (V) pathways

Gene family	Genes identified		
Cyclase	(S)		
Glycosyltransferases	(S)		
Cytochrome p450/Monooxygenase	10-hydroxygeraniol oxidoreductase (S)		
Hydroxylase	tabersonine 16-hydroxylase (V), geraniol 10-hydroxylase (S), desacetoxyvindoline 4-hydroxylase (V)		
Hydratase	(V) (18 sequences)		
N-methyltransferase	2,3-dihydro-3-hydroxytaberosonine-N-methyltransferase (V)		
Methyltransferase	loganic acid methyltransferase (S), 16-hydroxytabersonine-O-methyltransferase (V)		
Synthase	secologanin synthase (S)		
Others	tryptophan decarboxylase, strictosidine synthase, strictosidine beta-glucosidase		
Total number of transcripts in the library: 35,341; E-value cut off=1e ⁻⁰⁵			

In another study, the possibility of conversion of 16-methoxytabersonine into 16-methoxy-2, 3-dihydro-3-hydroxytabersonine was analysed using 18 hydratases obtained from the cDNA library (**Table 3**).

Table 3 Transcriptome analyses of identified hydratases

Hydratase scaffold	BlastX results
scaffold1524; scaffold6664; scaffold14267; C174768; C182064; C220804	Aconitase protein (3-isopropylmalate dehydratase)
scaffold4881; scaffold7018; scaffold12057; C158946; C168920; C192928; C186618; C196402; C197736	Enoyl-CoA hydratase (Crotonase)
scaffold14527	Cyanate hydratase
C218090	Naphthoate synthase
C177082	Carbamoylputrescine amidase (Nitrilase)

Putative microRNAs and their targets from horsegram

In a new activity, an EST based approach was used to identify novel miRNAs in horsegram. A total of 989 ESTs were subjected to CAP3 assembly to remove the redundancy. This resulted in an output of 72 contigs and 606 singletons as non-redundant datasets. The miRNAs were then predicted by using miRNA-finder. A total of eight potential miRNAs were predicted and named as hor-miR1 to hor-miR8. The target mRNAs for these miRNAs belong to zinc finger, chromosome condensation, protein kinase, abscisic acid-responsive, calcineurin-like phosphoesterase, disease resistance and transcriptional factor family proteins. These targets appeared to be involved in plant growth and development, and environmental stress responses.

NANOBIOLOGY

Syzygium cumini and Bauhinia variegata were explored for the synthesis of various types of Ag and Au nanoparticles. A correlation between the size and shape of synthesized metallic nanoparticles and the concentration of plant extract, molarities of parent metallic compound, time of incubation and temperature was established (**Fig. 13**).

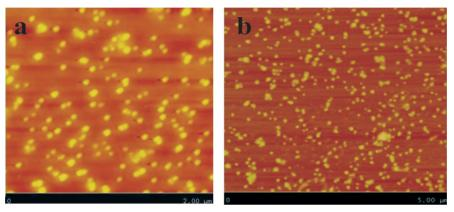


Fig. 13 NPs synthesized from leaf extract of a) S. cumini and b) B. variegata

The solubility, stability and bioavailability of quercitrin and quercetin were improved by nanoencapsulation on biodegradable PLA (poly lactic acid) nanoparticles with efficiency of 96.7 and 19.4% actual drug loading. The mean diameter of PLA and quercetin loaded PLA nanoparticles was ~170±25 and ~130±30nm, respectively. The activity of quercetin was retained after nanoencapsulation as evident from DPPH assay. The biphasic release profile includes initial burst effect followed by sustained slow release. High encapsulation efficiency, small size and slow release make quercetin loaded PLA nanoparticles a suitable candidate for development of nanomedicines. Similarly, quercitrin was encapsulated on PLA nanoparticles with 40% efficiency. The mean diameter of quercitrin loaded PLA nanoparticles was 250±68nm. The *in vitro* kinetics of quercitrin revealed initial burst followed by sustained release (**Fig. 14**).

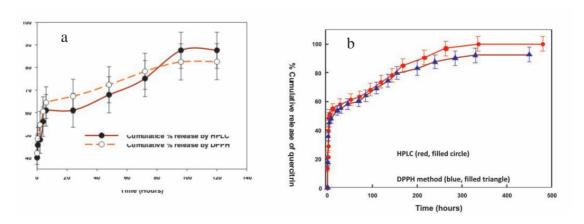


Fig. 14 Release profiles of a) quercetin and b) quercitrin loaded PLA nanoparticles

Further, steviol glycosides were nanoencapsulated on core-shell PEG-PLA nanoparticles of size 150-170nm as characterized by SEM, AFM and TEM (**Fig. 15**). The formulation has the potential for intravenous/oral injection in experimental *in vivo* system. The encapsulation efficiency was 41%. The *in vitro* profile showed an initial burst followed by slow control release.




Fig. 15 Biodegradable nanoparticles from steviol glycosides a) TEM and b) AFM image

NATURAL PRODUCTS CHEMISTRY

NATURAL COLOURS AND DYES

ARNEBIA (Arnebia euchroma)

Shikonin derivatives, the active ingredients of several pharmaceuticals and are used as dye for fabrics, food products and hairs. The roots yield 1.58–1.94% shikonin derivatives.

In a study to identify the regulatory genes involved in biosynthesis of GPP (geranyl pyrophosphate), PHB (*p*-hydroxy benzoate) and GHB (geranyl hydroxyl benzoate), cell suspension cultures for low and high shikonin production systems were developed. Studies with the inhibitors of *MVA* (mevalonic) and *MEP* (methylerythritol phosphate) pathways suggested MVA to be the preferred route for GPP supply. Genetic analyses of MVA (eight genes), PP (three genes), and GHB biosynthetic pathways showed down-regulation of all the genes in response to mevinolin treatment, whereas, gene expression was not influenced by fosmidomycin (**Fig. 16**).

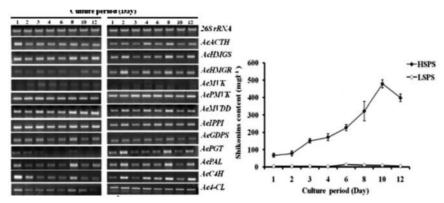


Fig. 16 Shikonin production in low (LSPS) and high (HSPS) producing systems

The effect of light, temperature, sucrose and pH on production of shikonin derivatives in cell suspension cultures was studied. Light completely inhibited their production (**Fig. 17**). Among the temperature regimes, the highest yield (586.17 mg/g FW) was recorded at 25°C. Maximum production (656.14 mg/g FW) was observed in medium having 6% sucrose. Alkaline pH (7.25–9.50) favoured their production.




Fig. 17 Cell suspension cultures of A. euchroma under a) light and b) dark after 8 days of cultivation

BLACK CARROT (Daucus carota ssp. sativus)

Four anthocyanins (1-4) were isolated and characterized (**Fig. 18**). Their amounts were determined as 2>4>3>1 in fresh plant materials by HPLC. In addition, *in vitro* DPPH radical-scavenging activity of the extract and isolated compounds were determined.

Fig. 18 Chemical structures of anthocyanins

RHODODENDRON (Rhododendron spp.)

A rapid and sensitive RP-HPTLC method was developed for the simultaneous determination of four bioactive phenolics *viz.*, epicatechin, syringic acid, quercetin-3-O-galactoside and quercitrin in the leaves of *R. arboreum*, *R. campanulatum* and *R. anthopogon* (**Fig. 19**).

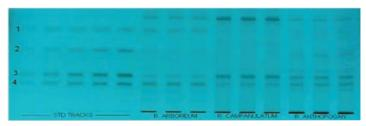


Fig. 19 RP-HPTLC analysis of rhododendron phenolics

Rhododendron anthopogon

Volatile constituents of the hydrodistilled (HD) and supercritical— CO_2 extracted (SC- CO_2) oil were compared with headspace analysis (HS). A total of 27, 31 and 17 constituents were identified in SC- CO_2 , HD and HS, respectively. The key compounds identified were p-menthadiene-2,9,diol (7.28%), β -caryophyllene (5.96%) and α -humulene (4.06%) in SC- CO_2 whereas, β -caryophyllene (11.62%), limonene (11.26%), α -humulene (7.22%) and E-nerolidol (5.83%) dominated the HD oil. In HS analysis, γ -terpinene (40.73%), limonene (24.14%), β -ocimene (7.15%), α -terpinene (4.92%) and β -phellandrene (3.44%) were the major constituents.

WALNUT (Juglans regia)

Methanolic extract and its *n*-hexane, chloroform, ethyl acetate and *n*-butanol fractions from bark were investigated for total phenolic content and *in vitro* antioxidant activities. Highest activity was observed in ethyl acetate fraction which was comparable to synthetic antioxidant butylated hydroxy toluene (**Table 4**). In an another study, a simple, reliable and validated RP-HPTLC method was developed for the simultaneous quantification of gallic acid, caffeic acid, quercetin, rutin, myricetin and juglone in the extract/fractions (**Fig. 20**). These were also evaluated for the color properties in terms of brightness (L), hue (h) and chroma (C) (**Table 5**). The results indicated that the phenolic rich fractions, especially ethyl acetate, might find use as a natural antioxidant and/or colorant.

Table 4 Antioxidant activity of walnut bark extract/fractions

Sample	DPPH activity (% inhibition)	ABTS activity (mmol trolox/mg)	FRAP activity (mM AA/g)
Gallic acid	94.67 ± 1.13 a,b	15.69 ± 1.05 a	$8.5 \pm 0.1 \text{ a}$
Quercetin	78.82 ± 0.57 e	$7.23 \pm 0.25 \text{ b}$	$4.5 \pm 0.2 \text{ b,c}$
ВНТ	95.28 ±1.08 a	$5.47 \pm 0.15 c$	$4.7 \pm 0.3 \text{ b}$
Juglone	$64.12 \pm 0.83 \text{ g}$	$2.86 \pm 0.14 d$	$0.45 \pm 0.03 \text{ g}$
MeOH	77.62 ± 1.58 f	$1.35 \pm 0.03 \text{ f}$	$3.8 \pm 0.2 \text{ d}$
Hex	5.41 ± 1.03 i	$0.09 \pm 0.01 \text{ h}$	$0.40 \pm 0.2 \text{ g}$
CHL	23.5 ± 1.05 h	0.25 ± 0.04 g,h	$0.65 \pm 0.05 \text{ g}$
Ethyl acetate	$90.4 \pm 0.28 \ c$	$1.95 \pm 0.2 \text{ e}$	$4.30 \pm 0.2 c$
BU	83.03 ± 1.0 d	$0.78 \pm 0.04 \mathrm{f,g}$	1.75 ± 0.3 e
INS	42.6 ± 1.5 h	$0.61 \pm 0.02 \text{ g,h}$	$1.25 \pm 0.2 \text{ f}$

 $^{^{}a}$ Values are mean \pm standard deviation of three different assays. BHT- butylated hydroxy toluene, MeOH- methanol extract, Hexhexane fraction, CHL- chloroform fraction, BU- n-butanol fraction, INS- insoluble part

Table 5 Color characteristics of walnut extract/fractions

Samples	L	a	b	С	\mathbf{h}^0
MeOH	86.24	4.27	35.50	35.76	83.09
Hex	95.76	-0.83	10.5	10.55	94.48
CHL	91.85	-0.50	10.09	10.10	92.87
EA	93.63	-0.81	23.33	23.35	92.01
BU	92.22	0.99	21.27	21.73	87.33
INS	77.03	9.27	51.52	52.35	79.76

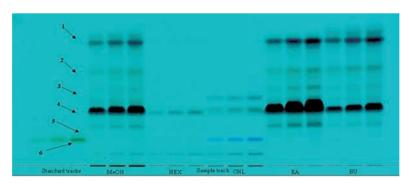


Fig. 20 RP-HPTLC analyses of phenolic compounds in walnut bark extract/fractions. 1: gallic acid, 2: caffeic acid, 3: rutin, 4: myricetin, 5: quercetin, 6: juglone

Synthetic chemistry

Amine and thiazole substituted gamma-butyrolactones from naturally occurring limonene

Substituted γ -butyrolactones are important structural motifs in several natural products and pharmaceuticals. A novel γ -butyrolactone amine and thiazole derivatives were synthesized from naturally occurring limonene. The regioselective bromination followed by nucleophillic substitution with different amines and thiourea gave desired products in moderate yield.

Synthesis of amine and thiazole derivatives

Synthesis of aldol derivatives of gamma-butyrolactones

An aldol condensation was carried out under milder basic conditions for the synthesis of α , β -unsaturated ketone derivatives of γ -butyrolactone using different substituted benzaldehyde derivatives.

Aldol condensation of γ-butyrolactones

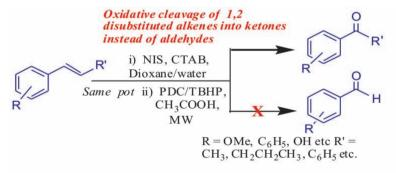
Value addition of himachalenes

Benzocycloheptene compounds containing amine and imine moieties act as ORL-1 receptors or human β_3 adrenergic receptor agonists with good oral bioavailability and anti-arrhythmic, anti-inflammatory and anti-cancer activities. Novel skeletons of epoxide, imine and amino vinyl halides of benzocycloheptene were synthesized from himachalenes (α , β and γ).

Value addition of himachalenes

Oxidative cleavage of 1,2-arylalkenes to aryl ketones

A method was developed for a one-pot and selective oxidative cleavage of aryl- and 1,2 diarylalkenes leading to one-carbon shorter aryl ketones. This provided a complementary approach to classical ozonolysis. The methodology was applicable to diverse aromatic and polyaromatic arylalkenes bearing electron-donating or withdrawing groups on the aromatic ring. The protocol also provided an useful one-pot oxidative cleavage—condensation sequence which could have potential applications in natural product total synthesis.



Oxidative cleavage of 1,2-disubstituted arylalkenes

Metal-free chemoselective oxidation of benzylic alcohols

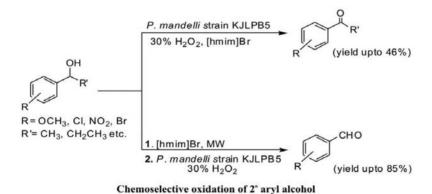
Oxidation of alcohols in ionic liquid was revisited, wherein, ionic liquids under the influence of microwave irradiation facilitated activation of H_2O_2 without any metal catalyst. The method utilized a neutral ionic liquid [hmim]Br both as catalyst and solvent for efficient and chemoselective oxidation of benzyl alcohol derivatives on aromatic (β, γ) alcohols, cyclic and aliphatic analogues.

An unexpected oxidation of 9-anthracenyl propanol, a polyaromatic benzyl alcohol resulted in the formation of 9,10-anthraquinone by the loss of propyl side chain.

H₂O₂-assisted chemoselective oxidation of various benzyl alcohols

Chemoselective 2° aryl alcohol oxidation using *Pseudomonas mandelii* KJLPB5 and [hmim]Br in H₂O₂

Pseudomonas mandelli KJLPB5, a bacterial strain was reported for the oxidation of aryl alcohols in ionic liquid [hmim]Br (1-hexyl-3-methyl imidazolium bromide) with H₂O₂. With a slight alteration of reaction conditions, the developed protocol led to (i) chemoselective oxidation of 2° aryl alcohols over 1° and aliphatic counterparts or (ii) direct one pot-two step sequential conversion of 2° aryl alcohols into corresponding one or two carbons shorter aryl aldehydes through oxidative cleavage pathway. This provided a new facet to metal-free oxidations.

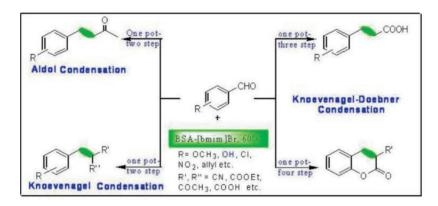


CONTRACTOR ACCOUNT OF A CONTRACTOR AND A CONTRACTOR AND ACCOUNT OF A CONTRACTOR AND A CONTR

Bovine serum albumin promoted synthesis of enones, cinnamic acids and coumarins

In exploiting the catalytic promiscuity of crude porcine pancreas lipase (PPL) in ionic liquid for C=C bond formation, bovine serum albumin (BSA) was found competing for the reactions. These transformations are possible by unspecific protein catalysis rather than catalytic promiscuity of "PPL"- a first insight into the role of protein impurities in crude enzyme. A novel and highly efficient environment friendly approach involving synergistic catalysis by BSA-[bmim]Br was

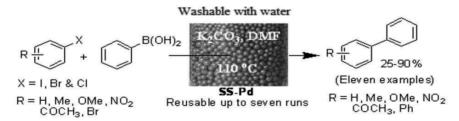
developed for the synthesis of (E)- α , β -unsaturated compounds including one-pot cascade synthesis of cinnamic acids and coumarins via aldol, Knoevenagel and Knoevenagel-Doebner condensation.



Synthesis of enones, cinnamic acids and coumarins

Development of solid supported bimetallic nano catalysts and their applications in coupling reactions (Funded by Department of Science and Technology, Nano Mission, Govt. of India)

Solid-supported nano- and microparticles of Pd(0) (SS-Pd) were prepared and used as heterogeneous catalysts for Suzuki-Miyaura cross coupling reactions of aryl halides (chloro, bromo and iodo) and phenyl boronic acid under mild and ligand-free conditions. Scanning electron microscope (SEM) and UV-Vis studies showed the distribution of nano- and microparticles of Pd over solid surface and their oxidation states (**Fig. 21a and b**). In addition, the catalyst was stable under moist conditions and could be reused up to 7 runs without significant loss of activity.



SuzukiMiyaura cross coupling reaction

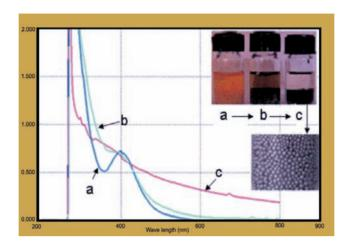


Fig. 21a UV-Vis absorption spectrophotometric study of in situ conversion of Pd(II) salts to Pd(0)




Fig. 21b Scanning electron micrograph of SS-Pd nano- and microparticles

Chemo- and regioselective reduction of aromatic nitro compounds

Copper/cobalt phthalocyanines and iron phthalocyanine with iron sulphate were established as catalysts for very efficient chemo- and regio-selective reduction of aromatic nitro compounds to generate corresponding amines. The selective reduction of nitro compounds was observed in presence of large range of functional groups such as aldehyde, keto, acid, amide, ester, halogen, lactone, nitrile and heterocyclic functional groups. Furthermore, the present method was found to be highly regioselective towards the reduction of dinitro aromatic compounds in shorter time with higher yields. In most of the cases, the conversion and selectivity was >99% as monitored by GC-MS. The reduction mechanism was elucidated by UV-Vis and electrospray ionization quadrupole time-of-flight tandem mass spectrometry.

Green and efficient method for Mannich reactions

A rapid and efficient silica-supported boric acid/ionic liquid ([bmim][PF₆]), catalyzed, one-pot three-component Mannich reaction was carried out to synthesize β -amino carbonyl compounds at room temperature. The reaction afforded desired products in excellent yields with moderate to good diastereoselectivity. The preparation of H_3BO_3 -SiO₂ catalyst and its use with [bmim][PF₆] to synthesize Mannich products is the first report. The catalyst can be reused at least 7 times.

Silica-supported boric acid catalyzed Mannich reaction

MEDICINAL AND AROMATIC PLANT CHEMISTRY

PICRORHIZA (Picrorhiza kurrooa)

P. kurrooa is an important alpine medicinal herb endemic to Himalayas and is used in traditional and modern medicines for liver disorders. Three molecules, picroside-I, II and cucurbitacin-C were isolated and characterized (**Fig. 22**).

Fig. 22 Chemical structures of compounds isolated from P. kurrooa

Owing to extensive uprooting of underground parts for extraction of picrosides, the plant is now endangered. However, the work at IHBT has shown the presence of picrosides in leaf tissues too (**Fig. 23**). The plants have higher leaf biomass as compared to underground parts and can serve as a potential source of picrosides. This will prevent the uprooting of underground parts thereby allowing plant regeneration in subsequent growing season.

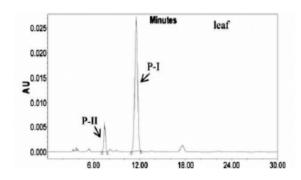


Fig. 23 HPLC profile of picroside –I (P-I) and picroside – II (P-II) in leaf tissues of *P. kurrooa*

In a study to understand the molecular basis of picroside biosynthesis, the promoters of regulatory genes p*khmgr* and p*kdxs* were analysed. These had TGAC *cis-acting* elements at multiple locations, the proposed binding sites of WRKY transcription factors. Electrophoretic mobility shift assays showed the functionality of TGAC elements. Two *WRKY* genes were cloned to full-length. Of these, the expression of *WRKY2* (**Fig. 24**) showed a positive correlation with picrosides content, suggesting it to be an important regulator of picroside biosynthesis.




Fig. 24 Expression of WRKY2 during low (L) and high (H) picrosides synthesizing conditions

Regeneration protocol of *P. kurrooa* was standardized using leaf segments and aseptic shoot cultures were raised. Transcription factor WRKY from *P. kurrooa* in pCAMBIA1302 and *gus* gene in *Agrobacterium* strain GV3101 was used for transformation of leaves. Shoot buds emerged from the transformed leaf segments after 24–28 days. These shoot buds grew further to form small shoots on selection medium containing kanamycin (**Fig. 25**).

The transcriptome of picrorhiza was assembled at two different temperatures and several isoforms were detected using next generation sequencing. In digital gene expression analyses and whole transcriptome annotations, upregulation of several secondary metabolic pathway genes at lower temperature were identified.



Fig. 25 Multiple shoots and shoot primordia developing from leaf explant

HAWTHORN (Crataegus oxyacantha)

The plant is a valuable remedy for cardiovascular system. Its leaves and fruits are rich sources of polyphenolic compounds which are responsible for hypolipidemic, antioxidant, anti-inflammatory, hypotensive and anti-ischemic activities. In characterization of the active principles, 10 molecules of flavonoids, triterpenoids, steroidal and phenolic skeletons were isolated from *n*-butanol and ethyl acetate fractions (**Fig. 26**). A method was also developed and validated to determine main phenolic compounds *viz.*, chlorogenic acid, epicatechin, vitexin, hyperoside, quercetin and apigenin in the plant extracts.

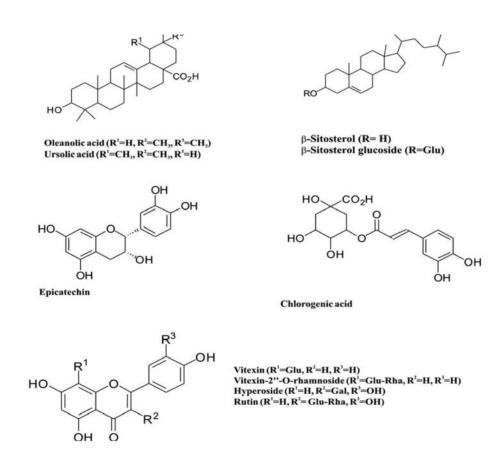


Fig. 26 Chemical structures of compounds isolated from C. oxyacantha

Two long term field experiments were initiated in July, 1999 to rationalize plant spacing and level of FYM application for its cultivation. Increase in fruit yield was observed with increased level of FYM and plant spacing upto $3x1m^2$ in 2010 (**Table 6**).

Table 6 Effect of pla	nt spacing and	FYM levels on	fruit vield	of C. oxyacantha
-----------------------	----------------	---------------	-------------	------------------

FYM (t/ha)	Fruit yield (kg/plot)	Plant spacing (m ²)	Fruit yield (kg/plot)
15.0	4.7	1 x 1	2.5
22.5	4.8	2 x 1	5.9
30.0	6.2	3 x 1	7.7
37.5	7.8	2 x 2	4.2

MAY APPLE (Podophyllum hexandrum)

The plant is a perennial herb known to contain highest contents of podophyllotoxin which is used for the semi-synthesis of the anti-neoplastic drugs, etoposide and teniposide. Different chromatographic techniques led to isolation of four flavonoids and six lignans. The flavonoids were characterized as rutin, quercetin, kaempferol and quercetin-3-O-rhamnopyranoside and lignans as podophyllotoxin, 4'-demethylpodophyllotoxin, podophyllotoxone, isopicropodophyllone, picropodophyllone and deoxypodophyllotoxin (**Fig. 27**). New HPTLC method was also developed for quantitative analysis of lignans and flavonoids in different extracts (**Fig. 28**).

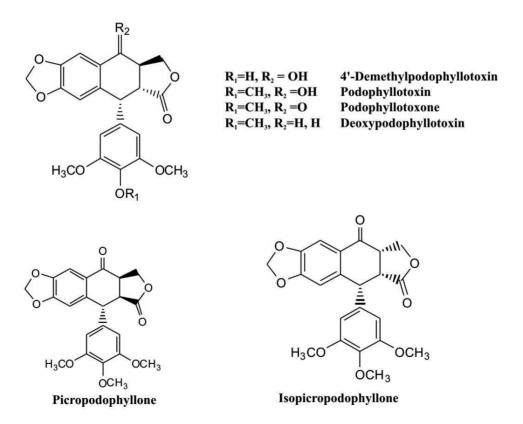


Fig. 27 Chemical structures of lignans isolated from P. hexandrum

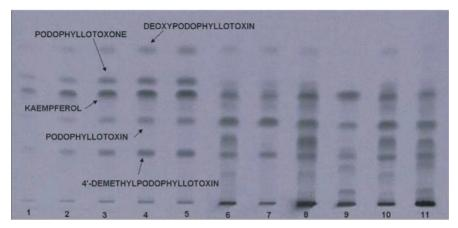


Fig. 28 HPTLC analyses of P. hexandrum samples

In a study on female gametophyte development in Berberidaceae, the ovule was found to be anatropous, crassinucellate and bitegmic with polygonum type embryo sac development. Archesporial cell developed directly into megaspore mother cell followed by meiotic divisions. In mature embryo sac, a small chamber is present above egg apparatus towards micropylar end. The synergid cells have filiform apparatus and endostomic condition which is considered as primitive.

In the genus *Podophyllum*, however, the ovule is pseudocrassinucellate with sub-hypodermal and single celled archesporium. The primordia for outer integument develops first and the contribution of outer integument (5 to 6 cell-layer thick) in the formation of micropyle is more than the inner integument (2 cell-layer thick). These distinct features of the plant indicate it to be more evolved than its counterparts.

WILD TURMERIC (Curcuma aromatica)

The essential oil of turmeric rhizomes is used in pharmaceutical applications. The plant is also reported to possess antifungal, antimicrobial, mosquito repelling and anti-inflammatory properties. Distillation of about 1246 (2-year old) and 300 kg (1-year old) fresh rhizomes produced 4280 and 980ml oil with a recovery of 0.343 and 0.327%, respectively.

In a program on evaluation of non-commercial crops for value addition, the essential oil fractions collected from rhizomes at different time intervals at lab and pilot scales were analysed using GC-MS and 13 C NMR. The last fraction (IV) showed marked reduction in camphor and increased level of high boiling compounds (**Table 7**). In another study, three molecules were isolated from the chloroform fraction of rhizomes, of which, two were characterized as β -sitosterol and curdione (**Fig. 29**). A new economic process was also developed for production of value added fragrances from the essential oil.

Oil yield

Compounds	F-1 (%)	F-II (%)	F-III (%)	F-IV (%)
Camphene	4.5	3.6	3.1	3.1
Eucalyptol	10.0	4.6	2.1	1.8
Linalool	3.3	1.9	1.1	1.0
Camphor	24.4	12.8	6.6	5.3
iso-Borneol	7.6	4.8	3.1	2.6
Curdione	3.3	7.8	8.0	7.8

0.08

Table 7 Chemical composition of C. aromatica essential oil extracted at pilot plant scale

(F-1 =1-3 hrs, F-II=4-10 hrs, F-III=11-13 hrs and F-IV=14-16 hrs of extraction)

0.13

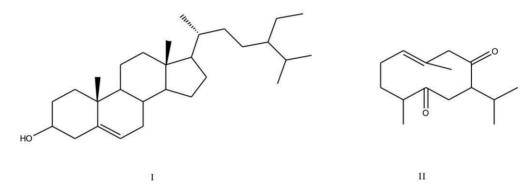
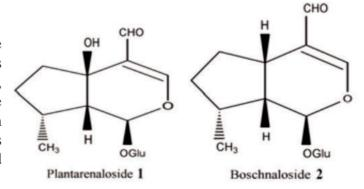


Fig. 29 Chemical structures of compounds (I-β-sitosterol and II-curdione) isolated from C. aromatica

INCARVILLEA (Incarvillea emodi)

The earlier domesticated plants were investigated for chemical constituents and two major iridoid glucosides, plantarenaloside and boschnaloside were isolated and characterized from the shoots (**Fig. 30**). These iridoids are known for neurotrophic and antibacterial activities.



0.02

0.01

Fig. 30 Chemical structures of compounds isolated from I. emodi

CLARY SAGE (Salvia sclarea)

It is one of the most important aromatic plants cultivated worldwide as a source of essential oils. The effect of irradiance stress and plant geometry on oil content was studied. Oil yield was higher in the open as compared to 25–75% shade (**Fig. 31**). Flower yield was observed to be significantly higher at 30x30 cm² spacing but the oil content was not significantly affected.

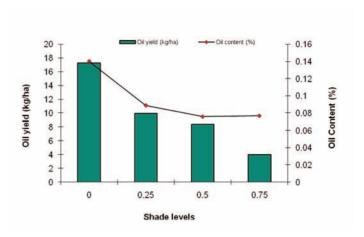


Fig. 31 Effect of shade on oil content (%) and yield of S. sclarea

In a separate study, a leaf area estimation allometric model was developed using linear measurements of leaf length (L) and maximum width (W). A linear model having LW as the independent variable (y=-3.4444+0.729LW) provided the most accurate estimation (R^2 =0.9904, RMSE=7.05) of leaf area (**Fig. 32**). Further, validation of the regression model by using the data from another experiment showed that the correlation between measured and predicted values was very high (R^2 =0.9858, RMSE=10.38).

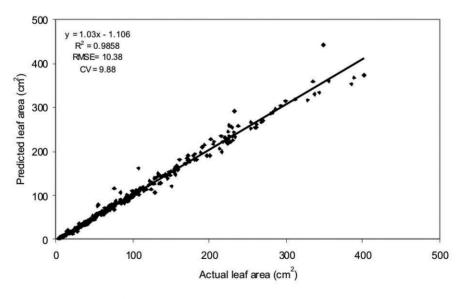


Fig. 32 Validation of the actual vs predicted values of single leaf area

CAPILLIPEDIUM (Capillipedium parviflorum)

Volatile constituents of the hydrodistilled (HD) and supercritical—CO₂ extracted (SC-CO₂) oil were compared with headspace analysis (HS). The non-terpene contents were 90.7, 84.0 and 92.5% in HD, SC-CO₂ oils and HS, respectively (**Table 8**). While monoterpenes were found in low concentration in HD oil, these were not detected in SC-CO₂ and HS. Sesquiterpene hydrocarbons ranged between 1.5 and 3.1% in SC-CO₂ oil and were higher in comparison to HD and HS techniques. 4-Nonanone, 4-nonanol, 4-undecanone and 4-undecanol dominated the volatile constituents (**Table 13**). In SC-CO₂ extraction, nine combinations of temperature and pressures were tested and three sets were selected to determine the effects on extraction yields. Maximum yields viz., 0.14, 0.18 and 0.18% were recorded at temperature (°C)/pressure (MPa) of 85/9, 35/17 and 85/25, respectively.

Table 8 HD and HS analysis of volatile constituents from C. parviflorum

Constituents	HDOil	HS analysis
Monoterpene hydrocarbons	0.2±0.1	-
Oxygenated monoterpenes	0.6 ± 0.3	0.3 ± 0.2
Sesquiterpene hydrocarbons	0.9 ± 0.5	0.3 ± 0.3
Oxygenated sesquiterpenes	2.4±0.4	0.4 ± 0.4
Non terpenes	90.7±1.5	92.5±0.9
Total	94.9±1.5	93.5±1.2

MENTHA (Mentha piperita)

Distillation of about 276kg fresh leaf produced 640ml oil with 0.23% yield. GC-MS analysis of the oil revealed menthol (33.6%), menthone (19.4%), menthyl acetate (7%), menthofuran (5.3%) and 1,8 cineole (5.5%) as major constituents.

AKARKARA (Spilanthes acmella)

It is an annual herb of tropical and subtropical parts of India. It is used as a common spice having natural analgesic effect. The plant extracts are also used to cure toothache, throat and gum infections, stomatitis,tongue paralysis and psoriasis. Four compounds were isolated from *n*-hexane extract of the flower heads and three of them were characterized as taraxasteryl acetate, spilanthol and *n*-hexadecanoic acid (**Fig. 33**).

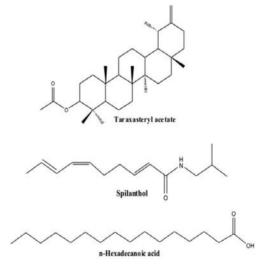


Fig. 33 Chemical structures of compounds isolated from S. acmella

ELSHOLTZIA (Elsholtzia fruiticosa)

Thirty-five constituents were identified in *Elsholtzia* oil extracted by SCE and HD methods, whereas, 14 volatile constituents were identified in head space (HS) analysis. The oil extracted by HS, HD and SCE were predominated by non-terpenes (59.8%), oxygenated monoterpenes (41.1%) and sesquiterpene hydrocarbons (21.8%). Monoterpene hydrocarbons were determined to the extent of 13.6, 19.4 and 4.3% in HS, HD and SCE extractions (**Table 9**).

Table 9 Variability of terpenes of E. fruiticosa essential oil with different extraction techniques

Terpenes	SFE (%)	HD (%)	HS (%)
Monoterpene hydrocarbons	4.3	19.4	13.6
Oxygenated-monoterpenes	37.1	41.1	22.4
Sesquiterpenes-hydrocarbons	21.8	6.6	1.1
Oxygenated- sesquiterpenes	3.0	0.8	-
Diterpenes	3.4	-	-
Non-terpenes	24.5	29.8	59.8
Total	94.2	97.7	96.9

EUCALYPTUS (Eucalyptus cinerea)

Eucalyptus oil was extracted by hydrodistillation (HD) and supercritical carbon dioxide extraction (SCE) techniques. HD yielded highest oil (free volatiles) content (3.1%) in comparison to SCE (1.1%). Both the free and bound volatiles contained 85.1 and 20.6% 1,8-cineole, respectively. Similarly, the oil produced by SCE was dominated by 1,8-cineole (70.4%) followed by oxygenated sesquiterpenes (6.4%) and sesquiterpene hydrocarbons (3.3%).

TIRMIRA (Zanthoxylum armatum)

The plant is mainly distributed in tropical and sub-tropical parts of India. It is extensively used in the Indian Systems of Medicine for preventing toothache as a carminative, stomachic and anti-anthelmintic. In exploring its active principles, 5 compounds were isolated from chloroform fraction of the leaves, of which, four were characterized as furofuran lignans and one as 2-hydroxy-4,6-dimethoxyacetophenone (**Fig. 34**).

Fig. 34 Chemical structures of compounds isolated from Z. armatum

DEODAR (Cedrus deodara)

Deodar is native to the Himalayan region. The plant is the main source of cedar wood oil having varied industrial applications. Five sesquiterpenes, α -himachalene, β -himachalene, γ -himachalene, atlantolone, (*E*)- α -atlantone were isolated and characterized from *n*-hexane and chloroform fractions (**Fig. 35**).

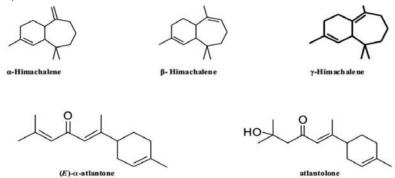


Fig. 35 Chemical structures of sesquiterpenes isolated from C. deodara

CHINESE ALBIZIA (Albizia chinensis)

It is a native of mixed deciduous forests of humid tropical and sub-tropical monsoon climates and reported to have antioxidant, antiseptic, anti-dysenteric, anti-tubercular, anti-tumor, spermicidal, molluscicidal and insecticidal properties. Thirteen marker compounds in the categories of flavonoids and phenolics were isolated and characterized (**Fig. 36**).

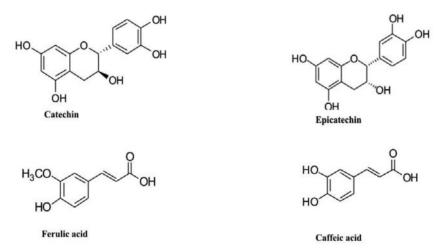


Fig. 36 Chemical structures of marker compounds isolated from A. chinensis

SCENTED ROSE (Rosa spp.)

Rosa damascena

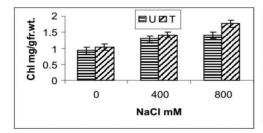
A total of 7305.50 kg fresh rose flowers were distilled at pilot scale to produce rose oil and water. About 2220 ml of rose oil was recovered from 5797.9 kg of fresh rose flowers with an average oil yield of 0.038% (v/w). About 1500 l of rose water was produced from 1500 kg rose flowers (**Table 10**).

Table 10 Chemical composition of rose oil distilled at pilot plant

Compound	Content (%)
Linalool	8.39
cis-Rose oxide	0.16
Phenyl ethyl alcohol	1.87
lpha-Terpineol	2.78
Nerol	15.08
Citronellol	16.34
Geraniol	13.16
Geranial	1.76
Eugenol	1.95
Geranyl acetate	2.01
Methyl eugenol	1.12
β -Caryophyllene	1.06
Germacrene-D	1.02
<i>n</i> -Heptadecane	1.47
1-Nonadecene	2.34
<i>n</i> -Nonadecane	9.95
<i>n</i> -Eicosane	0.77
<i>n</i> -Heneicosane	3.01

Rosa bourboniana

In an ongoing study, transgenic *R. bourboniana* plants having *osmotin* gene were analysed for salt and drought stress tolerance. An increased tolerance to NaCl and PEG was evident from higher chlorophyll content in transgenic plants as compared to untransformed controls (**Fig. 37**). The relative water content of the transgenics was also higher (**Fig. 38**).



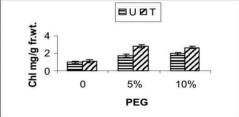
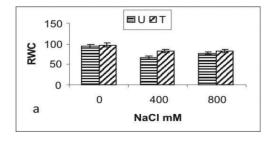


Fig. 37 Chlorophyll contents in response to a) NaCl and b) PEG



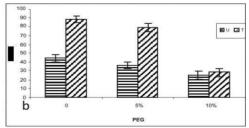


Fig. 38 Relative water content in response to a) NaCl and b) PEG

PLANTATION CROPS

TEA (Camellia sinensis)

Construction of integrated linkage framework map

In continuation to previous studies, the existing pseudo test cross progeny of SA-6 (R)xAsha (S) comprising of 212 individuals were selected for establishing the marker trait association for blister blight resistance (**Fig. 39**). A total of 572 primers were tested for identification of markers distinguishing the parental lines and respective bulks. Molecular analyses identified 1619 markers distinguishing the parental lines, whereas only 197 were able to identify the respective bulks. So far, 190 markers (AFLP, RAPD, SSR) were utilized for genotyping of 212 F₁ individuals. Complete genotyping identified 260 markers in 1:1 ratio segregation.




Fig. 39 Representative profile of F_1 individuals of pseudo-test cross progeny of selected parental groups SA-6 (R)xAsha (S) genotyped with primer combination TEGMS 65.

Selection of elite planting material

Clonal plants selected from mother bushes of Kangra Jat and biclonal seed stocks were evaluated. The leaf yield of the accession CEF-02 continued to be significantly higher than other accessions and was at par with the high yielding clone UPASI-9 (control) (**Table 11**) along with the seed-stock selection-3.

Table 11 Performance evaluation of elite planting material

Clone/Selection	Yield (kg of made tea/ha)
Kangra selection BS-070	672
Kangra selection BS-081	681
Kangra selection BS-102	885
Kangra selection CEF-02	1420
Seed-stock selection-1	895
Seed-stock selection-2	909
Seed-stock selection-3	1245
Seed-stock selection-4	50
Seed-stock selection-5	350
Seed-stock selection-6	529
Seed-stock selection-8	1120
SA-6	891

In another study, 61 accessions planted in two blocks i.e., F (25 accessions) and G (35 accessions) were evaluated for leaf yield under field conditions. Accession CEF-02 produced 15% higher yield than UPASI-9 (control) in the ensuing season. Likewise, SST-01 and CEF-01 also recorded higher yield (9-11%) than control (**Table 12**). Accession SST-09 of Assamica type produced more leaf yield than the control.

Table 12 Performance evaluation of accessions

Accession name	Number of bushes/plot	Yield (kg of made tea/ha)
Germplasm Block-F		
BGP-017	13	1572
BGP-063	30	1584
BGP-066	27	1558
BGP-072	30	1882
BGP-118	28	1531
BGP-119	30	1647

BGP-122	29	1635
BGP-123	30	1538
BGP-144	19	1870
BGP-146	19	1728
BGP-156	9	1653
CEF-02	22	2282
UPASI-9 (control)	25	1980
Germplasm Block-G		
BGP-146	22	1605
BGP-151	17	1605
CEF-01	12	1968
CEF-03	18	1604
SST-01	19	2010
SST-02	10	1736
SST-09	9	3924
UPASI-9 (control)	23	1803

Pesticide residue and heavy metal analyses

A multiresidue analysis method was developed and validated for the detection of 8 more organochlorine pesticide residues in tea, herbs and herbal products. NABL certificate was also obtained for detection of organochlorine pesticide residues.

In another activity on heavy metal analyses, the earlier validated detection method was used to investigate the metal load in herbal drugs of Himalayan region. The results revealed that the loads were well below the permissible limits specified by the Prevention of Food Adulteration Acts & Rules (PFA) in all but one sample. In analyses of leaf samples from Banuri tea garden, Mn followed by Fe, Zn and Cu were the most detected essential metals. The toxic heavy metals (Pb, Cd and Ni) were too low or undetected in tea leaves, made tea and infusions.

Farm mechanization

The performance of the skiffing machine STIHL 81 was evaluated for the second year. The benefit-cost ratio (BCR) was worked out to be 1.34, 1.53 and 1.63 for level-off skiff, light skiff and deep skiff, respectively. In another study, a pruning machine OTC 4300 weighing 7.3 kg with 250x100 mm P-tipped saw blade and a rotating action blade was evaluated. The BCR for collar pruning was worked out to be 1.96.

Molecular markers and descriptor development

In continuation to earlier studies, 113 microsatellite markers were identified from genic and enriched genomic libraries. Two hundred additional markers were identified while validating 482 markers in selective accessions and related species of *Camellia*. Analysis revealed an average 5.89 alleles and 0.411 PIC (Polymorphism Information Content) per marker. The observed and expected mean heterozygosities were 0.634 and 0.612, respectively. These markers recorded a high level of transferability (98–100 %) in the cultivated and related *Camellia* species.

Transgenics

In continuation to earlier studies, improved tolerance to PEG induced osmotic stress was observed in the transgenic plants expressing osmotin gene (**Fig. 40a**). The transgenics showed increased accumulation of osmolytes like raffinose and sorbitol and recovered from stress more rapidly as compared to control (**Fig. 40b**).

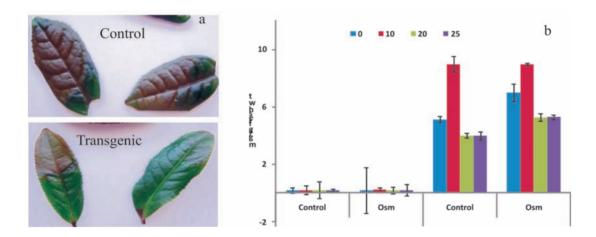


Fig. 40 Response of transgenic plants to osmotic stress a) leaf senescence, b) accumulation of osmolytes

Decaffeination of Kangra orthodox tea

Kangra orthodox tea was decaffeinated at different extraction temperatures (35, 60 and 85°C) and pressures (90 and 170 bar) using a Thar Supercritical Extraction System. Highest decaffeination was obtained at 35°C and 170 bar and least decaffeination was obtained at 35°C and 90 bar. Decaffeinated tea recorded highest loss in theaflavins, total colour and brightness of the infusion. In flavour components, decrease in aldehydes (2-hexenal), hydrocarbons (limonene oxide), pyrazines (2,5-dimethyl pyrazine) and esters (methyl salicylate and hexyl hexanoate) responsible for the typical Kangra note was observed.

Bioprospecting Himalayan bioresource through transgenic and nutraceurtical technologies (Funded by Department of Biotchnology, Govt of India)

In a separate study, purified mixtures of 5 flavanols from tea and 3 flavones from hippophae were mixed in different proportions to prepare nutraceuticals. Highest antioxidant activity was recorded when flavonoids from hippophae and tea were mixed in 40:60 ratio (**Table 13**).

Type of extraction	DPPH (%)	FRAP (µm/l)
Hippophae (H)	85.2	7788.0
Tea (T)	86.0	8631.0
(H+T) 80:20	82.6	14920.5
(H+T) 60:40	83.5	14918.0
(H+T) 50:50	83.7	15655.5
(H+T) 40:60	86.4	15865.5
(H+T) 20:80	84.2	14448.0

Extraction and purification of saponins from Kangra tea seeds

The tea is propagated vegetatively and its seeds are rarely used for replanting. In a new activity, work was initiated to isolate and purify saponins from seeds. Four saponins (S_1-S_4) were isolated and characterized **(Fig. 41)**. These saponins showed high activity against the dermatophytic fungus, *Trichophyton rubrum* that causes ringworm and athletes foot.

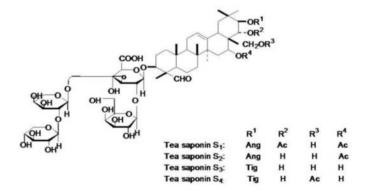


Fig. 41 Structure of saponins isolated from tea seeds

Headspace analysis of tea flowers

Tea flowers were analysed by headspace-GC/MS at different stages of development (unopened bud to full bloom; I, II and III). The important insect attractants, cis-hex-3-ene-1-ol, acetophenone and cis- furanoid linalool oxide were highest in stages I, II and III, respectively (**Table 14**).

Table 14 Headspace analysis of volatiles in tea flowers at different stages of development

Compound	RRI	RRI	Bud	Petals start to split	Full bloom
	(HP-5)	(BP-20)	(stage I)	(stage II)	(stage III)
2-Amyl furan	833	1241	nd	nd	0.97
3-Hexen-1-ol	863	1393	3.46	2.83	2.12
<i>n</i> -Hexyl formate	926	861	0.97	nd	nd
Benzaldehyde	966	1528	7.77	11.45	20.94
1-Octen-3-ol	973	1461	9.84	5.58	8.81
(Z)-Furanoid linalool oxide	1062	1449	1.81	1.18	1.12
Acetophenone	1064	1654	23.58	34.83	20.15
Linalool	1078	1559	42.53	nd	nd
(E)-Furanoid linalool oxide	1101	1477	3.75	30.42	35.14
1-Phenylethanol	1109	1822	1.1	nd	nd
Benzyl alcohol	1140	1849	1.21	nd	1.41
Methyl salicylate	1207	1775	1.57	1.18	1.9
Nerol	1225	1807	0.31	0.26	nd
Germacrene D	1490	1914	nd	0.51	0.52
Octadecane	1788	1548	0.41	nd	nd
Nonadecane	1903	1523	0.2	nd	nd
Eicosane	2000	1528	nd	0.46	nd

GINKGO (Ginkgo biloba)

It is a medicinal plant known for blockage of platelet activating factor, free radical scavenging, neuritogenic and vasoprotective properties. Fifteen bioactive molecules comprising of ginkgolides, flavonoids, biflavonoids and steroidal glucoside were isolated from *n*-butanol fractions using an improved extraction method. In DPPH and ABTS assays, the *n*-butanol and ethyl acetate fractions showed antioxidant activities (**Fig. 42**). In another study, a simple, sensitive, selective and precise RP-HPTLC method was developed and validated for the densitometric quantification of major flavonoids and biflavonoids (**Fig. 43**).

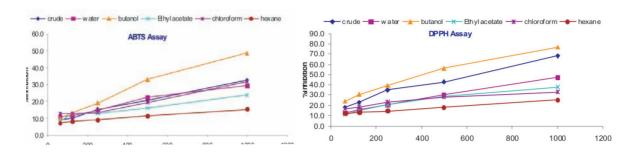


Fig. 42 Antioxidant activity of n-butanol and ethyl acetate fractions of G. biloba

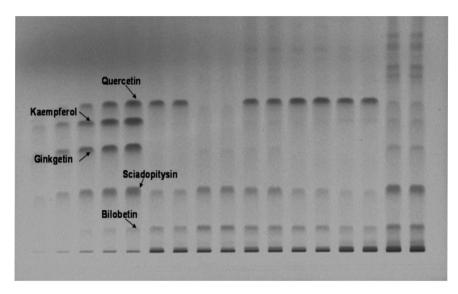


Fig. 43 RP-HPTLC analyses of flavonoids and biflavonoids of G. biloba

In agronomical studies, significant increase in leaf yield was recorded at all levels of FYM as compared to control (**Fig. 44**). Although the circumference and diameter of the plant at ground level was not affected (**Table 15**), the application of FYM 45 t/ha resulted in significantly taller plants.

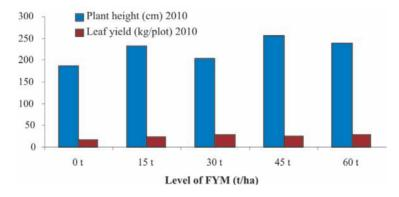


Fig. 44 Plant height and leaf yield of G. biloba plantation at different levels of FYM

Table 15 Effect of FYM application on circumference and diameter of G. biloba plant at ground level

FYM (t/ha)	Plant circumference (cm)	Plant diameter (cm)
0	14.8	7.4
15	18.8	9.4
30	16.7	8.4
45	18.4	9.2
60	18.2	9.1
LSD (P=0.05)	NS	NS

LAVENDER (Lavandula angustifolia)

The plant samples collected from district Chamba (H.P.) were steam distilled at Jassaurgargh and Pritmas villages during June, 2010 for extraction of oil. The chemical constituents were analysed by GC-MS (**Table 16**).

Table 16 Lavender oil composition

Constituent	Conte	Content (%)			
	Pritmas	Jassaurgarh			
β -Phellandrene	3.76	2.04			
Limonene + 1,8 Cineole	1.44	0.80			
<i>cis-β</i> -Ocimene	1.67	1.15			
<i>trans-</i> β -Ocimene	1.82	2.05			
Linalool	19.37	25.21			
1-Octen-3-yl acetate	1.14	0.97			
Borneol	2.41	2.26			
Terpine-4-ol	0.74	1.00			
α-Terpineol	2.37	3.31			
Linalyl acetate	36.86	36.83			
Lavandulyl acetate	1.71	2.31			
Neryl acetate	0.90	1.03			
Geranyl acetate	1.56	1.82			
β -Caryophyllene	9.61	6.28			
<i>cis-β</i> -Farnesene	2.27	1.97			
Germacrene D	1.10	0.57			
Caryophyllene oxide	1.46	0.98			

Extraction of volatile oil was carried out by different hydrodistillation techniques. Water distillation (WD) produced higher yield of oil (1.6%) than water-steam distillation (WSD) (1.1%) and steam distillation (SD) (0.9%). Comparative essential oil composition in GC and GC-MS analysis revealed higher content of monoterpene hydrocarbons (10%) and sesquiterpenes (10.3%)

in the oil produced by SD followed by WSD (6.3 and 7.7%) and WD (5.6 and 3.2%), respectively. However, higher ester content (50.4%) was observed in the oil produced by WSD followed by SD (41.3%) and WD (35.5%). Linally acetate, one of the quality determining constituents of lavender oil was higher in WSD (47.1%). The total alcohol content was higher in WD (52.3%) followed by SD (35.6%) and lowest in WSD method (31.9%). Hence, WSD technique was more effective for commercial scale lavender oil extraction.

BAMBOO

Genetic diversity and phylogenetic analyses using various molecular markers

A total of 224 accessions belonging to *Dendrocalamus hamiltonii* (111), *D. strictus* (40), *Bambusa nutans* (44), *B. bambos* (15) and *B. balcooa* (13) were assessed for genetic diversity using AFLP markers. Eight primer combinations showing high polymorphism rate in limited accessions detected 2095 polymorphic loci in total and 261.87 loci on an average. The mean PIC value was 0.186. Highest and lowest Marker Index (MI) of 63.08 and 34.87 were observed for the primer combinations E-AAC/M-CAC and E-AGG/M-CTA, respectively. Cluster and principal component analyses revealed the relationships within and between the species (**Fig. 45**).

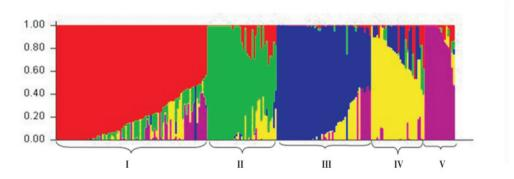


Fig. 45 Genetic clusters of bamboo inferred by STRUCTURE. Cluster I and V: D. hamiltonii, Cluster II: D. strictus; Cluster III: B. nutans, B. bambos and B. balcooa; Cluster IV: intermixed

EDIBLE AND SPICE CROPS

APPLE (Malus domestica)

Value added product development using apple pomace

Apple pomace, a solid residue obtained after juice extraction is an industrial waste that causes high degree of environmental pollution. Therefore, studies were intiated to utilize this waste for value added product development. The antioxidant activity of aextracts obtained from apple pomace was analyzed. Highest activity was obtained with acetone (36.5%) as a solvent as compared to ethanol or methanol (36.3 & 32.1%, respectively).

Apple chlorotic leaf spot virus (ACLSV)

A 6 kb region of the ACLSV genome (7.5 kb) containing the movement and coat proteins, and partial replicase gene was cloned and sequenced (**Fig. 46**).

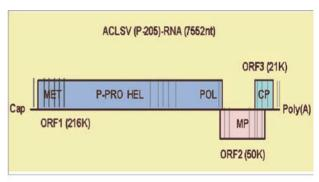


Fig. 46 The ACLSV genome

Twenty-seven isolates from different geographic locations were analyzed to understand the homology/divergence. In case of coat protein, all the isolates shared 91–100% and 70–98% sequence identity at amino acid and nucleotide level, respectively. Based on available classification, these were separated into P-205 and B-6 groups. The highest degree of variability was observed in middle of the protein with 9 amino acid substitutions (72nd–98th) in contrast to the N-terminal and C-terminals.

Molecular plant microbe interactions

In continuation to previous studies on molecular basis of *Alternaria mali* pathogenesis in apple, detached leaf assays were developed. *In silico* expression analyses was carried out on identified apple homologs of arabidopsis genes associated with hormonal (JA, SA and Ethylene) signalling in plant defence (**Fig. 47**). An apple ortholog of arabidopsis brassinosteroid insensitive1 (BRI1)–associated receptor kinase (*BAK1*), a master regulator of defence signalling in plants was also identified.




Fig. 47 Expression analyses of defence genes of apple following 12 hrs of SA treatment

Pest management and pestcide residue analysis

Pest infestation of apple germplasm in H.P. results in huge economic losses. Therefore, the apple growing regions were surveyed. Aphids, wooly aphids, caterpillars, shoot borer, termites, scale insects and mites were found to be the major pests. Analytical protocols were standardized using GC-ECD (standard curve, limit of detection and quantification (LOD/LOQ) for the detection of hexithiazox and spiromesifen pesticide residues in apple

STEVIA (Stevia rebaudiana)

Introduction and maintenance of germplasm

Stevia is a herbaceous, perennial plant widely grown for commercial production of diterpene glycosides (steviosides). Six accessions were introduced from national (Madhya Pradesh, Punjab and Pune) and international (Brazil, USA, Canada and Japan) germplasm centres. These are being maintained and exploited for improvement of steviol glycoside content and leaf yield.

Germplasm screening

Among 85 genotypes, significant variations were obtained for stevioside, rebaudioside-A and total glycoside contents, and ratio of rebaudioside-A/stevioside. The variations indicated the scope of exploiting these genotypes for crop improvement. Selections made for different traits are listed in **Table 17**.

Table 17 Selection of genotypes for different traits

Parameters	Quantity	Genotypes
High dry leaf weight per plant	>135g/plant	F-7-2-6; E-1-2-1
Total glycoside content	>11%	U-24-4-12; U-24-4-11
Stevioside content	>10%	U-16-5-15
High Rebaudioside-A / Stevioside ratio	>1	U-22-5-1

Development of polyploids

Polyploidy induction was standardized to improve the steviol glycoside content and leaf yield of the plants. Colchicine treatment of seeds (0.2% or more) reduced the survival rate to below 50%. In comparison to the diploid plants (control), the 2C value (nuclear DNA content) was found to be double in the putative polyploids. Further cytological analysis confirmed their tetraploidy (2n=44) in comparison to control (2n=22). The tetraploids produced increased leaf size and thickness, chlorophyll content and reduced internode length. SEM micrographs of abaxial leaf surface showed increased stomata size and trichomes (**Fig. 48**).

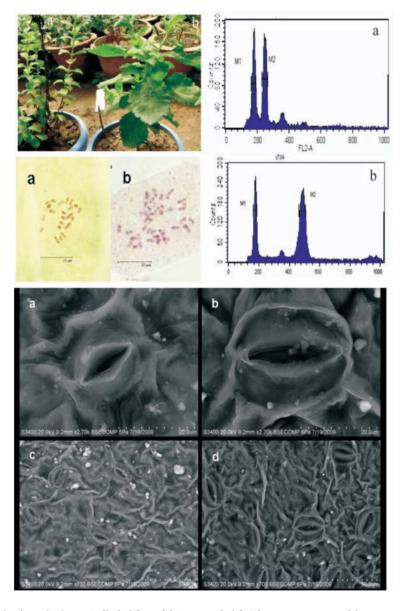


Fig. 48 Morphological variation a) diploid and b) tetraploid; Flow cytometry histograms using tomato as internal standard (M1) a) diploid (M2) and b) tetraploid (M2); Chromosome counts from root tips a) 2n=22 and b) 2n=44; Micrographs of stomata a) diploid and b) tetraploid; stomata frequency c) diploid and d) tetraploid

The essential oil composition of leaves and stems was determined for the first time. *trans*-Caryophyllene, humulene, nerolidol and spathulenol were identified as the major constituents.

A commercial plant of 300 kg/day capacity to process dry leaves was installed, commissioned and handed over to M/s Jallan Trinitea Processing Pvt. Ltd., Gurgaon. A total of 89 batches of 50 kg each were processed. Total steviol glycosides of 402.52 kg were produced from 4450 kg of dry leaves with an average yield of 9% (w/w).

SAFFRON (Crocus sativus)

Saffron is an expensive spice used for flavoring and coloring foods. Two marker compounds, Crocin-1 and 2 were isolated from aqueous extract of dried stigma and analysed by HPLC.

The growth performance of *in vitro* cormlets and *in vivo* corms produced at IHBT was evaluated at saffron research centre, Sher-e-Kashmir University of Agriculture Sciences and Technology, Kashmir (SKUAST-K) (**Fig. 49**). The *in vivo* produced cormlets (5-7g) performed better than the *in vitro* cormlets (**Table 18**).

TE 11 40 D C	1	C	1 .	1 .		
Table 18 Performance	evaluation	of in vitro	cormlets	and in	V1V0 C	corms

Weight (g)	Sprouting (%)	Mean days for leaf emergence	Fold increase in corm num- ber	Mean days for flowering	Mean length of stigma (cm)
<5 (in vitro)	62.20	117	1.5	65	2.2
5–7 (in vitro)	66.12	91	2.5	63	2.2
5-7 (in vivo)	76.70	87	2.5	63	2.3



Fig. 49 Demonstration plot of saffron at Pampor, Srinagar (J&K)

CSIR-IHBT Annual Report 2010-11

In continuation to previous studies, two multilocation trials were conducted in forest nursery and farmer's field at Udaipur (Lahaul & Spiti). In farmer's field, corm sprouting was 97% in September 2009 but a mortality rate of 72% was recorded during May-June, 2010 (summer season). High mortality was due to the extended snowfall period in the region.

In another study on the effect of growth media at Palampur during 2009–2011, maximum increase (40%) in corm weight/plant was recorded in soil: sand: vermicompost (1:1:1) in comparison to control.

FLOWER CROPS

ORNAMENTAL ROSE (Rosa spp.)

Breeding

Inter-specific crosses were attempted among 14 different rose species to generate desirable variations for flower, fruit and essential oil characters. Back-crosses and three-way crosses were attempted by hybridizing F₁ hybrids with different species involved in the breeding program. Intervarietal crosses involving reciprocals were attempted in *R. damascena* and *R. rugosa*, respectively (**Table 19**). Hybridization among ornamental roses was also undertaken to generate new floral variations (**Table 20**). Overall, 1127 seeds were obtained from 1057 pollinations in inter-specific crosses, 1062 seeds from 967 pollinations in back-cross and three way-crosses, 248 seeds from 218 pollinations in inter-varietal crosses and 107 seeds from 93 pollinations in crosses involving ornamental roses. Apart from these, 330 seeds were obtained from open pollinated hips of two *R. webbiana* accessions collected from Ribling area of Tandi Panchayat in Lahaul valley (H.P.). The harvested seeds were kept for scarification to allow germination.

Table 19 Seed set obtained under inter-varietal hybridization programme

Cross	No. of crosses	No. of seeds
R. rugosa (White x Pink)	60	150
R. rugosa (Pink x White)	25	68
R. damascena (Himroz x Jwala)	56	26
R. damascena (Jwala x Himroz)	77	4

Table 20 Seed set obtained under hybridization

Cross	No. of crosses	No. of seeds
Queen Elizabeth x R. bourboniana	15	21
Queen Elizabeth x Pink Panther	30	55
Pink Panther x First Prize	30	15
Queen Elizabeth x First Prize	18	16

Cytological studies

Four strains of wild roses belonging to R. brunonii (strain no. 16), R. alba (strain no. 21), R. cathayensis (strain no. 23) and R. multiflora (strain no. 24) were characterized cytologically to determine their ploidy level for appropriate utilization in breeding programme. All the indigenous strains were observed to be diploid with a chromosome count of 2n=14. These strains exhibited vigorous growth and winter activeness implying their potential in improvement through breeding program.

CHRYSANTHEMUM (Chrysanthemum spp.)

Performance evaluation and production of quality planting material

Chrysanthemum is extensively grown all over the world for cut flowers with excellent vase life. Recognizing the increasing demand for dwarf cultivars, 33 cultivars were collected and evaluated.

Maximum number of flowers (71.06/plant/year) was recorded in the cv Little Orange. It was also observed that the cv Hemant produced early flowers.

Virus tested plants of cvs Purnima, Yellow Star and White Star were mass multiplied on MS medium supplemented with BAP (1.0mg/l), NAA (0.025mg/l) and IBA (0.025mg/l). About 4000 *in vitro* rooted plantlets were hardened and maintained under greenhouse conditions (**Fig. 50**).




Fig. 50 Chrysanthemum a) in vitro culture of cv Yellow Star, b) Purnima, and c) hardened plants

Economic analysis

The economic viability of cut flower production in 500 m² polyhouse area was analyzed based on different cost components. In case of subsidy, the income for farm business, family labour, net and farm investment was calculated as Rs. 277732, 262907, 254907 and 269732, respectively. However, without subsidy, the income was Rs. 269332, 250542, 242542 and 261332 for farm business, family labour, net and farm investment, respectively. The analysis revealed that the chrysanthemum production is economically viable in H.P. in both the cases.

LILIUM (Lilium spp.)

Virus tested *in vitro* cultures of cvs Adelina, Pollyanna, Brunello, Prato and Nove Cento were multiplied on medium supplemented with BAP (2.0mg/l), NAA (0.01mg/l) and IBA (0.02mg/1). Tissue culture raised micro-bulblets (11275) were planted under protected conditions for hardening (**Fig. 51**).




Fig. 51 Lilium a) In vitro culture, b) hardened plants and c) performance of virus tested bulbs

Comparative performance evaluation of Asiatic hybrid lily

Field experiments were conducted in Khinang village of Chandra valley (Lahaul & Spiti) and Palampur (Kangra) to investigate the scope of commercial cultivation of Asiatic hybrid lily cvs, Brindisi, Brunello and Coriour in summer season. At Chandra valley, Brunello showed maximum length of flowering shoot (98.20cm) and number of flower buds (5.66 per shoot) among the cultivars. The performance of the cvs was found to be better at Chandra valley in comparison to Palampur conditions.

GERBERA (Gerbera jamesonii)

Breeding

Variations were recorded for different floral features in the F₁ plants of gerbera genotypes (IHBT Gr 3-1-6, IHBT Gr 8-2-1, IHBT Gr 12-1-8) obtained through controlled crossing (**Table 21**).

Table 21 Details of floral features of promising gerbera F, plants

Descriptors	IHBT Gr 3-1-6	IHBT Gr 8-2-1	IHBT Gr 12-1-8
Cross	IHBT Gr-7 x	IHBT Gr-4 x	IHBT Gr-5 x
	IHBT Gr-4	IHBT Gr-5	IHBT Gr-4
Flower colour	Red	Pink	Yellow orange
Peduncle length (cm)	53	39	45
Flower diameter (cm)	10.5	9	10.5
Flower shape	Semi-double	Semi-double	Semi-double
Disc colour	Dark brown	Dark brown	Dark brown
Flower type	Standard	Mini dwarf	Standard
Leaf length (cm)	29.5	25.2	19.6

Expression of floral fasciation in gamma-ray induced mutants

In a new activity on floral fasciation, the seeds obtained from controlled crossings among white genotypes were irradiated. In M1 seed raised plants, ring- and linear-fasciation were observed to be recurrent leading to deformed and asymmetric flower heads, which were mostly male and female sterile. However, the wild type (normal) plants which were male and female fertile showed occasionally spontaneous floral fasciation. In the mutated plants, the increase in number and arrangement of vascular bundles in fasciated capitula stalks suggested alterations in shoot apical meristem. Further, the difference in phenotypes also indicated variable expressivity of the traits. Fasciated gerberas can thus be propagated vegetatively to perpetuate their unusual forms to designate as cultivars of the species (**Fig. 52**).




Fig. 52 Floral development in normal (a, b, c, d & e), spontaneous (f, g, h, i & j), ring (k, l, m, n & o) and linear fasciated (p, q, r, s & t) plants of G. jamesonii. Transverse sections of flower stalks stained with Delafield's haematoxylin

Production of CMV tested gerbera

Meristem tips of 0.3 and 0.4 mm were used to produce 63.33 and 53.33 % CMV free *in vitro* gerbera shoots, respectively. The hardened plantlets (14499) were virus tested and distributed to the State Horticulture Department and growers of H.P. (**Fig. 53**).

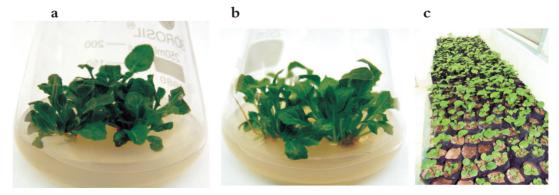


Fig. 53 In-vitro multiplication of gerbera ev a) Red, b) Pink and c) hardened plants

ALSTROEMERIA (Alstroemeria hybrida)

Economic analysis

Alstroemeria, also known as the lily of the Incas, Peruvian or Inca lily has the potential to become a cut flower crop. Hence, a study was initiated to evaluate the economic viability of its production. Based on data collected through selected farmers, cost components were calculated for cultivation of the crop in 500m^2 area under natural ventilated polyhouse conditions. The results showed that the production of alstroemeria is economically viable with respect to farm business income (Rs. 333800), family labour income (Rs. 313033), net income (Rs. 299345) and farm investment income (Rs. 301595).

Biocontrol of vascular wilt and corm rot of gladiolus

Plant growth promoting rhizobacterial strain S2BC-2 (*Bacillus atrophaeus*) and strain mixture, S2BC-2+TEPF-Sungal (*Burkholderia cepacia*) were inhibitory to the growth of *Fusarium oxysporum* f. sp. *gladioli* (FOG). Talc-based formulations of these were developed for corm dressing and soil application. The mixture of strains recorded maximum spike (100%) and corm (150%) production with concomitant reduction in vascular wilt (73.6%) and corm rot (54.8%). Induction of chitinase, β -1,3-glucanase (**Fig. 54**), peroxidase (PO) and polyphenol oxidase (PPO) imparted disease resistance under greenhouse conditions (**Fig. 55**).

In field experiments, the strain mixture recorded less incidences of vascular wilt and corm rot (48.6 and 46.1% mean reduction over the non-bacterised control). This was almost comparable with that of fungicide (51.5 and 47.1%, respectively). Average increase in spike and corm yield (58.3 and 27.4%, respectively) was also recorded as compared to the control.

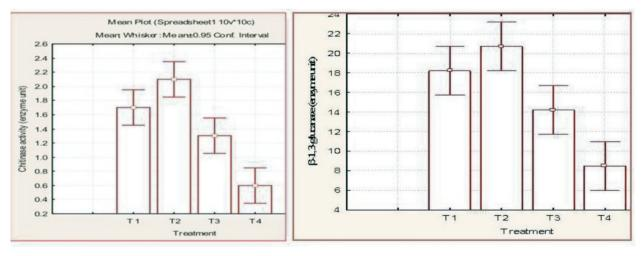


Fig. 54 Induction of a) chitinase and b) β -1,3-glucanase in gladiolus against vascular wilt and corm rot; plants treated with S2BC-2 (T1); S2BC-2+TEPF-Sungal (T2); pathogen control (T3); untreated control (T4)

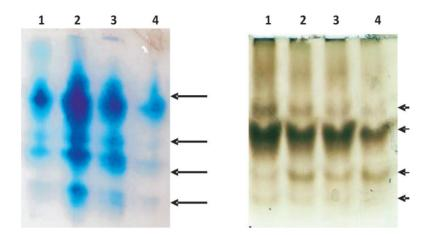


Fig. 55 Native-PAGE analysis for a) PO and b) PPO induced by the biocontrol agents in gladiolus challenged with FOG. Lane 1: S2BC-2 Lane 2: S2BC-2+TEPF-Sungal Lane 3. pathogen control 4: Untreated control; arrows indicate the isoforms

Infrastructure

A polyhouse of 240m² was constructed to generate planting materials of commercially important flower crops (**Fig. 56**). In addition, the existing cold storage capacity was increased for forcing treatment of bulbs.




Fig. 56 Infrastructure a) polyhouse and b) cold storage

MICROBIOLOGY

Exploitation of India's rich microbial diversity (NWP006)

In studies on diversity analysis of pea root-nodulating bacteria based on 16S rRNA, sequencing of nodC and nifH genes revealed a distinct pattern of Rhizobium leguminosarum bv. viciae distribution in Lahaul and Spiti valleys, H.P. The Lahaul and Spiti strains showed maximum similarity with the western and Chinese strains, respectively. Phylogenetic analysis of concatenated sequences of atpD and recA genes revealed a common Rlv sublineage in Spiti and three sequence types in Lahaul strains. Carbon-source utilization pattern (BIOLOGTM) and whole-cell fatty acid profiling elucidated intraspecies polymorphism. Adaptation to specific ecological niches demonstrated by the principal component analysis of whole-cell fatty acids distinguished the genetically and phenotypically similar Spiti valley strains into two clusters.

In a separate study on developing microbial consortium for plant growth promotion, formulations based on *Pseudomonas* sp. BIHB 756, *P. putida* NBRI 03 and inorganic fertilizers on cauliflower were demonstrated in farmers' fields. Significant increase in yield with reduced application of inorganic fertilizers was observed.

In yet another study on discovery of new antimicrobial metabolites, a total of 503 culture extracts of 469 bacteria, 20 actinomycetes and 14 fungal cultures were tested for antimicrobial activity. Nineteen bacteria, 2 actinomycetes and 4 fungal cultures showed broad-spectrum activity against *Bacillus subtilis, Candida albicans, Escherichia coli, Klebsiella planticola, Micrococcus luteus, P. aeruginosa, Staphylococcus aureus* MLS16 and *S. aureus*. A total of fresh 256 cultures of bacteria, actinomycetes and fungi were isolated from the cold deserts and preserved.

Among 14 active cultures, 13, 11,7 and 3 cultures showed antimicrobial activity against Methicillin-resistant *S. aureus* (MRSA), Vancomycin-resistant *Entrerococcus* (VRE), *C. albicans* (FCZr) and *Aspergillus fumigatus* at Indian Institute of Integrative Medicine, Jammu. The cultures showing broad-spectrum activity against drug resistant strains were identified as *Aspergillus flavipes*, *Bacillus amyloliquefaciens*, *B. thuringiensis*, *Brevibacillus laterosporus*, *Burkholderia stabilis*, *Janthinobacterium lividum*, *Lentinula edodes*, *Penicillium rolfsii*, *Streptomyces aureus*, *S. blastmyceticus*, *S. netropsis*, *S. sioyaensis*, *S. spiroverticillatus*, *S. subrutilis*, *S. xcanthophaeus* and *Ulocladium tuberculatum*.

In studies on screening of microbial cultures for other biological activities, 1400 culture extracts were prepared. Of these, 24, 19 and 12 extracts showed inhibition of β -lactamase (NIIST), AChE and α -glucosidase (CFTRI), respectively. Sixty eight and four extracts showed cytotoxicity against HuT-78 cells and anti-NIK1 activity (IMTECH), respectively.

Enzymes from microbes of low temperature environments (psychrotrophs and psychrophiles) have potential industrial applications. Among 340 isolated bacteria, those positive for protease (91), CMCase (62), amylase (49), lipase (216) and cyclodextrin glucanotransferase (3) activities at 28°C were selected. Thirty six fungal isolates among 41 were also found positive for cellulase production.

An extracellular protease of 35 kDa was partially purified (9.8-fold) from *Acinetobacter* sp. MN12. The enzyme showed optimum activity at pH 9.0 and 40° C. It was stable at pH 7.0-11.0 and retained >75% activity. The activity was inhibited in presence of Hg⁺² and Cu⁺² and was enhanced by Ca⁺², Na⁺, Mn⁺² and Zn⁺². The enzyme removed dried blood stains from cotton fabrics at low temperature and was compatible with commercial detergents. The Michaelis-Menten constant (*Km*) for casein and gelatin was 0.35 and 2.03 mg/ml, respectively.

In another study, a partially purified CMCase from a promising *Paenibacillus* IHB B 3084 isolate was found to be stable at 5-50°C and pH 5-9. The activity was enhanced by Na⁺, Ca⁺², Zn⁺², Mg⁺² and EDTA. Sixteen bacterial isolates showing either protease or CMCase were identified as *Acinetobacter* sp., *Bacillus* sp., *B. cereus*, *B. pumilus*, *Enterobacter* sp., *Exiguobacterium undae*, *Mycoplana bullata*, *Paenibacillus* sp., *Serratia marcescens* by 16S rRNA sequencing.

PLANT PROTECTION

Discovery and development of pest management agents from herbal sources (NWP037)

Plant based pesticides are potential alternative to chemical pesticides for sustainable management of insect pests. In evaluation of 331 plant extracts/fractions against *Aphis craccivora*, *Plutella xylostella*, *Spodoptera litura*, *Helicoverpa armigera* and *Tetranychus urticae*, CSM 2169 P02 A001 against diamondback moth and CSM 2153 P02 A001 & RJO 2681 P03 A001 against aphids were found to be effective. In the process of developing a commercial product, 8kg extract of RJO-2355 was prepared by NEIST, Jorhat. Based on toxicological data, the botanical dust formulation NCL49 was identified to be risk free.

Larvicidal potential of essential oil/fractions and structure-activity relationship studies

Essential oil and fractions of Himalayan cedar (*Cedrus deodara*) were evaluated for insecticidal activities against $2^{\rm nd}$ instar of diamondback moth (*P. xylostella*). Solvent extraction by pentane was identified to be the most toxic (LC_{50} =287µg/ml) fraction followed by himachalene enriched fraction (LC_{50} =362µg/ml).

In another study, a series of chalcones (A–CH=CH–CO–B) synthesized under microwave irradiation showed pesticidal activity against *P. xylostella*. The compound with para–Cl substitution on rings A and B showed maximum activity ($LC_{50} = 170.24 \mu g/ml$).

Ageratum enation virus (AEV) infecting common weed

In continuation to earlier studies, the commonly occurring weeds viz. Crassocephalum crepidioides and Ageratum conyzoides were found infected with begomoviruses in the Palampur region of H.P. Complete geminiviral components of approximately 2.8 and 1.3 kb from the weeds showed association of AEV and a nanovirus-like DNA1 with *C. crepidioides* and *A. conyzoides*. Their sequences were submitted to GenBank database under the accession numbers FN794201 and FN794202, respectively. In phylogenetic analyses, all Palampur isolates formed a separate clade while rest of the isolates grouped separately showing their geographical relatedness (**Fig. 57**).

Chilli leaf curl Palampur virus

Capsicum frutescens (chilli) were found associated with a begomovirus and a betasatellite like molecule. The begomoviral genome (FM877858) and the betasatellite (FM877803) consisted of 2775 and 1376 nucleotides (nt), respectively and appeared to be monopartite. In phylogenetic analysis, the sequence grouped with an isolate of Papaya leaf curl virus-[Pakistan:2010] (FM955601) reported from Rhynchosia capitata and Tomato leaf curl New Delhi virus-[India:2006] (DQ629102) reported from tomato. The betasatellite showed maximum identity (94%) with chilli leaf curl betasatellite (AM279671) from Pakistan (Fig. 58).




Fig. 57 Vein yellowing symptoms in a) C. crepidioides, b) A. conyzoides and c) Phylogenetic analysis of AEV from various weeds. IN: India; PK: Pakistan; NE: Nepal

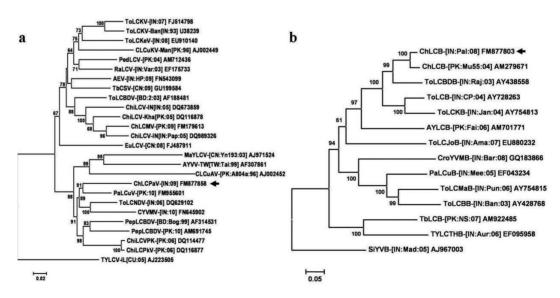


Fig. 58 Phylogenetic trees of a) genomic component and b) betasatellite of begomoviruses

Identification of plant proteins interacting with viral proteins

Cucumber mosaic virus movement protein was found to interact with ascorbate oxidase gene of plant and methyltransferase gene of virus. Similarly, RNA dependent RNA polymerase gene showed interaction with ascorbate oxidase. In BLAST analysis, sequence showed similarity to 16s ribosomal gene of Cucumis sativus.

Development of diagnostics and molecular characterization of viruses infecting plum and cherry (Funded by Department of Biotechnology, Govt. of India)

A multiplex RT-PCR was developed for the simultaneous detection of four major cherry viruses viz., Cherry virus A (CVA), Cherry necrotic rusty mottle virus (CNRMV), Prunus necrotic ringspot virus (PNRSV) and Little cherry virus -1 (LChV-1) infecting sweet cherry. The genome of CNRMV was approximately 8.4 kb with 7 ORFs excluding the poly (A) tail. Five of these ORFs were conserved among all fovea-, allexi-, potex and carlaviruses and coded for a methyltransferase/helicase/polymerase polypeptide, the triple gene block movement proteins and the coat protein. Two further ORFs, 2a and 5a, were completely nested within ORFs 2 and 5, respectively differentiating it from Foveavirus and Potexvirus. A region of 2203 nt was sequenced and submitted to the GenBank. The region covers ORF2, ORF2a, ORF3, ORF4, ORF5, ORF5a and 3'-UTR regions of the CNRMV genome (Table 22).

Table 22 Products coded by the different ORFs in the genome of CNRMV

Gene	Protein	Size (kDa)
ORF2	Triple gene block 1	25
ORF2a	Unknown protein	13
ORF3	Triple gene block 2	12
ORF4	Triple gene block 3	7
ORF5	Coat Protein	30
ORF5a	Unknown protein	16

Complete genome of Cherry virus A (CVA)

Sweet cherry (*Prunus avium* L.) is an important deciduous temperate fruit crop in the Western Himalayan region of India. In order to determine the health status of cherry plantations and the incidence of CVA, orchards in the states of J&K and H.P. were surveyed. The incidence was 28 and 13% from J&K and H.P., respectively. Complete genome was amplified and amplicon of about 7.4kb was cloned and sequenced (7379bp). The genome organization was similar to that of isolates characterized earlier, coding for two ORFs, in which ORF2 was nested in ORF1. The complete sequence was 81% similar to that of the type isolate with 5' and 3' UTRs of 54 and 299 nucleotides, respectively.

Bacterial diversity and soil enzyme activity

A culture independent survey of the bacterial diversity in rhizosphere soils of diseased (scab, S2) and disease free (S14) apple trees was conducted to assess their role in disease suppressiveness. The phylotypes and their frequency distribution in cloned libraries indicated that the phylotype did not represent a single group. Rarefaction curve (**Fig. 59**), Shannon and Simpson diversity indices exhibited insignificant differences between the samples in bacterial community composition. Chitinase and β -1,3 glucanase activities (**Fig. 60**) were higher in samples from disease free trees as compared to scab infected ones. In disease free and diseased rhizospheres, dominance of uncultured bacteria was 70 and 72.5%, respectively in partially sequenced representative 80 clones.

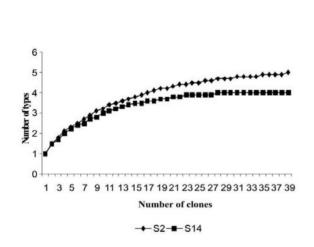
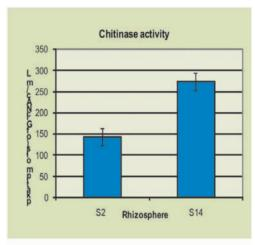


Fig. 59 Rarefaction curve showing differnce in type richness of the libraries



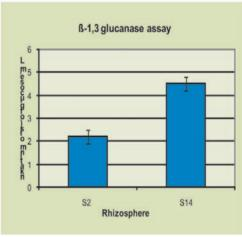


Fig. 60 Antifungal enzyme activities in soil suspension a) chitinase and b) β -1,3-glucanase

Selection and differentiation of Bacillus spp. antagonistic to Fusarium oxysporum f.sp. lycopersici and Alternaria solani infecting tomato

In dual culture assays, antagonistic *Bacillus* spp. displaying *in vitro* production of siderophore, chitinase and β -1,3-glucanase were identified. In greenhouse studies, seed bacterization and soil application of *B. atrophaeus* S2BC-2 challenge inoculated with *Fusarium oxysporum* f.sp.

lycopersici (FOL) and Alternaria solani (AS) recorded low percent disease index of 25.3 and 28.7 respectively, over non-bacterised pathogen control (44.3 and 56.4). The low disease incidence promoted tomato growth with high vigour index (8041.2) and fresh plant weight (82.5 g). Analysis of root and leaf samples in rhizobacterial treatment challenged with FOL and AS revealed maximum induction of chitinase (1.9 and 1.7 U/mg of protein, respectively) and β -1,3-glucanase (23.5 and 19.2 U/mg of protein, respectively). In native gel activity assays, the rhizobacterial treatment on challenge inoculation revealed strong expression of three high intensity PO isoforms along with one low intensity isoform. PPO induction was noticed only in presence of pathogen in the root and leaf samples (**Fig. 61**). In studies on genetic diversity of the Bacillus strains, amplified rDNA restriction analysis (ARDRA) was highly discriminant than repetitive extragenomic palindromic (REP)-PCR and allowed grouping of the strains and differentiation of the antagonistic strains from other isolates.

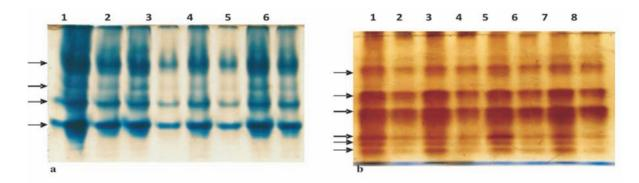
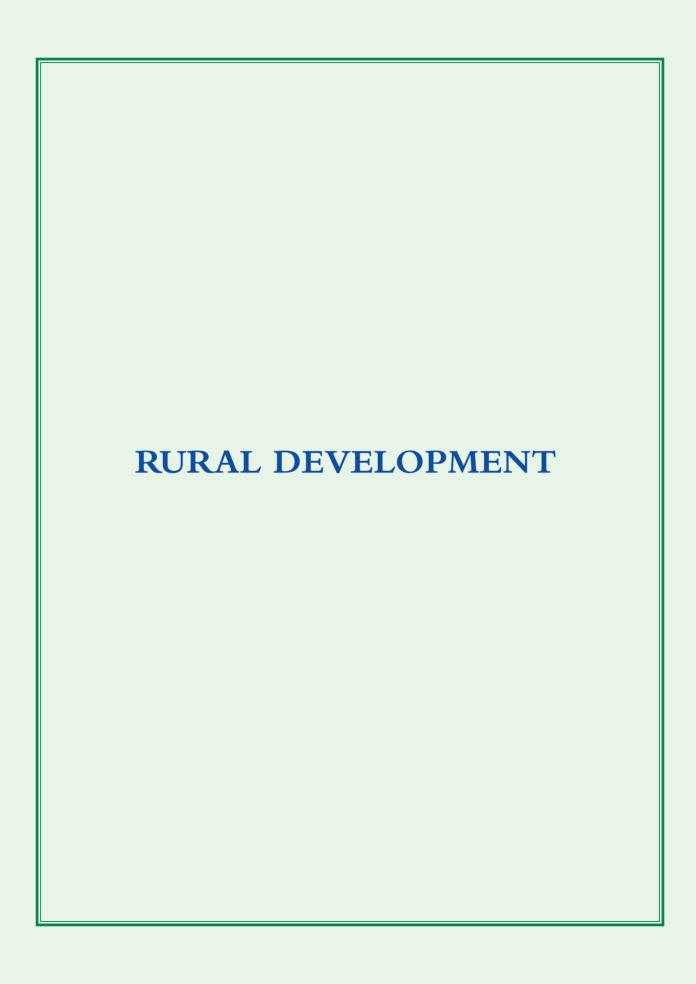


Fig. 61 Native-PAGE analyses of induced a) PO and b) PPO in tomato roots and leaves by S2BC-2. Lanes 1 & 5: plants treated with S2BC-2 challenged with FOL and AS, respectively, Lanes 2 & 6: plants treated with S2BC-2, Lanes 3 & 7: pathogenic control 4 & 8: untreated control; arrows indicate the isoforms

PROJECTS FUNDED BY CSIR UNDER EMPOWER SCHEME

- Exploration for doubling the number of proteins synthesized by a plant species: Why only ATG is translation start codon? Can we make other existing codon(s) to act as translation start codon(s)?"
- Identification of de-novo non-coding transcripts in human brain (HUNT)
- Growing plants in the dark



CSIR-800 MISSION

CSIR-800 mission is the flagship project of the Council of Scientific and Industrial Research (CSIR) that started during the 11th five year plan. The project aimed at providing solutions in the area of health, agriculture and energy for better livelihood of 800 million people in the country. At IHBT Palampur, 9 projects were initiated based on exclusive technologies developed at the institute. Major activities included showcase of technologies in rural exhibitions, hands on training, demonstration, awareness visits, development and circulation of technical bulletins, TV shows, radio broadcastings, website content and direct interactions with the visitors for knowledge sharing and dissemination. A brief account of the achievements on each activity is as below:

TEA

Capacity building of youth for mechanical pruning, skiffing and harvesting of tea shoots

To promote tea farm mechanization, trainings were imparted to rural youths and tea planters of Kangra. A total number of 15 demonstrations and training programmes were conducted, wherein 411 trainees participated. IHBT motivated the growers for the mechanization of China hybrid tea plantations (500 ha) in Palampur zone to mitigate labour shortage



Demonstration of tea pruning, skiffing and plucking machines

Details of trainings on tea mechanization imparted

Training	Date	No. of participants	Venue
Demonstration of mechanical tea plucking	20.09.2010	6	IHBT Farm
	21.09.2010	5	Chowki, Palampur
Importance of different tea machines for garden	03.11.2010	65	Tandol, Palampur
management, demonstration & training on tea skiffing	18.1.2010	26	IHBT Palampur
Ü	28.01.2011	24	IHBT Palampur
	31.01.2011	29	IHBT Palampur
	02.02.2011	45	Chambi , Dharamshala
	04.02.2011	59	Bir, Jogindernagar
	09.02.2011	45	Bhattu, Baijanath
	18.02.2011	69	Langu-Sakri, Baijnath
Demonstration & training of rejuvenation pruning by machine	22 & 23.02.2011	1 06	Kandwari, Palampur
Importance of different machines towards management of tea farm operations	23.02.2011	32	Uttrala, Baijnath

Advisory services

Tea husbandry demonstration plots were maintained at 5 locations for sustained productivity and quality. Advisory services were extended to the growers of all tea zones in Kangra valley at weekly intervals.

Field visits

Tea Zones	No. of visits	Advisory services
Palampur & Dharmshala	48	Quality plucking, tipping, pruning and skiffing operations, mechanisation of farm operations, pest and nutrient
Baijnath & Bir, Jogindernagar	43	management

Training programmes organized

A total number of 14 training-cum-demonstrations were imparted to the growers on different aspects of tea husbandry and technology. Six exposure visits of 178 growers from remote locations were organised with the support of State Agriculture Department, H.P.

Theme	Venue	Date	No. of participants
Training-cum-discussion on production	Sehal, Baijnath	27.08.10	77
of quality tea	Chambi, Dharmshala	31.08.2010	40
	Chauntra, Bir	03.09.2010	37
	Thandole, Palampur	03.11.2010	65
Training-cum-demonstration on me-	IHBT, Palampur	30.09.2010	05
chanical plucking	Hoodle, Dharmshala	06.10.2010	11
	Chowki, Palampur	11.10.2010	09
Training-cum-demonstration on new tea plantation	Thandole, Palampur	14 & 19.01.2011	05
Training programme on role of fertilizer	Chambi, Dharmshala	02.02.2011	45
and its dosage for quality tea production	Keori, Bir	04.02.2011	95
	Sansal, Baijnath	09.02.2011	52
Strategies for development of dilapidated	Langhu-Sakri, Baijnath	18.02.2011	74
tea plantations and management of first	Uttarala, Baijnath	23.02.2011	36
flush quality crop	Gopalpur, Dharmshala	21.03.2011	40



Training-cum-demonstration of tea plantation management

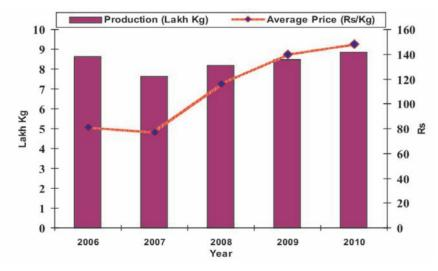
Exposure visits of the tea growers at Institute's Tea Experimental Farm

Zones	Date	No. of growers
Baijnath	08.11.2010	25
Dharmshala	12.11.2010	26
Bir	19.01.2011	26
Palampur	28.01.2011	24
Baijnath	31.01.2011	29
Bir & Dharmshala	26.02.2011	48





Consistent improvement was recorded in the productivity and quality of Kangra tea. Tea production of the state reached to 8.84 lakh kg with a growth rate of 5.3% over the past 3 years. The total revenue generated was Rs. 148.08 showing an increase of 30.6%.



Impact of advisory services on production and revenue generation in H.P.

FLORICULTURE

Transfer of production technology for cut flower and virus tested planting materials

Motivation of growers through advisory visits and trainings, and distribution of planting materials by IHBT led to extension of area under cultivation of commercial flower crops. This impacted their socio-economic status.

Extension of area under commercial floriculture crops

Crop	Area(ha)	Location (districts)
Gerbera	1.00	Una, Hoshiarpur and Kangra
Lilium	2.50	Kangra, Lahaul & Spiti, Mandi, Kullu and Solan
Gladiolus	3.00	Kangra, Mandi , Kullu and Una
Marigold	4.00	Kangra, Mandi, Chamba and Una
Chrysanthemum	0.30	Kangra, Mandi and Solan
Carnation	1.0	Kangra, Bilaspur, Chamba and Solan
Total	11.80	

Advisory visits were made to the growers' field in Kangra, Una, Bilaspur, Mandi, Kullu, Shimla and Lahaul & Spiti districts of H.P. to enhance the yield and quality of Asiatic hybrid lily, chrysanthemum, marigold, gladiolus, rose, alstroemeria and bird of paradise. The transfer of agrotechnology of lilium in Lahaul & Spiti district was realized by the flower growers through the sale of cut flowers worth Rs. 50 lacs at Delhi flower market.

IHBT played a catalytic role in the promotion of commercial floriculture in the state. Area under floriculture increased steadily from 30 ha (1993–94) to 813 ha with an estimated turnover of Rs 77.26 crores in the current year. Presently, 3000 farmers are engaged in floriculture in H.P.



Advisory visits to lilium and carnation plantations (H.P.)

Multiplication and distribution of planting materials

Planting materials of commercially important cut flower crops viz., chrysanthemum, lilium, gerbera, alstroemeria, bird of paradise, gladiolus, rose, agapanthus and marigold were multiplied and distributed to the growers.



Mass multiplication a) chrysanthemum and b) agapanthus

Demonstration plots

Demonstration plots of gerbera in Una and Asiatic hybrid lily, alstroemeria, chrysanthemum and rose in Kangra districts of H.P. were established.



Demonstration plots of a) chrysanthemum and b) gerbera

Trainings imparted

Trainings	Date	No. of participants
Cultivation and post harvest technology of commercially important	21-23.2.2011	41
cut flower crops	15.3.2011	19
Cultivation and post harvest technology of lilium	20.10.2010	12

Five hundred and twenty farmers visited the demonstration plots of commercially important cut flowers crops at IHBT.





Training-cum-demonstration on cultivation and post harvest technologies of commercially important cut flower crops

Workshop

A workshop on Floriculture in the Future was organized on May 13, 2010 at IHBT. Prof.V. L. Chopra, former Member of Planning Commission, GOI, presided over the workshop. A lecture on Scope of commercial floriculture in India was delivered by the chief guest, Dr. Avtar Singh, President of M/s Beauscape Farms, Ludhiana. Seventeen scientists from Indian Agricultural Research Institute, New Delhi, National Botanical Research Institute, Lucknow and IHBT participated.



MAPS

Promoting large scale cultivation of medicinal, aromatic and other high value crops

Planting materials of stevia, damask rose, lavender, rosemary, ginkgo, scented geranium, large cardamom were generated en masse and supplied to farmers and state departments of Haryana, Punjab, Uttrakhand, J&K and H.P.An additional area of 21.66 ha was brought under these crops.

Details of distribution of seeds and planting materials of MAPs

Crop	Planting material supplied	Area covered (ha)	State
Damask rose (Rosa damascena)	93721 sapling	10.45	H.P., Punjab & Uttrakhand
Stevia (Stevia rebaudiana)	12558 seedling 13 kg seed	0.31 6.05	H.P., Punjab, J&K & Uttra- khand
Lavender (Lavandula angustifolia)	24452 sapling	1.20	H.P., Punjab & J&K
Wild marigold (Tagetes minuta)	6 kg seed	2.00	H.P., Punjab & Uttrakhand
Rosemary (Rosmarinus officinalis)	5559 sapling	0.25	H.P., Punjab & J&K
Muskbala (Valeriana jatamansi)	26110 sapling	0.01	H.P. & J&K
Ginkgo (Ginkgo biloba)	504 sapling	0.80	H.P. & J&K
Aloe, ashwagandha, large cardamom, geranium, eucalyptus, jasmine, mulhati and lemon balm	-	0.50	J&K, H.P., Punjab & Uttrakhand
T 1 (1) 1 = 24 (6			

Total area (ha) covered = 21.66

Total 5000 nursery plants of G. biloba were raised to cover additional 40 ha of land

Additional demonstration plot (1.2 ha) was established at village Sarna, Gurdaspur, Punjab. Training on lavender oil extraction using direct fired essential oil distillation was imparted to the farmers at Jassaurgarh during June 2010. A total of 12 demonstration and training programmes were conducted wherein 543 trainees participated. The extension activities were supported by State Horticulture Departments of J&K, Punjab and H.P., DRDA H.P., State Forest Department, H.P., Tribal Development Trust, Arunachal Pradesh, Green Foundation, Deharadun, Uttrakhand and CSK HPKV, Palampur, H.P.



Lavender cultivation in apple orchard, Chamba

Promotion of wild marigold cultivation

IHBT promoted wild marigold as kharif, autumn and rabi season crops under varying agro-climatic conditions. Intercropping with maize was popularized in hilly regions. Essential oil production increased from 3 to 5 tonnes during the year.



Wild marigold cultivation at farmers' field

Trainings imparted

Training	Date	No. of participants	Venue
One day workshop on medicinal & aromatic plants	17.08.2010	71	Chamba, H.P.
Rural technologies of IHBT & CMERI for the farmers. NGOs & entrepreneurs of Arunanchal Pradesh	18- 19.09.2010	20	Pasighat, Arunachal Pradesh
Exposure-cum-demonstration on agro technologies of medicinal & aromatic crops at experimental farm of IHBT, Palampur	19.10.2010	31	ІНВТ, Н.Р.
Awareness and demonstration on medicinal & aromatic crops production at experimental farm of IHBT, Palampur	26.10.2010	40	ІНВТ, Н.Р.
Exposure-cum-demonstration on agro technologies of medicinal & aromatic crops at experimental farm of IHBT, Palampur	11.12.2010	40	ІНВТ, Н.Р.
Demonstration and training on medicinal & aromatic plants at IHBT, Palampur	05.01.2011	35	ІНВТ, Н.Р.
Training on medicinal & aromatic crops production and demonstration at experimental farm of IHBT, Palampur	18- 20.01.2011	18	ІНВТ, Н.Р.
Demonstration and training on nursery techniques of medicinal & aromatic plants at IHBT, Palampur	21.01.2011	110	ІНВТ, Н.Р.

Exposure-cum-demonstration on agro technologies of medicinal & aromatic crops at experimental farm of IHBT, Palampur	25.02.2011	69	ІНВТ, Н.Р.
Awareness and demonstration on horticultural and allied activities of IHBT, Palampur	26.02.2011	54	ІНВТ, Н.Р.
Awareness and demonstration on herbal crops and bamboo nursery at IHBT, Palampur	28.02.2011	20	ІНВТ, Н.Р.
Awareness and demonstration on horticultural and allied activities of IHBT, Palampur	16.03.2011	35	ІНВТ, Н.Р.

Demonstration of mobile essential oil distillation unit

Mobile essential oil distillation unit launched in the previous year was exhibited in different locations to create awareness on processing of herbals and aromatics for income generation. Eucalyptus citriodora leaves (207 kg) were distilled to produce 2.68l oil with 1.3% yield. Distillation of lavender spikes (283.5 kg) was demonstrated in 3 batches to farmers of village Pritmas, Distt. Chamba (H.P.) and 2.58l of oil was produced with an average yield of 0.91%. Distillation of 149 kg fresh leaves of *E. hybrida* to produce 1.50l oil with 1.0% yield was also demonstrated to 20 farmers at village Ballah. A demonstration was conducted at Society for Technology & Development, Technology Resource Centre of CAPART at Village Malori, Distt. Mandi on 11th and 12th October, 2010 by distilling Tagetes minuta and Artemisia spp.

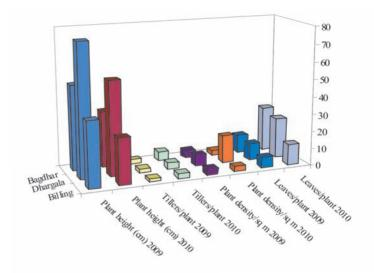


Demonstration of curcuma and hedychium cultivation in agro-forestry system

Cultivation of important medicinal plants like *Curcuma aromatica* and *Hedychium spicatum* based on market demand in agro-forestry system is likely to augment income and improve socio-economic standard of the rural community. Therefore, the area under curcuma and hedychium cultivation was extended in Joint Forestry Management.

Demonstration plots of curcuma and hedychium in forestry system were established at 4 locations of Chamba district viz., Ahla (Dalhousie), Nayagran (Bharmour), Dhargala (Churah), Bagdhar

(Dalhousie), and one location of Kangra district, Billing (Uhl). Curcuma did not emerge in Ahla and Nayagran, which could be attributed to their high altitude (>2100 amsl). The crop growth in 2009 and 2010 is shown. The plant density of curcuma declined in the second year of the active growth at Bagdhar and Billing demonstration plots as compared to that in 2009. However, the increase was distinct at Dhargala. The height of curcuma declined in 2010 in all the three demonstration plots whereas the number of tillers and leaves per plant increased.



Performance of Curcuma aromatica in forest area

In 2010, the plant density of hedychium increased in three plots, with exception to Ahla. Amongst all the plots, the crop at Dhargala showed better growth whereas that at Ahla exhibited poor growth.



Plantation of Hedychium under joint forest management program

The target crops at all the five demonstration plots were maintained by the participating community with technical inputs from IHBT.

Demonstration of curcuma and hedychium cultivation in agro-forestry system

Training	Date	No. of participants
	October 12, 2010	15
Curcuma and hedychium cultivation	October 13, 2010	15
	October 14, 2010	15
	October 27, 2010	15

Utilization of locally available plant raw materials for fetching high prices

A pilot scale process was standardized for extraction of β -aescin (1.2% w/w) from *Aesculus indica* seeds. A total of 400 g aescin was produced from 7 batches.

In another study, oil was also extracted from rose and apple seeds. Apple seed oil contained linoleic (50.77%), oleic (38.78%), palmitic (7.85%) and stearic (1.93%) acids. In rose seed oil, linoleic acid (45.38–54.58%), linolenic acid (13.67–24.75%), oleic acid (11.97–21.08%), palmitic acid (6.54–12.97%), stearic acid (3.37–5.79%) and arachidic acid (0.85–1.99%) were the major fatty acids.

In characterization and value addition of major chemical constituents of *C. deodara*, the yields of wood essential oils and extracts from the hydro distillation and percolation of wood chips were 0.98% and 14.50%, respectively, on dry weight basis. A total of 34 and 26 constituents were identified in the oil and woodchip extracts, respectively by GC-MS. Himachalene (23.53%–68.52%) and atlantone (15.02%–61.60%) were the major constituents. The fragrance was improved to sweet, fruity and slight woody note.

Training on distillation of essential oils from local aromatic resources

Training	Date	No. of participants	Zone
Distillation of essential oils from local aromatic resources	16.7.2010	45	Village Ballah, Kangra
Extraction of aromatic oils	11-12.10.2010	30	Village Nagwain, Mandi

POME AND STONE FRUITS

Virus tested planting material production technology for apple, plum and cherry

Virus free rootstocks and budwood of apple, plum and cherry were developed for distribution to the farmers for enhanced production of quality fruits. Apple plants were distributed to cover an area of about 90 ha.

APPLE (Malus domestica)

Survey


In June, 2010, farmers' field and nurseries that supply apple rootstock and budwood were surveyed for virus incidence in Shimla district. Multiple virus infection due to ACLSV, APMV, ASPV and ASGV, and Apple scar skin viroid infections were found to be widespread in the surveyed orchards. However, 145 out of 250 trees of cvs Starkrimson, Vance Delicious, Oregon Spur, Red Chief and Silver Spur were free from virus and viroid.

Additional area covered with virus free plants

Virus free cultures of apple were provided to M/s Rajat Biotech, Bilaspur, Neva Plantations, Kangra and Monal Biotech, Una, H.P. A total number of 90,000 nursery plants produced by these units were supplied to growers to cover 81ha area.

Culture establishment

In vitro cultures of apple rootstocks M111 and M793 were established using nodal segments (Fig. 1 a and b). Cultures of cvs. Red Chief and Red Fuji were also established.



In vitro cultures of a) M111 and b) M793

Cultivar Red Chief was found to be infected with ACLSV, APMV, ASPV, ASGV and Apple scar skin viroid. Meristem tips of the *in vitro* shoots were subjected to chemotherapy (0-80 mg/l ribavirin) for virus elimination.

BAMBOO SPECIES

Promotion and utilization of bamboos

Seeds of four new edible species namely *Dendrocalamus asper*, *D. barbatus*, *D. tibeticus* and *D. yunnanensis* were introduced from China. Plants (44,101) raised from these seeds were supplied to Delhi Parks and Garden Society; Department of Environment, New Delhi for Commonwealth Games; National Bamboo Mission; Directorate of Horticulture, Govt. of Sikkim; State Forest Department, H.P.; Indian Army; CSK HPKV, Palampur; individual farmers and others to cover more than 100 ha in various states. Nurseries of different bamboo species are being maintained at IHBT for mass multiplication and nearly 3.5 lakh plants of 12 varieties of edible bamboo were raised.

Proximate analysis of edible bamboo shoots of *Phyllostachys pubescens*, *D. asper*, *D. hamiltonii* and *Bambusa bambos* was carried out. The study revealed that these are good sources of dietary fibre and minerals .

Proximate analysis of edible bamboo shoots (%)

Sample	Moisture	Protein	Fat	Fibre	NDR	ADF	Lignin	Ash
Phyllostachys pubescens	92.06	3.70	0.39	1.29	2.70	2.15	0.57	0.66
Dendrocalamus asper	88.82	3.43	0.30	1.20	2.65	2.60	0.62	0.64
D. hamiltonii	91.06	3.40	0.29	1.50	3.10	2.91	0.67	0.68
Bambusa bambos	89.05	3.72	0.25	1.42	3.05	2.84	0.78	0.76

Mineral composition of edible bamboo shoots (mg/100g)

Sample	Cu	Na	K	P	Se	Mg	Ca	
Phyllostachys pubescens	0.19	4.00	459	55	0.8	3.0	13	
Dendrocalamus asper	0.25	4.10	503	59	0.7	4.5	11	
D. hamiltonii	0.29	4.80	533	61	0.8	3.9	15	
Bambusa bambos	0.15	3.50	521	65	1.1	3.5	12	

Designing, construction and testing of a portable charcoal kiln was completed for the benefit of bamboo planters, rural people and foresters. A demonstration was carried out to advocate the use of bamboos as an alternate to *Pinus* and *Quercus* spp. for charcoal making





The portable drum kiln

Bamboo charcoal produced at IHBT

Training	Date	No. of participants	Participants
Bamboo propagation and its management	13.05.2010	03	Dy. Director Horticulture, Kangra at Dharam-shala / PCDO-Palampur
Hardening of tissue culture raised plants	10.06.2010	11	B. Tech. students
Bamboo propagation methods	15.06.2010	21	Officials from Forest Division of Haryana, Training Circle Pinjore
Plant tissue culture & bamboo propagation	26.07.2010	30	DDM, NABARD, Jandpur, Shimla
Plant tissue culture & bamboo propagation	27.07.2010	30	AGM, NABARD, Hamirpur

Plant tissue culture & bamboo propagation	28.07.2010	30	NABARD, Una
Plant tissue culture & bamboo propagation	29.07.2010	29	DDM, NABARD, Kullu
Plant tissue culture & bamboo propagation	20.09.2010	05	Harayana Forest Deptt., Conservator of Forest, Development Circle, Haryana
Method of bamboo propagation	19.01.2011	40	State Forest Department, Forest Training Institute, Sunder Nagar, H.P.
Total		199	

Showcase of IHBT's exclusive rural sector technologies

IHBT participated in CSIR Technofest-2010 organized as part of an India International Trade Fair (IITF) during 14-27 November, 2010 at Pragati Maidan, New Delhi. The exhibition was organized to showcase CSIR's expertise in the field of Science & Technology through 15 theme pavilions, particularly on agriculture and floriculture. Rural technologies and products covering stevioside, mobile distillation unit, natural colours and dyes, medicinal and aromatic plants, mini distillation unit, floriculture, biofertilizer, tea wine and RTDs, bamboo charcoal and plant virus testing kits were displayed. Industry partners of IHBT such as M/s Andel Equipments Pvt. Ltd., Mohali and M/s Mahindra Shubhlabh Pvt. Ltd., Mohali also participated along with their products/technology. Several visitors, entrepreneurs and farmers visited the stalls. The showcased theme pavilions bagged a bronze medal.

IHBT exhibited its technologies and products in a four-day "Rural Technology Mela" organised by National Institute of Rural Development (NIRD) at its Rural Technology Park, Hyderabad during 2-5 February, 2011. The mela was organized to provide platform for technology developers, users and self help groups to take advantage of various technologies available in different parts of the country. IHBT's technologies on stevioside, natural colours and dyes, cultivation and extraction of essential oils, floriculture and value added tea products were appreciated by visitors. IHBT bagged the best stall award for displaying its innovative processes and products.





A two day demonstration-cum-workshop on rural technologies was organised by Central Mechanical Engineering Research Institute (CMERI), Durgapur and IHBT, Palampur during 18–19 September, 2010 at Doni-Polo Tea Estate, East Siang, Arunachal Pradesh (ArP). Its aim was to showcase the technologies to the farmers, NGO's and entrepreneurs of the state in collaboration with Tribal Development Foundation (TDF), Itanagar. IHBT's rural technologies on sustainable development and utilization of bioresources were showcased.





IHBT along with 5 other CSIR institutes exhibited its technologies in Agrovision 2011 from 4-7 March, 2011. More than 1000 farmers visited the CSIR stall and showed interest in commercial cultivation of stevia, damask rose, gerbera and gladiolus.






IHBT is providing technical assistance to IIIM Jammu on commercial floriculture. IHBT technologies and rural development activities were exhibited at an Exhibition and Flower Show-2011 organised by IIIM during March 13-14, 2011.



Monitoring of annual progress of CSIR- REWNET 800 projects

The third review meeting was organised for monitoring the annual progress of CSIR 800 Mission under the chairmanship of Dr. P.S. Ahuja, Director, IHBT Palampur, H.P. during 11-12 June, 2010 at IHBT. The investigators of 36 projects and the Cluster Director, Dr. P.G. Rao, and members Mr. A.K. Kundalia and Dr. A.K. Singh participated in this meeting at IHBT.





SUPPORT SERVICES

Engineering Service Unit

New facilities for regulatory research, computational biology, bioinformatics and food & nutraceuticals were created. Major construction works were completed for expanding the present laboratory infrastructure for microbiology, biochemistry and molecular biology.

Regulatory Research Centre (RRC)

The construction of the RRC spanning in a total area of 3334m² was completed in the current year. Besides housing animals such as mice, rats and rabbits, the centre has a state of the art facility for conducting regulatory research on bioactive molecules/products. The animal facility of the centre is registered under CPCSEA (No.1381/ac/10/CPCSEA) and approved for animal breeding and toxicological studies.



Studio for Computational Biology & Bioinformatics (SCBB)

The centre is equipped with bioinformatic tools for conducting research on Next Generation Sequencing, miRNAs and non-coding elements, epigenomics, regulomics and systems biology.

Food and Nutraceutical Laboratory

The laboratory was established for the development of plant based value added products and is well equipped with instruments for nutritional profiling and quality assessment of developed nutraceuticals/products.

Project Planning, Monitoring & Evaluation Cell

- Annual plan for 2011-2012 provided by the scientists was compiled and progress reports prepared by respective PIs of Supra Institutional, Network and Rural Development Projects were submitted to CSIR Hqs.
- Following services were launched into Intranet:
 - Online personal store inventory and EL/HPL information of staff

- Upload and display of notification in Hindi
- Designed a webpage for farmer support
- Monitored in-house projects
- Facilitated the monitoring of sponsored projects
- Conducted 44th and 45th Research Council Meetings on October 8-9, 2010 and March 11-12, 2011, respectively at IHBT, Palampur.
- Facilitated training of 58 students as winter and summer trainees in different divisions of the institute
- Furnished information on 25 cases under RTI Act
- Organized National Technology Day, IHBT Foundation Day, CSIR Foundation Day and National Science Day celebrations on behalf of the institute
- Three workshops were organized under DSIR sponsored project entitled "Technology and Innovation Management Centre, Palampur". The best practices on ornamentals, tea and MAPs was launched in the TIM website. Developed database on techno-management need of food, tea, herbal and floriculture industry.

Status of ongoing projects

Types of project	No. of project (s)
Inhouse	
MLP	24
OLP	9
STS	09
Supra Institutional	1
Network	5
Rural Development	9
Sponsored	
Government Agencies	61
Private Agencies	08

IHBT-Knowledge Resource Centre (IHBT-KRC)

IHBT-KRC continued to apprise scientific and technical staff of the institute and also other academia in and around Palampur (H.P.) by providing relevant knowledge resources and reference and referral service. Following were the major achievements:

- Collection of the centre was further enriched with addition of 185 scientific and technical books, subscription of 155 journals in print and 4000 plus online full text journals
- In-house databases and fulltext online journals under CSIR e-Journals Consortium were made available
- Scientific and technical staff were provided 256 books/journals on Inter Library Loan
- Databases of books/journals were updated with 4690 new additions
- Orientation on library resources and services were provided to 47 new users
- Library resources were consulted by more than 9729 visitors
- Routine services like document delivery, scanning, document setting, copying, printing, binding etc. were provided
- Compiled citation reports for 26 scientists of the institute and other authors on specific topics
- Facilitated the preparation and printing of IHBT annual report, different technical bulletins, brochures etc

Computer Cell

Network facilities were provided to scientific, technical and administative staff on more than 265 data nodes over the fiber backbone. Wi-fi and videoconferencing facility with a fleet of servers from HP, IBM, SUN were maintained. The internet facility through dedicated leased line was increased from 256 Kbps to 8 Mbps throughout the campus including hostels and staff residences. Network security hardware like Unified Threat Management Solutions, IDS and Anti-Virus on client server based model and SMTP spam/virus protection software etc, and its policies were made and deployed to protect IHBT resources centrally. The DNS (Domain Name Server), WEB, Email and Proxy servers on Linux were managed routinely.

The centre provided services to users in diagnosing problems related to network, computers and peripherals. Local Area Network was extended to the newly constructed Regulatory Research Centre.

jkt Hickxfr fof k la

पश्चिमी हिमालय क्षेत्र में आर्थिक महत्व की जैवसंपदा के आधार पर मूल्यवर्धित पौधों, उत्पादों तथा प्रक्रमण विधियों द्वारा औद्योगिक सामाजिक और पर्यावरणीय लाभ हेतु शोध एवं विकास सेवाएं प्रदान करने के लक्ष्य के साथ—साथ संस्थान भारत सरकार की राजभाषा नीति के कार्यान्वयन एवं हिंदी भाषा के माध्यम से विज्ञान के प्रचार—प्रसार में सतत् प्रयासरत है। इस दिशा में संस्थान ने अपने अनुसंधान एवं विकास से संबन्धित विविध आयामों पर हिंदी में संसाधन सामग्री भी तैयार करता है। राजभाषा हिंदी को बढ़ावा देने हेतु संस्थान कई प्रकार के कार्यक्रमों का भी आयोजन करता है। अपने शोध को आम लोगों, किसानों उद्यमियों तक पहुंचाने के लिए समाचार पत्रों, पत्रिकाओं, रेडियो, दूरदर्शन के माध्यम से राजभाषा हिन्दी में पहुंचाना भी संस्थान का लक्ष्य है। संस्थान ने जो कृषि तकनीकें विकसित की हैं उनको किसानों एवं उद्यमियों तक पहुंचाने के लिए न केवल प्रदेश अपितु अन्य राज्यों में भी प्रशिक्षण कार्यक्रम राजभाषा हिन्दी के माध्यम से किए जा रहे हैं। वर्ष 2010—11 की प्रमुख उपलब्धियां निम्न प्रकार से हैं:

~vlbZ-chVh l ahr* freighvlijylbu if=dk

संस्थान ने रजत जयंती वर्ष के उपलक्ष्य में एक ऑनलाइन तिमाही न्यूजलेटर शुरु करने का निर्णय लिया था इसी क्रम में अब तक इसके आठ अंक तैयार करके संस्थान की वेबसाइट में उपलब्ध है।

; fudlMvl\$ dH; \u00e4j fo'k ij if \u00e4kkkdk\u00e4Zlbyk

कम्प्यूटर पर कार्य करने के दौरान दिन—प्रतिदिन आने वाली किठनाइयों को दूर करने के लिए संस्थान ने दिनांक 23 .07. 2010 को राष्ट्रीय सूचना विज्ञान केन्द, भारत सरकार के साथ एक प्रशिक्षण कार्यशाला का आयोजन किया।

अपनी प्रस्तुति में श्री केवल कृष्ण, निदेशक (तकनीकी), राष्ट्रीय सूचना विज्ञान केन्द्र, भारत सरकार ने यूनिकोड को सक्रिय करने के बारे में क्रमबद्ध रूप से बताया। उन्होंने बताया कि अब हिंदी टाइपिंग जाने बिना भी हिंदी में टाइपिंग की जा सकती है, इसका उन्होंने व्यावहारिक प्रशिक्षण भी प्रदान किया। इसके अतिरिक्त उन्होंने श्रुतलेखन, अनुवाद सॉफ्टवेयर आदि के बारे में जानकारी दी।

if Kkk

वरिष्ठ अनुवादक श्री संजय कुमार ने राजभाषा विभाग द्वारा राष्ट्रीय सूचना विज्ञान केन्द्र के माध्यम से 9—11 अगस्त, 2010 के दौरान जयपुर में आयोजित किए गए प्रशिक्षण कार्यक्रम में प्रतिभागिता की।

yksifiz foKku yşku rHkizkku

संस्थान की ओर से इस अवधि में 5 लोकप्रिय विज्ञान लेख 'विज्ञान प्रगति,' 2 विश्व कृषि संचार तथा कुछ लेख दैनिक समाचार पत्रों में प्रकाशित हुए।

संस्थान के 2009—10 के वार्षिक प्रतिवेदन में प्रकाशन के लिए शोध एवं विकास गतिविधियों का हिन्दी अनुवाद एवं संपादन तथा अन्य सामग्री का संपादन, टंकण एवं संकलन किया। गुलाब की खेती की खेती विषय पर एक बुलेटिन भी प्रकाशित किया गया तथा पुराने बुलेटिनें को पुनः मुद्रित कराया गया।

nýn' Krok Z

वर्ष के दौरान 12 वार्ताएं दूरदर्शन के शिमला केन्द्र से कृषि दर्शन कार्यक्रम के अन्तर्गत प्रसारित हुईं।

fgmhfnol lelilg

संस्थान में हिन्दी दिवस समारोह—2010 दिनांक 14 सितम्बर 2010 से संस्थान परिसर में आयोजित किया गया। संस्थान के निदेशक डा. परमवीर सिंह आहुजा ने अपने संबोधन में संस्थान की गतिविधियों पर प्रकाश डाला तथा बताया कि कैसे संस्थान अपने शोध को सरल राजभाषा हिंदी में विभिन्न माध्यमों से जन—जन तक पहुंचाने का कार्य कर रहा है। उन्होंने वैज्ञानिकों तथा शोध छात्रों से आह्वान किया कि वे आने वाले समय में वैज्ञानिक उपलब्धियों को आम जनता तक पहुंचाने के लिए ज्यादा से ज्यादा हिन्दी विज्ञान लेख लोकप्रिय पत्रिकाओं एवं दैनिक समाचार पत्रों में प्रकाशित करें।

समारोह के मुख्य वक्ता हिमाचल प्रदेश कृषि विश्वविद्यालय, पालमपुर के कुलपित डॉ. एस. के. शर्मा ने 'कृषि जैविविधिता प्रबन्धन' पर संभाषण दिया। उन्होंने बताया कि भारत विश्व के जैविविधिता समृद्ध देशों में से एक है। विश्व में फसलों, पशुओं, मछलियों, कीटों आदि में जितनी विविधता इस देश में है उतनी किसी ओर देश में नहीं है। उन्होंने इस जैविविधता के सरंक्षण और प्रबन्धन पर बल दिया क्योंकि जलवायु परिवर्तन आदि समस्याओं से कई प्रकार की विविधता नष्ट हो चुकी है या होने की कगार पर है। अतः सामुहिक प्रयास करके ही इस जैविविधता को बचाया जा सकता है।

fp=dlj flioj dkvklatu

संस्थान भाषा कला व संस्कृति से संबन्धित कार्यक्रमों का आयोजन समय—समय पर करता रहता है। संस्थान ने 13—15 दिसम्बर, 2010 को हिमाचल कला संस्कृति भाषा अकादमी से साथ मिलकर एक चित्रकार शिविर आयोजन किया। शिविर का उद्घाटन करते हुए संस्थान के निदेशक डॉ. परमवीर सिंह आहूजा ने कहा कि किसी भी संस्थान और राष्ट्र की पहचान भाषा, कला एवं संस्कृति के माध्यम से होती है और विज्ञान और कला में आपसी गहरा संबन्ध है। अकादमी के सचिव डॉ. तुलसी रमण ने कहा कि चित्रकला, कविता और संगीत के माध्यम से समाज का वास्तविक सत्य व्यक्त होता है। इनसे व्यक्ति—मानस का परिष्कार होकर सुसंस्कृत समाज बनता है और फिर सांस्कृतिक राष्ट्र का निर्माण होता है।


उद्घाटन सत्र में चित्रकार एवं कला समीक्षक श्री विजय शर्मा ने पहाड़ी चित्रकला के ऐतिहासिक एवं सौंदर्यबोधपरक महत्त्व पर प्रकाश डाला। कलाकार सुरजीत सिंह ने सुझाव दिया कि इस तरह के संस्थानों को कला समृद्ध करने के लिए विभिन्न विधाओं से जोड़ना चाहिए। उल्लेखनीय है कि इस त्रिदिवसीय 'शिविर' में पहाड़ी चित्रकला के दो गुरु कलाकार ओम सुजानपुरी और विजय शर्मा के अतिरिक्त मार्डन आर्ट के विरुष्ठ कलाकार सुरजीत सिंह, चमन शर्मा तथा शर्मीला शर्मा के अतिरिक्त दो युवा चित्रकार नेहा शर्मा तथा इसरो देवी भी शामिल हुए।

l lådird 1 á kvladkvk ktu

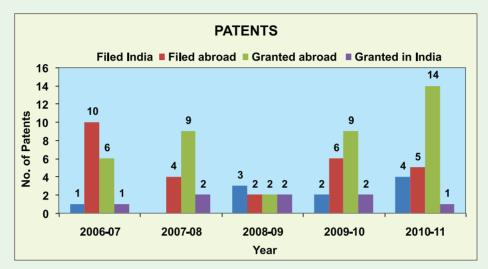
संस्थान ने स्टीविया और फर्न पर आयोजित अन्तर्राष्ट्रीय संगोष्ठियों एवं शांति स्वरुप भटनागर स्मारक टूर्नामेंट के दौरान चौधरी सरवन कुमार हि.प्र. कृषि विश्वविद्यालय के छात्रों व संस्थान के रिसर्च स्कॉलर एवं कर्मियों के परिवार के सदस्यों के सहयोग से सांस्कृतिक संध्याओं का आयोजन किया।

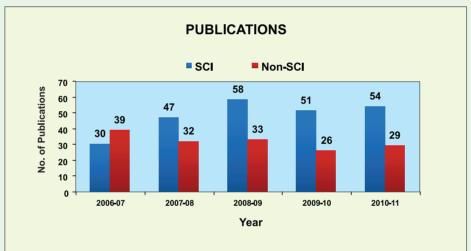
vŲ fofo/kdkZ

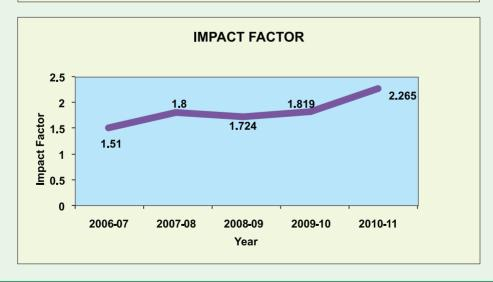
संस्थान द्वारा किये जा रहे शोध कार्यों को आम जनता तक पहुंचाने के उद्देश्य से समाचार पत्रों में विभिन्न लेख प्रकाशित किए गये। इसके साथ ही संस्थान द्वारा आयोजित किए जाने वाले विभिन्न समारोहों जैसे सतर्कता जागरुकता सप्ताह, कौमी एकता सप्ताह, सद्भावना दिवस, कार्यशालाओं के आयोजनों, निमंत्रण पत्र, विज्ञापन, प्रेस नोट आदि को तैयार करने में भी अनुभाग ने सक्रिय योगदान दिया। संस्थान के प्रशासन के स्थापना एंव सामान्य अनुभागों के कार्यों में भी अनुभाग सहयोग करता है।



PATENTS, PUBLICATIONS, HUMAN RESOURCE DEVELOPMENT AND PUBLICITY







PATENTS FILED

INDIA

Bikram Singh, Suvro Chatterjee, Neeraj Kumar and Upendra Sharma, Benzothiazole substituted phthalimide angiogenesis inhibitors, 00NRF512011 dated 16/3/2011.

Harsh Pratap Singh, Kapil Sharma and Brajinder Singh, A simple and eco-friendly process for the production of highly enriched tea gallates from tender parts of tea plant, 0106NF2008/IN dated 18/05/2010.

Vijai Kant Agnihotri, Bikram Singh, Garikapati Dyva Kiran Babu, Gopi Chand and Rakesh Deosharan Singh, Process for development of value added fragranced products from *Curcuma aromatica* essential oil, 0055NF2011/IN dated 29/3/2011.

ABROAD

Karnika Thakur and **Gopaljee Jha**, A universal fungal pathogen detection system, 0169NF2009/WO dated 15/02/2011.

Pardeep Kumar Bhardwaj, Arun Kumar, Amit Kishore, Sanjay Ghawana, Arti Rani, Kashmir Singh, Harsharan Singh, Ravi Shankar Singh, Hitesh Kumar, Payal Sood, Som Dutt, Sanjay Kumar and Paramvir Singh Ahuja, A method for cloning functional gene of copper/zinc superoxide dismutases using oligonucleotide primers, 0035NF2008/US dated 30/09/2010.

Pardeep Kumar Bhardwaj, Arun Kumar, Amit Kishore, Sanjay Ghawana, Arti Rani, Kashmir Singh, Harsharan Singh, Ravi Shankar Singh, Hitesh Kumar, Payal Sood, Som Dutt, Sanjay Kumar and Paramvir Singh Ahuja, A method for cloning functional gene of copper/zinc superoxide dismutases using oligonucleotide primers, 0035NF2008/EP dated 11/10/2010.

Sanjay Kumar, Lakhmir Lal and **Paramvir Singh Ahuja**, Cloning of novel gene sequences expressed and repressed during winter dormancy in the apical buds of tea (*Camellia sinensis* L. (o.) Kuntze) bush, 0095NF2001/US dated 22/12/2010.

PATENTS GRANTED

INDIA

Garikapati Dyva Kiran Babu, Paramvir Singh Ahuja, Vijay Kumar Kaul and Virendra Singh, A simple convenient, portable mini distillation apparatus for the production of essential oils, 242408 dated 25/08/2010.

ABROAD

Arun Kumar Sinha, Anuj Sharma, Anand Swaroop and **Vinod Kumar**, A green process for the preparation of substituted cinnamic esters with trans-selectivity, USA 7741508 dated 22/06/2010.

Arun Kumar Sinha, Vinod Kumar and **Anuj Sharma**, Microwave induced one pot process for the preparation of arylethenes, USA 7759527 dated 20/07/2010.

Indra Sandal, Ajay Kaundal, Amita Bhattacharya, Srigiripuram Desikachar Ravindranath, Ashu Gulati and Paramvir Singh Ahuja, Substitute of acetosyringone- a thermolabile caffeine fraction of tea leaves, USA 7879371 dated 01/02/2011.

Indra Sandal, Ajay Kaundal, Amita Bhattacharya, Srigiripuram Desikachar Ravindranath, Ashu Gulati and Paramvir Singh Ahuja, Substitute of acetosyringone- a thermolabile caffeine fraction of tea leaves, Sri Lanka 13487 dated 31/8/2010.

Indra Sandal, Amita Bhattacharya and **Paramvir Singh Ahuja**, A method for biolistic mediated genetic transformation of tea (*Camellia sinensis* (L.) O. Kuntze) using leaf explants, Kenya KE388 dated 03/06/2010.

Indra Sandal, Amita Bhattacharya and Paramvir Singh Ahuja, A method for biolistic mediated genetic transformation of tea (*Camellia sinensis* (L.) O. Kuntze) using leaf explants, Sri Lanka 13416 dated 12/08/2010.

Lakhmir Singh, Vipin Hallan and **Aijaz Azghar Zaidi**, Development of diagnostic kit for the detection of Chrysanthemum Virus B, Sri Lanka 14730 dated 26/05/2010.

Lakhmir Singh, Vipin Hallan and **Aijaz Azghar Zaidi**, Development of diagnostic kit for the detection of Chrysanthemum Virus B, USA 7803526 dated 28/09/2010.

Preeti Sharma, Sanjay Kumar and **Paramvir Singh Ahuja**, Cloning of novel genes modulated under drought stress conditions in tea [Camellia sinensis (L.) O. Kuntze]. Sri Lanka 13490 (29/10/2010)

Preeti Sharma, Sanjay Kumar and **Paramvir Singh Ahuja**, Polyuncleotide from a novel gene from drought stress tolerant tea plant. US patent 7718788 (18/05/2010)

Pardeep Kumar Bhardwaj, Rashmita Sahoo, Sanjay Kumar and Paramvir Singh Ahuja, Superoxide dismutase (SOD) gene and a method of identifying and cloning there of, USA 7888088 dated 15/02/2011.

Sanjay Kumar and **Dheeraj Vyas**, Gel processing and transfer device, USA 7749369 dated 06/07/2010.

Sanjay Kumar, Preeti Sharma and Paramvir Singh Ahuja, Cloning of 3 novel genes modulated under drought stress conditions in tea (*Camellia sinensis* (L) O. Kuntz), Sri Lanka 13490 dated 29/10/2010.

Saurabh Kulshreshtha, Vipin Hallan, Gaurav Raikhy and Aijaz Azghar Zaidi, Development of diagnostic kit against the recombinant coat protein of *Prunus necrotic ringspot virus*, 2398884 dated 10/09/2010.

Srigiripuram Desikachar Ravindranath, Garikapati Dyva Kiran Babu, Arindam Kar and Pankaj Kumar, A mobile tea shoot preconditioning device for withering during black tea manufacture, China ZL20051010967.7X dated 29/09/2010.

RESEARCH PAPERS

Ayman OF, Kumar Y, Hallan V and **Zaidi AA** (2010) Molecular characterization of the phytoplasmas associated with toon trees and periwinkle in India. *Journal of General Plant Pathology* **76:** 351–354.

Bafana A, Dutt S, Kumar A, Kumar S and **Ahuja PS** (2011) The basic and applied aspects of superoxide dismutase. *Journal of Molecular Catalysis B: Enzymatic* **68**: 129–138.

Bafana A, Dutt S, Kumar S and **Ahuja PS** (2011) Superoxide dismutase: an industrial perspective. *Critical Reviews in Biotechnology* **31**: 65–76.

Bani S, Pandey A, Agnihotri VK, Pathania V and Singh B (2011) Selective Th2 upregulation by *Crocus sativus*: A neutraceutical spice. *Evidence-Based Complementary and Alternative Medicine* DOI:10.1155/2010/639862.

Bhardwaj PK, Ahuja PS and **Kumar S** (2010) Characterization of gene expression of *QM* from *Caragana jubata*, a plant species that grows under extreme cold. *Molecular Biology Reports* **37**: 1003–1010.

Bhatia A, **Arora S**, **Singh B** and **Nagpal A** (2010) Evaluation of *in vitro* antimutagenic activity of *Hypericum perforatum* Linn. in ames assay. *Pharmacologyonline* 1: 167–175.

Bhatia A, Arora S, Singh B, Kaur G and Nagpal A (2010) Anticancer potential of Himalayan plants. *Phytochemistry Review*. DOI 10.1007/s11101-010-9202-0.

Bhattacharya A, Sood P and **Citovsky V** (2010) The roles of plant phenolics in defence and communication during *Agrobacterium* and *Rhizobium* infection. *Molecular Plant Pathology* **11(5)**: 705–719.

Bhatti S and **Jha G** (2010) Current trends and future prospects of biotechnological interventions through tissue culture in apple. *Plant Cell Reports* **29:** 1215–1225.

Chawla A, Kumar A, Rajkumar S, Singh RD, Thukral AK and Ahuja PS (2010) Correlation of multispectral satellite data with plant species diversity *vis-à-vis soil* characteristics in a landscape of western Himalayan region, India. *Applied Remote Sensing Journal* 1(1): 1-13.

Chorell E, Bentsson C, Thomas S-LB, Das P, Uvell H, Sinha AK, Pinkner JS, Hultgren SJ and Almqvist F (2011) Synthesis and application of a bromomethyl substituted scaffold to be used for efficient optimization of antivirulence activity. *European Journal of Medicinal Chemistry* 46 (4): 1103-1116.

Das P, Sharma D, Shil AK and **Kumari A** (2011) Solid-supported palladium nano and microparticles: an efficient heterogeneous catalyst for ligand-free Suzuki–Miyaura cross coupling reaction. *Tetrahedron Letters* **52**: 1176–1178.

Ghawana S, Paul A, Kumar H, Kumar A, Singh H, Bhardwaj PK, Rani A, Singh RS, Raizada J, Singh K and Kumar S (2011) An RNA isolation system for plant tissues rich in secondary metabolites. *BMC Research Notes* **4:8**5 (DOI:10.1186/1756-0500-4-85).

Gill T, Dogra V, Kumar S, Ahuja PS and Sreenivasulu Y (2011) Protein dynamics in *Arabidopsis* seeds over expressing *Potentilla* superoxide dismutase during germination under copper stress. *Journal of Plant Research* (DOI 10.1007/s10265-011-0421-2).

Gill T, Kumar S, Ahuja PS and Sreenivasulu Y (2010) Over-expression of *Potentilla* superoxide dismutase improves salt stress tolerance during germination and growth in *Arabidopsis thaliana*. *Journal of Plant Genetics and Transgenics* 1: 6–10.

Gopichand, **Singh RD**, **Meena RL** and **Brij Lal** (2011) Effect of plant growth regulators on sprouting and biomass production of *Tylophora asthmatica* L. in mid hills of Himalaya. *The Indian Forester* **137**: 255–260.

Gopichand, Singh RD, Meena RL, Singh KN and Kumar A (2010) Effect of plant growth regulators on germination of seed of *Rheum australe* D. Don. *The Indian Forester* **136**: 1503–1507.

Gulati A, Vyas P, Sharma N, Sood S, Rahi P, Pathania V and Prasad R (2010) Production of organic acids and plant growth promotion as a function of phosphate solubilization by *Acinetobacter rhizosphaerae* from the cold deserts of the trans-Himalayas. *Achives of Microbiology* **192**: 975–983.

Gupta M, Dohroo NP, Gangta V and **Shanmugam V** (2010) Effect of biocontrol agents on rhizome disease and growth parameters of ginger. *Indian Phytopathology* **63(4):** 438-441.

Heikham R and **Shankar R** (2010) Flanking region sequence information to refine miRNA target prediction. *Journal of Biosciences* **35**: 105–18.

Hossain MM, Khan SN, Sharma M, Pathak P, Hallan V and Zaidi AA (2009) Cymbidium moasic potexvirus and Odontoglossum ringspot tobamovirus: Major threat to orchid industry. Journal of the Orchid Society of India 23 (1&2): 20–24.

Jaitak V, Kaul VK, Himlata, Kumar N, Singh B, Dhar J and **Sharma OP** (2010) New hopane triterpenes and antioxidant constituents from *Potentilla fulgens. Natural Product Communication* **5(10)**: 1561–1566.

Jaryan V, Uniyal SK, Gopichand, Singh RD, Brij Lal, Kumar A and Sharma V (2010) Role of traditional conservation practice: highlighting the importance of Shivbari sacred grove in biodiversity conservation. *The Environmentalist* 30:101-110.

Kamunya SM, Wachira FN, Pathak RS, Korir R, Sharma V, Kumar R, Bhardwaj P, Chalo R, Ahuja PS and Sharma RK (2010) Genomic mapping and testing for quantitative trait loci in tea (Camellia sinensis (L.) O. Kuntze). Tree Genetics & Genomes 6: 915–929.

Kasana RC (2010) Protease from psychrotrophs: an overview. *Critical Reviews in Microbiology* **36(2):**134-45.

Kasana RC and **Gulati A** (2011) Cellulases from psychrophilic microorganisms: A review. *Journal of Basic Microbiology* (DOI: 10.1002/jobm.201000385).

Kaur R, Sharma U, Singh B and **Aror**a **S** (2011) Antimutagenic and antioxidant characteristics of *Chukrasia tabularis* A. Juss. extracts. *International Journal of Toxicology* **30(1)**: 21–34.

Kawoosa T, Singh H, Kumar A, Sharma SK, Devi K, Dutt S, Vats SK, Sharma M, Ahuja PS and **Kumar S** (2010) Light and temperature regulated terpene biosynthesis: hepatoprotective monoterpene picroside accumulation in *Picrorhiza kurrooa. Functional and Integrative Genomics.* **10:** 393–404.

Khattar JIS, Singh DP, Jindal N, Kaur N, Singh Y, Rahi, P and Gulati A (2010) Isolation and characterization of exopolysaccharides produced by the *Cyanobacterium limnothrixredekei* PUPCCC 116. *Applied Biochemistry and Biotechnology* **162**: 1327–1338.

Kumar A, Meenakshi, Uniyal SK, Brij Lal, Chawla A, Rajkumar S and Ahuja PS (2010) "HimFlorIS"-An information system for flora in Himachal Pradesh, India. Current Science 99(1): 98-101.

Kumar R and **Sharma S** (2010) Allometric model for non destructive leaf area estimation in clary sage (*Salvia sclarea L.*). *Photosynthetica* **48 (2)**: 313–316.

Kumar R, Mohanakrishnan D, Sharma A, Kaushik NK, Kalia K, Sinha AK and Sahal D (2010) Reinvestigation of structure activity relationship of methoxylated chalcones as antimalarials: Synthesis and evaluation of 2,4,5-trimethoxy substituted patterns as lead candidates derived from abundantly available natural β -asarone. European Journal of Medicinal Chemistry 45: 5292–5301.

Kumar R, Ramesh K, Singh RD and **Prasad R** (2010) Modulation of wild marigold (*Tagetes minuta L.*) phenophases towards the varying temperature regimes-a field study. *Journal of Agrometeorology* **12(2)**: 234–240.

Kumar R, Sharma N, Sharma N, Sharma A and **Sinha AK** (2011) Metal-free activation of H_2O_2 by synergic effect of ionic liquid and microwave: Chemoselective oxidation of benzylic alcohols to carbonyls and unexpected formation of anthraquinone in aqueous condition. *Molecular Diversity* (DOI: 10.1007/s11030-010-9292-z).

Kumar R, Sharma P, Shard A, Tewary DK, Nadda G and Sinha AK (2011) Chalcones as promising pesticidal agents against diamondback moth (*Plutella xylostella*): microwave-assisted synthesis and structure-activity relationship. *Medicinal Chemistry Research* (DOI: 10.1007/s00044-011-9602-8).

Kumar V, Yadav SC and **Yadav SK** (2010) *Syzygium cumini* leaf and seed extract mediated biosynthesis of silver nanoparticles and their characterization. *Journal of Chemical Technology and Biotechnology* **85**: 1301–1309.

Kumar Y, Bhardwaj P, Hallan V and **Zaidi AA** (2010) Detection and characterization of *Ageratum enation virus* and a nanovirus-like satellite DNA1 from zinnia causing leaf curl symptoms in India. *Journal of General Plant Pathology* **76:** 395–398.

Kumari A and **Yadav SK** (2011) Cellular interactions of therapeutically delivered nanoparticles. Expert Opinion on Drug Delivery 8: 141–151.

Kumari A, Brij Lal and **Fraser-Jenkins CR** (2010) *Microlepia setosa* (Sm.) Alston - a new generic record in the pteridophyte flora of Himachal Pradesh, India. *Indian Fern Journal* **27**: 376-382.

Kumari A, Om Parkash, Kumar A, Uniyal SK, Gopichand, Brij Lal and Singh RD (2010) Ferns and fern allies of IHBT Campus, Palampur, Himachal Pradesh. *Indian Fern Journal* 27: 53-64.

Kumari A, Pakade YB, Singh B, Yadav SK and Yadav SC (2010) Development of biodegradable nanoparticles for delivery of quercetin. *Colloid and Surface Chemistry B: Biointerfaces* **80**: 184–192.

Kumari A, Yadav SK, Pakade YB, Kumar V, Singh B, Chaudhary A and Yadav SC (2011) Nanoencapsulation and characterization of *Albizia chinensis* isolated antioxidant quercitrin on PLA nanoparticles. *Colloids and Surfaces B: Biointerfaces* 82: 224–232.

Kushwaha R, Chanda S, Ogra RK and **Bhattacharya A** (2010) Cryopreservation criteria of *Podophyllum hexandrum* and *Aconitum heterophyllum* seeds based on storage behavior. *Seed Technology* **32(2)**: 117–127.

Kushwaha R, Bhattacharya A, Singh B and **Singh RD** (2010) Factors affecting podophyllotoxin yield in the *ex situ* grown plants of *Podophyllum hexandrum*, an endangered alpine native of western Himalaya. *Journal of Natural Medicine* (DOI: 10.1007/s11418-011-0541-y).

Mahinghara BK, Singh AK, Hallan V, Raja Ram and Zaidi AA (2010) Analysis of coat protein gene & untranslated region of *Cucumber mosaic virus* isolate infecting various *Lilium* species and hybrids: association of the isolate infecting Asiatic hybrid lily with subgroup II. *Archives of Phytopathology and Plant Protection* 43: 826–848.

Maitra-Pati A, Sud RK, Singh S and Ahuja PS (2010) Management problems and need of North-Western Tea Industry of India. *International Journal of Tropical Agriculture* **28(3-4)**: 357–361.

Malik S, Sharma N, Sharma UK, Singh NP, Shashi Bhushan, Sharma M, Sinha AK and Ahuja PS (2010) Qualitative and quantitative analysis of anthraquinone derivatives in rhizomes of tissue culture raised plants of *Rheum emodi* Wall. *Journal of Plant Physiology* **167**: 749–756.

Mamta, Rahi P, Pathania V, Gulati A, Singh B, Bhanwara RK and Tewari R (2010) Stimulatory effect of phosphate solubilizing bacteria on plant-growth, stevioside and rebaudioside-A contents of *Stevia rebaudiana* Bertoni. *Applied Soil Ecology* APSOIL-1436.

Mamta, Rahi P, Pathania V, Gulati A, Singh B, Bhanwara RK and Tewari R (2010) Comparative efficiency of phosphate solubilizing bacteria under greenhouse conditions for promoting growth and aloin-A content of *Aloe barbadensis*. *Archives of Agronomy and Soil Science* (DOI: 10.1080/03650340.2010.522574).

Mann TS, Kiran Babu GD, Guleria S and **Singh B** (2011) Production of *Eucalyptus cinerea* oil by hydrodistillation and supercritical carbon dioxide extraction techniques: A comparative study. *Natural Product Communications* **6(1)**: 107–110.

Negi A, Rana T, Kumar Y, Raja Ram, Hallan V and Zaidi AA (2010) Analysis of the coat protein gene of Indian strain of Apple stem grooving virus. Journal of Plant Biochemistry and Biotechnology 19(1): 91-94.

Noorani MS, Awasthi P, Singh RM, Raja Ram, Sharma MP, Singh SR, Ahmed N, Hallan V and Zaidi AA (2010) Complete nucleotide sequence of *Cherry virus A* (CVA) infecting sweet cherry in India. *Archives of Virology* **155(12):** 2079–2082.

Om Prakash and **Sood A** (2009) Nursery raisising and management of an exotic edible bamboo *Phyllostachys pubescens* Mazel ex H. de Lehaie (Moso Bamboo). *Indian Forester* **135:** 349–353.

Pakade YB and **Tewary DK** (2010) Application and development of single-drop microextraction for the analysis of pesticide residue in different matrices. *Journal of Separation Science* **33**: 3683–3691.

Pakade YB, Kumari A, Singh S, Sharma R and **Tewary DK** (2010) Metal in herbal drugs from Himalayan region. *Bulletin of Environmental Contamination and Toxicology* **86**: 133–136.

Rajkumar S and **Ahuja PS** (2010) Developmental adaptation of leaves in *Podophyllum hexandrum* for effective pollination and dispersal. *Current Science* **99(11)**: 1518–1519.

Rajkumar S, Karthigeyan S, Sud RK, Rajkumar R, Muraleedharan N, Das SC, Hazarika M and Ahuja PS (2010) Genetic diversity of Indian tea (*Camellia sinensis* (L.) Kuntze) germplasm detected using morphological characteristics. *Journal Cell and Plant Science* 1(1): 13–22.

Rana T, Chandel V, Hallan V and Zaidi AA (2011) Expression of recombinant Apple chlorotic leaf spot virus coat protein in heterologous system: production and use in immunodiagnosis. Journal of Plant Biochemistry and Biotechchnology 20: 138–141.

Rana T, Chandel V, Kumar Y, Raja Ram, Hallan V and Zaidi AA (2010) Molecular variability analyses of *Apple chlorotic leaf spot virus* capsid protein. *Journal of Biosciences* **35:** 605–615.

Rana T, Chandel V, Kumar Y, Raja Ram, Hallan V and Zaidi AA (2010) Analysis of molecular variability of the capsid protein of *Apple chlorotic leaf spot virus*. *PETRIA-Giornale di Pathologia delle Piante* **20(2)**: 309–310.

Saini R, Guleria S, KaulVK, Brij Lal, Kiran Babu GD and **Singh B** (2010) Comparative studies of volatile constituents of *Elsholtzia fruiticosa* head space analysis. *Natural Product Communication* **5(4)**: 641–644.

Shankar R (2010) The Bioinformatics of next generation sequencing: a meeting report. *Journal of Molecular Cell Biology* (DOI:10.1093/jmcb/mjq024).

Shanmugam V and **Kanoujia N** (2011) Biological management of vascular wilt of tomato caused by *Fusarium oxysporum* f.sp. *lycopersici* by plant growth- promoting mixture. *Bio Control* **57**, 85-93.

Shanmugam V, Kanoujia N, Singh MK, Singh S and **Prasad R** (2011) Biocontrol of vascular wilt and corm rot of gladiolus caused by *Fusarium oxysporum* f.sp. *gladioli* using plant growth promoting rhizobacterial mixture. *Crop Protection* **30**: 807–813.

Shanmugam V, Ronen M, Shalaby S, Larkov O, Rachamim Y, Hadar R, Rose MS, Carmeli S, Horwitz BA and Lev S (2010) The fungal pathogen *Cochliobolus heterostrophus* responds to maize phenolics: novel small molecule signals in a plant-fungal interaction. *Cellular Microbiology* 12:1421-1434.

Shanmugam V, Verma R, Rajkumar S and **Naruka DS** (2011). Bacterial diversity and soil enzyme activity in diseased and disease free apple rhizosphere soils. *Annals of Microbiology* (DOI:10.1007/s13213-010-0193-2).

Sharma A, Sharma N, Kumar R, Shard A and **Sinha AK** (2010) Direct olefination of benzaldehydes into hydroxy functionalized oligo (p-phenylenevinylene)s via Pd-catalyzed heterodomino Knoevenagel-decarboxylation-Heck sequence and its application for fluoride sensing pi-conjugated units. *Chemical Communications* **46**: 3283–3285.

Sharma D, Nagpal A, Pakade YB and **Katnoria JK** (2010) Analytical methods for estimation of organophosphorus pesticide residues in fruits and vegetables: A Review. *Talanta* **82**: 1077–1089.

Sharma N, Sharma UK, Salwan R, Kasana RC and Sinha AK (2011) A synergic blend of newly isolated *Pseudomonas mandelli* 4 KJLPB5 and [hmim]Br for chemoselective aryl alcohol oxidation in H_2O_2 : synthesis of aryl ketone or aldehydes via sequential dehydration-oxidative C=C cleavage. *Catalysis Letters* (DOI: 10.1007/s10562-010-0542-6).

Sharma N, **Sharma A**, **Kumar R**, **Shard A** and **Sinha AK** (2010) One-pot two-step oxidative cleavage of 1, 2-arylalkenes to aryl ketones instead of arylaldehydes in an aqueous medium: a complementary approach to ozonolysis. *European Journal of Organic Chemistry* 6025–6032.

Sharma PK, Chauhan NS, Brij Lal, Husaini AM, Teixeira da Silva JA and Punam (2010) Conservation of phytodiversity of parvati valley in northwestern Himalayas of Himachal Pradesh-India. *Medicinal and Aromatic Plant Science and Biotechnology* (Medicinal Plants of the Himalayas: Advances and Insights, Special Issue) **4(1)**: 47-63.

Sharma RK, Negi MS, Sharma S, Bhardwaj P, Kumar R, Bhattachrya E, Tripathi SB, Vijayan D, Baruah AR, Das SC, Bera B, Rajkumar R, Thomas J, Sud RK, Muraleedharan N, Hazarika M, Lakshmikumaran M, Raina SN and Ahuja PS (2010) AFLP-based genetic diversity assessment of commercially important tea germplasm in India. *Biochemical Genetics* 48: 549–564.

Sharma U, Bala M, Kumar N, Kumar P, Singh B, Rampal G and Arora S (2010) Antimutagenic extract from *Tinospora cordifolia* and its chemical composition. *Journal of Medicinal Plants Research* **4(24)**: 2488–2494.

Sharma U, Bhandari P, Kumar N and **Singh B** (2010) Simultaneous determination of ten sugars in *Tinospora cordifolia* by ultrasonic assisted extraction and HPLC-ELSD method. *Chromatographia* **71**: 633–638.

Sharma U, Kumar P, Kumar N and **Singh B** (2010) Recent advances in the chemistry of phthalimide analogues and their therapeutic potential. *Mini Review in Medicinal Chemistry* **10**: 678–704.

Sharma U, Kumar P, Kumar N, Kumar V and **Singh B** (2010) Highly chemo-and region-selective nitro reduction by using a new catalytic system. *Advanced Synthesis and Catalysis* **352**: 1834-1840.

Sharma V, Joshi R and **Gulati A** (2011) Seasonal clonal variations and effects of stresses on quality chemicals and prephenate dehydratase enzyme activity in tea (*Camellia sinensis*). *European Food Research and Technology* **232**: 307–317.

Singh D, **Singh B** and **Goel RK** (2011) Traditional uses, phytochemistry and pharmacology of *Ficus religiosa*: A review. *Journal of Ethnopharmacology* **134**: 565–583.

Singh D, Pathania M, Raja Ram, Zaidi A A and **Verma N** (2010) Screening of chrysanthemum cultivars for Chrysanthemum stunt viroid in an Indian scenario. *Archives of Phytopathology and Plant Protection* **43:** 1517–1523.

Singh DP, Khattar JIS, Nadda J, Singh Y, Garg A, Kaur N and **Gulati A** (2011) Chlorpyrifos degradation by the cyanobacterium *Synechocystis* sp. strain PUPCCC 64. *Environmental Science and Pollution Research* (DOI: 10.1007/s11356-011-0472-x).

Singh H, Gahlan P, Dutt S, Ahuja PS and **Kumar S** (2011) Why uproot *Picrorhiza kurrooa*, an endangered medicinal herb? *Current Science* **100**: 1055–1059.

Singh L, Hallan V, Raja Ram and **Zaidi AA** (2011) Expression of recombinant *Chrysanthemum virus B* coat protein for raising polyclonal antisera. *Plant Biochemistry and Biotechnology* **20:** 96-101.

Singh RD, Gopichand, Meena RL, Sharma B, Singh B, Kaul VK and **Ahuja PS** (2010) Seasonal variation of bioactive components in *Valeriana jatamansi* from Himachal Pradesh, India. *Industrial Crops and Products* **32**: 292–296.

Singh RS, Gara RK, Bhardwaj PK, Malik S, Kumar R, Sharma M, Ahuja PS and Kumar S (2010) Expression of 3-hydroxy-3-methylglutaryl-CoA reductase, p-hydroxybenzoate-m-geranyltransferase and genes of phenylpropanoid pathway exhibits positive correlation with shikonins content in arnebia [Arnebia euchroma (Royle) Johnston]. BMC Molecular Biology 11: 88. (DOI:10.1186/1471-2199-11-88).

Singh S, Dhyani D and **Ahuja PS** (2011) Apomixis in plants—embryology, genetics and molecular basis. *Journal of Cell and Plant Sciences* **2**: 24–31.

Singh S, Dhyani D and **Kumar A** (2011) Expression of floral fasciation in gamma-ray induced *Gerbera jamesonii* mutants. *Journal of Cell and Plant Sciences* **2(2)**: 7–11.

Singh S, Singh MK and **Kumar S** (2010) Economics of alstroemeria cultivation under polyhouse conditions in Himachal Pradesh. *International Journal of Tropical Agriculture* **28(3-4)**: 509–511.

Singh SK, **Gopichand**, **Ahuja PS** and **Rajkumar S** (2010) Estimation of genetic diversity in *Ginkgo biloba* trees from northwestern India using AFLP and micro satellite markers. *Journal of Plant Genetics & Transgenics* **1(1)**: 16–20.

Singh, MK and **Kumar S** (2010) Effect of NPK on growth flowering of cut flower rose (*Rosa hybrida*) under polyhouse conditions. *Environment and Ecology* **28(3)**: 1498–1501.

Sondhi N, Bhardwaj R, Kaur S, Chandel M, Kumar N and Singh B (2010) Inhibition of H_2O_2 -induced DNA damage in single cell gel electrophoresis assay (comet assay) by castasterone isolated from leaves of *Centella asiatica*. *Health* **2(6)**: 595–602.

Sood P, Bhattacharya A and **Sood A** (2011) Problems and possibilities of monocot transformation —An overview. *Biologia Plantarum* **55(1)**: 1–15.

SreenivasuluY, Rana B, Chanda SK and **Ahuja PS** (2010) Development of female gametophyte in *Podophyllum hexandrum* Royle – an important medicinal herb. *Journal of Biology and Life Sciences* **1:**16–21.

Tiwari JK, Poonam, Sarkar D, Pandey SK, Jai Gopal and **Rajkumar S** (2010) Molecular and morphological characterization of somatic hybrids between *Solanum tuberosum* L. and S. etuberosum Lindl. Plant Cell Tissue and Organ Culture **103(2)**: 175–187.

Uniyal SK and **Kumar A** (2011) Charcoal making: going green with black. *Current Science* **100(1)**: 9.

Uniyal SK, **Om Parkash** and **Singh RD** (2010) Spatial redistribution of *Soliva anthemifolia* (Juss) R. Br.: possible manifestation of changing climate. *Current Science* **99(7)**: 898–899.

Walia Y, Kumar Y, Rana T, Raja Ram, Hallan V and Zaidi AA (2010) Variability assessment and construction of infectious clone of Indian Apple scar skin viroid. *Julius Kühn Archiv* 427: 96-100.

Vyas P, Joshi R, Sharma KC, Rahi P, Gulati A and **Gulati A** (2010) Cold-adapted and rhizosphere-competent strain of *Rahnella* sp. with broad-spectrum plant growth-promotion potential. *Journal of Microbiology and Biotechnology* **20(12)**: 1724–1734.

Yadav AK, Singh S, Dhyani D and Ahuja PS (2011) A review on the improvement of Stevia [Stevia rebaudiana (Bertoni)]. Canadian Journal of Plant Science 91(1): 1-27.

Yadav SC, Kumari A and **Yadav R** (2011) Development of peptide and protein nanotherapeutics by nanoencapsulation and nanobioconjugation. *Peptides* **32(1)**: 173–187.

Yadav SC, Yadav SK, Sood A, Sharma M and Singh B (2011) Development of antidiabetic nanomedicine from stevioside. *Journal of Biomedical Nanotechnology* **7(1)**: 54–55.

Zaidi AA, Hallan V, Rana T, Raikhy G and Raja Ram (2009) Viruses in ornamental crops and their management: an Indian scenario. *Journal of Ornamental Horticulture* **12(3):** 147-166.

yklfiz foklu y{k

inhkdali एवं **600e fl g** (2010) एस्कूलस इंडिका, विज्ञान प्रगति, जुलाई, पृष्ट 47–481

ifinj dl एवं **600e fl g** (2010) जिंकगो बाईलोबा विज्ञान प्रगति, अगस्त, पृष्ट 33-34।

flg, ed\$la; dqlj एवं jlkkjle (2010) आर्कषक एवं लोकप्रिय पुष्प गुलदाउदी. विश्व कृषि संचार tuojh8 पृष्ट 49—56.

v Mdkdqljh ct yky एवं **fl g vlj Mh**(2011) पर्णांगः एक अद्भुत एवं बहुपयोगी जैवसम्पदा. *विज्ञान* प्रगति **tuojh** पृष्ट 43–46.

fl g , e dsएवं l a; deli (2011) मनमोहक जरबेरा. विश्व कृषि संचार जनवरी, अंक 8 पृष्ठ 47—49. fl g , e dsएवं deli l a; (2011) भव्य पुष्प कार्नेशन. विज्ञान प्रगति tuojhपृष्ट 29—32.

BOOK / BOOK CHAPTERS

Bagler Ganesh (2010) Complex Network Models of Protein: Structures—Structural correlates of biophysical properties. ISBN: 3843358605. Germany. Lambert Academic Publishing, 140pp.

Chaudhary A, Singh B and **Ahuja PS** (2010) Recent developments in biotechnology and chemistry of podophyllum. In *Medicinal Plant Biotechnology*, CABI, pp. 321–333.

Kaul K (2010) Effect of sowing dates on flower yield in Marigold. In: *Encyclopedia of Agricultural Sciences* Vol. 3, Eds. Gomase V & Gomase S, Serial Publications, New Delhi, p 194.

Kaul K, Bakshi SK and **Qazi GN** (2010) Molecular discrimination of medicinal *Hypericum* perforatum by RAPD analysis. In: *Encyclopedia of Agricultural Sciences* Vol. 5, Eds. Gomase V & Gomase S, Serial Publications, New Delhi, p 324.

Kiran Babu GD and **Singh B** (2010) Characteristics variation of lavender oil produced by different hydrodistillation techniques. In: *Comprehensive Bioactive Natural Products*; *Quality Control & Standardization* Vol. 8, Eds. Gupta VK, Taneja SC, Gupta BD, Stadium Press LLC, USA, pp. 221-235.

Mukharjee D and **Singh MK** (2011) Commercial floriculture in a lucrative and nascent farm sector in India. In: *Farm Sector Development Emerging Issue*, Ed. Gupta DD Agrobios, India, pp. 203-224.

Mukherjee D (2008) Specialty Cut Flowers: Production Technologies. ISBN: 8189863029 Kolkata: Naya Udyog, xvi, 614pp.

Pati PK, Kaur N, Sharma M and **Ahuja PS** (2010) *In vitro* propagation of Rose. In: *Protocols for In Vitro Propagation of Ornamental Plants, Methods in Molecular Biology,* Vol. 589 Eds. Jain SM and Ochatt SJ (DOI:10.1007/978-1-60327-114-116). Humana Press, a part of Springer Science + Business Media, LLC, pp. 163-176.

Rawat GS, Adhikari BS and Uniyal SK (2011) Rangelands of eastern Ladakh: threatened plant communities and strategies for their conservation. In: *Global Change, biodiversity and livelihoods in cold desert regions of Asia*. Eds. Saxena et al., Bishen Singh Mahendra Pal Singh, Dehradun, pp. 51–59.

Kumar Y, Hallan V and Zaidi AA (2010) Emerging begomovirus problems in India. In: *Emerging Geminiviral Diseases and their Management*, Eds. P Sharma, RK Gaur and M Ikegami, Nova Science Publishers, Inc, pp 105–128.

CONFERENCE AND SYMPOSIUM

Agnihotri VK, Kumar R, Sharma A, Thakur S and **Singh B** (2010) Essential oil composition of leaves of natural sweetener plant Stevia (*Stevia rebaudiana* Bertoni) growing in north-western Himalayas, Symposium on Prospectus of Stevia, IHBT, Palampur, September 24-25 (Poster Presentation).

Ahuja PS (2010) Functional genome approaches in tea, International Symposium on Tea (*Camellia sinensis*) Genome, Schenzhen, China, May 13–14.

Bhardwaj G, Yadav AK, Singh S, and **Sharma A** (2010) Effect of gamma irradiation on nuclear DNA content in *Stevia rebaudiana*, Symposium on Prospects of Stevia, IHBT, Palampur, September 24-25 (Poster Presentation).

Bhardwaj G, Yadav AK, Singh S, Sharma A and **Ahuja PS** (2010) Standardization of buffer and estimation of genome size of *Stevia rebaudiana* Bertoni through flow cytometric analysis, Symposium on Prospects of Stevia, IHBT, Palampur, September 24–25 (Poster Presentation).

Birhane N, Kindie HK, Worku T, Kumar R, Singh B, Sood A and Ahuja PS (2010) Introduction of natural sweetener plant Stevia (*Stevia rebaudiana* Berrtoni) in Ethiopia, Symposium on Prospectus of Stevia, IHBT, Palampur, September 24–25 (Poster Presentation).

Brar J, Nadha HK and **Sood A** (2010) Bamboo propagation for conservation and sustainable development, Proceedings of National Seminar on Productivity Enhancement and Value Addition of Bamboos, Ranchi, Jharkhand, March 9-10.

Chawla A, Kumar A, Uniyal SK, Vats SK, Rana RK, Ahuja PS and Kumar S (2010) Exploratory studies on climate change and adaptation of species complexes, International workshop on Biodiversity and Climate Change, IIT Kharagpur, December 19 -22 (Oral Presentation).

Chawla A, Kumar S and **Ahuja PS** (2010) Long term ecological monitoring of high altitude temperate, alpine and cold desert ecosystems in western Himalaya, International Workshop on Biodiversity and Climate Change, Centre for Ocean, Rivers, Atmosphere and Land Sciences (CORAL), IIT Kharagpur, December 19–22 (Oral Presentation).

Chawla A, Kumari A, Om Parkash, Jaryan V, Uniyal SK, Vats SK and Brij Lal (2010) Noteworthy contribution to the fern flora of Great Himalayan National Park, western Himalaya, International Symposium-Ferns and Fern Allies-Diversity, Bioprospection and Conservation, IHBT, Palampur, November 10-12 (Poster Presentation).

Devi K, Sharma M and **Ahuja PS** (2010) Effect of season on bud sprouting and *in vitro* propagation through somatic embryogenesis in *Crocus sativus* L. National Seminar on Technological Innovations in Saffron, Srinagar, November 25–26, p. 23.

Devi K, Sharma M, Singh MK and **Ahuja PS** (2011) Tissue Culture studies and growth performance evaluation of *in vitro* cormlets in saffron. National Symposium on Recent Advances

in Plant Tissue Culture and Biotechnological Research in India. & XXXII Annual Meet of Plant Tissue Culture Association (India), Bikaner, February 4-6 (Oral Presentation).

Jaitak V, Kaul VK, Kiran Babu GD, Singh B and **Ahuja PS** (2010) Introduction of *Stevia rebaudiana* – and its future prospects, Symposium on Prospects of Stevia, IHBT, Palampur, September 24–25 (Poster Presentation).

Joshi R, Gulati A, Bhattacharya N, Ghosh D and **Roy JK** (2010) Tea quality measurement by E-nose, E-tongue and E-vision (ENTV) systems, National Bilingual Conference on Agriconics and Food Processing Instrumentation, CSIO, Chandigarh, September 26-28.

Joshi R, Poonam, Shalika, Sood S, Kumar N, Gulati A and Gulati A (2011) Triterpenoid saponins with antifungal activity from tea seeds (*Camelia sinensis*), 17th Conference of National Magnetic Resonance Society on Magnetic Resonance in Pharmaceuticals, Guru Nanak Dev University (GNDU) Amritsar, Punjab, March 1-4 (Poster Presentation).

Kant R, **Kumari A** and **Brij Lal** (2010) Some interesting ferns growing on ancient chaurasi temples of Bharmour (Chamba), H.P., International Symposium-Ferns and Fern Allies-Diversity, Bioprospection and Conservation, IHBT, Palampur, November 10-12 (Poster Presentation).

Kaul K, Kumar S, Kaul VK and **Ahuja PS** (2010) *Stevia rebaudiana*: major steviol glycosides differential distribution in leaves and response to injury and wound signals, Symposium on Prospectus of Stevia, IHBT, Palampur, September 24-25 (Poster Presentation).

Kaur D, Sood P, Mehta R, Brar J, Nadha HK, Bhattacharya A and **Sood A** (2010) Biotechnological approaches to conservation and improvement of Bamboos, The Green Gold of Asia, Proceedings Bamboo–Plantations Management and its Utilization, Jodhpur.

Kiran Babu GD, Sharma M and **Singh B** (2010) Extraction and purification of steviol glycosides from *Stevia rebaudiana* – a review, Symposium on Prospects of Stevia, IHBT, Palampur, September 24–25 (Poster Presentation).

Kumar H, Kaul K, Gupta SB, Kaul VK, Kumar S and Ahuja PS (2010) Molecular regulation of steviosides biosynthesis in *Stevia rebaudiana* (Bertoni), Symposium on Prospects of Stevia, IHBT, Palampur, September 24–25 (Poster Presentation).

Kumar N (2011) Co-Chaired the session in 17th Conference of National Magnetic Resonance Society on Magnetic Resonance in Pharmaceuticals, Guru Nanak Dev University (GNDU) Amritsar, Punjab, March 1-4.

Kumar R, Ramesh K, Tehria S, Singh B and **Prasad R** (2010) Crop Weather Interaction studies in a natural sweetener plant (*Stevia rebaudiana* (Bert.) Bertoni) in Indian Western Himalaya, 7th Conference on Biometeorology, Albert Ludwigs University of Freiburg, Germany, April 12–14, 2010 (Oral Presentation).

Kumar R, Sharma S and **Singh B** (2010) Effect of microclimate manipulation on leaf characteristics and marker compound of Stevia (*Stevia rebaudiana* Bertoni), Symposium on Prospects of Stevia, IHBT, Palampur, September 24-25 (Poster Presentation).

Kumar R, Sharma S and **Thakre V** (2010). Effect of herbicides on growth, yield and oil composition of wild marigold (*Tagetes minuta* L.) in north western Himalaya, XIX National Symposium on Increasing Resource Management Approaches Towards Livelihood Security, UAS, Bangalore, December 2-4, 2010 (Poster Presentation).

Kumar V, Sharma V, Kumar N and **Singh B** (2011) Structure elucidation of diastereomeric furofuran lignans of *Zanthoxylum armatum* by NMR Spectroscopy, 17th Conference of National Magnetic Resonance Society on Magnetic Resonance in Pharmaceuticals, Guru Nanak Dev University (GNDU) Amritsar, Punjab, March 1-4 (Poster Presentation).

Kumar Y, Hallan V and **Zaidi AA** (2010) Generation of infectious clones and infectivity of tomato leaf curl Palampur virus, Conference on Whitefly and Thrips Transmitted Viruses, Delhi University South Campus, New Delhi, August 27–28 (Poster Presentation).

Kumar Y, Hallan V, Mukherjee SK and **Zaidi AA** (2010) Tomato leaf curl Palampur virus: identification of RNA silencing suppressor of the emerging begomovirus, Conference on Whitefly and Thrips Transmitted Viruses, Delhi University South Campus, New Delhi, August 27–28. A69 (Oral Presentation).

Kumari A and **Rai UN** (2010) Oxidative stress in *Ampelopteris prolifera* (Retz.) Copel. grown on fly ash dumping sites, International Symposium-Ferns and Fern Allies-Diversity, Bioprospection and Conservation, IHBT, Palampur, November 10-12 (Oral Presentation).

Kumari A, **Brij Lal**, **Om Parkash** and **Singh RD** (2010) Barot: A hot spot of fern diversity in Himachal Pradesh, International Symposium-Ferns and Fern Allies-Diversity, Bioprospection and Conservation, IHBT, Palampur, November 10-12 (Poster Presentation).

Kumari A, **Meenakshi**, **Gopichand**, **Singh RD** and **Kumar A** (2010) Spectroscopic analysis of arsenic uptake in *Pteris cretica* L., International Symposium-Ferns and Fern Allies-Diversity, Bioprospection and Conservation, IHBT, Palampur, November 10–12 (Poster Presentation).

Kumari A, Pakade YB, Brij Lal, Rai UN and **Tripathi RD** (2010) Biomonitoring of chromium-induced oxidative stress and metabolic adaptations in *Pteris cretica* L.—A common fern of Kangra valley HP, India, Fourth International Conference on Plants and Environmental Pollution, National Botanical Research Institute (CSIR), Lucknow, December 8–11 (Oral Presentation).

Mamta, Rahi P, Pathania V, Gulati A, Singh B and Tewari R (2010) Enhanced growth and glycosides content of *Stevia rebaudiana* Bertoni through application of microbial inoculants, Symposium on Prospects of Stevia, IHBT, Palampur, September 24–25 (Poster Presentation).

Rahi P, Kapoor R and **Gulati A** (2010) Potential for plant growth promotion and genetic diversity of rhizobia isolated from *Pisum sativum* from the Indian trans-Himalayas, 13th International Symposium on Microbial Ecology (ISME13), Seattle, USA, August 22-27.

Saini U, Bhattacharya A, Joshi R, Pal AK, Kaur D, Gulati A and Ahuja PS (2011) Flavonoid accumulation and their oxidation impart tolerance to drought stress in transgenic tea plants. National symposium on recent advances in Plant Tissue Cullture and Biotechnological Researches in India. Feb, 4-6, 2011, MN Institute of Applied Sciences, Bikaner, p. 45.

Sharma M, Sood A, Sharma P and **Ahuja PS** (2010) Micropropagation of *Stevia rebaudiana* Bertonii. Symposium on Prospects of *Stevia*, IHBT, Palampur, September 24-25 (Oral Presentation).

Sharma U, Saini R, Bobita, Kumar N and **Singh B** (2011) Diagnostic NMR signals for structure elucidation of steroidal saponins from *Asparagus racemosus*, 17th Conference of National Magnetic Resonance Society on Magnetic Resonance in Pharmaceuticals, Guru Nanak Dev University (GNDU) Amritsar, Punjab, March 1-4 (Poster Presentation).

Shil AK, Sharma D and **Das P** (2011) Solid supported metal nanoparticles: as a moisture stable heterogeneous catalyst applicable in vast area of organic synthesis, 13th CRSI National Symposium in Chemistry and the 5th CRSI-RSC Joint Symposium in Chemistry, NISER, Bhubaneswar, February 4-6 (Poster Presentation).

Singh RD (2010) R & D on medicinal plants in western Himalaya, International Conference on Rejuvenating Ayurveda-The classical Vedic skills of healthcare for global health challenges in 21st century, Baru Sahib, Sirmaur, HP, December 18–20 (Oral Presentation).

Sinha AK and **Kumar R** (2010) Green synthesis of bioactive compounds using ionic liquids and microwave, National Seminar on Chemistry Biology Interface: Recent Trends, PG College Ranikhet, Almora, Uttarakhand, October 28-30 (Oral Presentation).

Sinha AK, Thopte Y, Sharma SK, Sharma N and **Sharma N** (2011) One pot multi component synthesis of some bioactive phenolic employing green approaches, 13th CRSI National Symposium in Chemistry and the 5th CRSI-RSC Joint Symposium in Chemistry, NISER, Bhubaneswar, February 4-6(Poster Presentation).

Sood A (2010) Micropropagation of orchids using leaf segments, Orchid Conference, GB Pant Institute of Himalayan Environment and Development, Pantnagar, March 19-21.

Sood A, Sharma M, Bhattacharya A, Sharma RK, Sood P, Mehta R, Sharma V, Kaur D and Ahuja PS (2011) Bamboo propagation & improvement using biotechnological tools. National Symposium on Recent Advances in Plant Tissue Culture and Biotechnological Researches in India, MN Institute of Applied Sciences, Bikaner, February 4-6, 2011; p. 18.

Uniyal SK and **Chawla A** (2010) Importance of Himalaya for climate change studies and the visible imprints, Workshop on Mountain Biodiversity & Impacts of Climate Change with special reference to Himalayan Biodiversity Hotspot, G.B. Pant Institute of Himalayan Environment & Development, Kosi-Katarmal, Almora, December 6-8 (Oral Presentation).

Yadav AK, Singh S and **Dhiman R** (2010) Breeding behaviour study in *Stevia rebaudiana*, Symposium on Prospects of Stevia, IHBT, Palampur, September 24–25 (Poster Presentation).

Yadav AK, Singh S, Bhardwaj G, Sharma A and Ahuja PS (2010) Estimation of nuclear DNA content of *Stevia rebaudiana* Bertoni through flow cytometric analysis, Symposium on Prospects of Stevia, IHBT, Palampur, September 24–25 (Poster Presentation).

Yadav AK, Singh S, Dhiman R and Bhardwaj G (2010) Studies on floral developmental stages in *Stevia rebaudiana*, Symposium on Prospects of Stevia, IHBT, Palampur, September 24–25 (Poster Presentation).

Yadav AK, Singh S, Singh B and Ahuja PS (2010) Morphological and steviol glycoside variability in Stevia rebaudiana, Symposium on Prospects of Stevia, IHBT, Palampur, September 24-25 (Oral Presentation).

TECHNICAL BULLETIN/BROCHURE RELEASED

IHBT Annual Report-2009-10

गुलाब की व्यावसायिक खेती की तकनीक -सीएसआईआर-आई.एच.बी.टी., पालमपुर-हि.प्र.

Brochure of International Symposium on Ferns and Fern Allies: Diversity, Bioprospection and Conservation, CSIR-IHBT, Palampur (HP)

Proceedings International Symposium on Ferns and Fern Allies: Diversity, Bioprospection and Conservation, CSIR-IHBT, Palampur (HP)

IHBT Herbarium Catalogue, CSIR-IHBT, Palampur (HP)

Souvenir Symposium on Prospects of Stevia, CSIR-IHBT, Palampur (HP)

IHBT Tech Profile

DOORDARSHAN PROGRAMMES

Торіс	Date of Telecast	Name of Expert		
Telecasts on Doordarshan Kendra Shimla under Krishi Darshan Programme				
Cultivation and post harvest technology of lilium cut flower crop	15.04.2010	Dr. Markandey Singh		
Cultivation scope of kutki	18.05.2010	Dr. Varinder Singh & Dr. RK Sud		
Treatment of bamboo culms for enhancing their shelf-life	18.06.2010	Dr. Anil Sood, Sh. Om Parkash & Dr. RK Sud		
Tea garden management practices for harvesting high volume rain flush crop	02.07.2010	Dr. RK Sud		
Mobile distillation unit for aromatic crops for the growers of Himachal Pradesh	20.08.2010	Er. GD Kiranbabu		
Cultivation practices for chrysanthemum	07.09.2010	Dr. Markandey Singh		
Bird of Paradise – a high value floriculture crop	19.11.2010	Sh. D Dhyani		
Bird of Faradise – a fight value noticulture crop	25.11.2010 (Repeat)	Sii. D Diiyaiii		
	09.12.2010			
Diversity of ferns and their economic importance	29.12.2010	Dr. Brij Lal & Dr. Alka Kumari		
	(Repeat)	2 11 1 1 1 1 1 1 1 1 1 1 1 1 1 1 1 1 1		
Multiplication techniques and nursery management of chrysanthemum	31.03.2011	Dr. Markandey Singh & Dr. RK Sud		
Telecasts on Doordarshan Kendra Shimla under General Programme				
Foundation day celebrations of IHBT 07.06.2010 Dr. PS Ahuja				
Telecasts on the Palampur Cable Network (PCCN), Darpan TV				
Charcoal making from bamboo	07.07.2010	Dr. Anil Sood		
Importance of National Science Day	28.02.2011	Dr. PS Ahuja		

AWARDS

PS Ahuja: Professor Pran Nath Memorial Award-2007, the Indian Fern Society, Chandigarh.

Sudesh Kumar: CSIR Young Scientist Award- 2010 for research contribution in the field of Biological Sciences.

Gopaljee Jha: INSA (Indian National Science Academy) Young Scientists Award- 2010 in the field of plant sciences

Nandini Sharma, Upendra K Sharma, Ajai P Gupta Devla, Arun K Sinha, Brij Lal, PS Ahuja (2010) Dr. P.D. Sethi Award-2009 for the best Indian research papers using HPTLC.

Upendra K Sharma, Nandini Sharma, Arun K Sinha, Neeraj Kumar, Ajai P Gupta Devla, and Paramvir S Ahuja: (2010) Dr. P.D. Sethi Annual Award for the best paper in Pharmaceutical analysis (Certificate of merit award)

G Bhardwaj, AK Yadav, S Singh and **A Sharma** (2010) First prize in poster presentation in Symposium on Prospects of Stevia, IHBT, Palampur, September 24–25.

Birhane Nebiyu, Kindie Habtamu Kifle, Worku Tadele, Rakesh Kumar, Bikram Singh, Anil Sood and PS Ahuja: (2010) Third prize in poster presentation in Stevia symposium held at IHBT Palampur from September 24–25.

RECOGNITION

PS Ahuja: Fellow, the Indian Fern Society, Chandigarh

RD Singh: Nominated Technical Members of the State Medicinal Plants Board, Department of Ayurveda, Shimla, Govt. of HP

Brij Lal: Nominated Technical Members of the State Medicinal Plants Board, Department of Ayurveda, Shimla, Govt. of HP

Madhu Sharma: Elected Member, Plant Tissue Culture Association (India)

Sukhjinder Singh: Best Stall award at Rural Technology Mela organised by Rural Technology Park, National Institute of Rural Development, Ministry of Rural Development, Govt. of India, Hyderabad

PS Ahuja: (2010) Chaired the session in Indo-Italian workshop on Bacteria & Fungi for Fundamental Sustainability, Amity University Campus, NOIDA, November 29.

PS Ahuja: (2011) Co-Chaired the session in 17th Conference of National Magnetic Resonance Society on Magnetic Resonance in Pharmaceuticals, Guru Nanak Dev University (GNDU) Amritsar, Punjab, March 1-4.

Sanjay Kumar: Member, the Scientific Advisory Committee of J&K State Council for Science & Technology.

Sanjay Kumar: Co-Chaired the technical session on Himalayan Biodiversity on December 21, 2010 during International Workshop on "Biodiversity and Climate Change" organized by Centre for Oceans, Rivers, Atmosphere and Land Sciences, Indian Institute of Technology, Kharagpur, India.

Ph.D./M.Sc/ M. PHARMA/ B. Tech SUPERVISED

Awardee	Title of theses	Superviser	University / Institute
Ph.D. Awarded			
Abhishek Kumar	Synthetic studies of some bioactive C-alkylated phenolics and heteroaromatic compounds using green methodologies	AK Sinha	GNDU, Amritsar / IHBT
Neeraj Kumar	Study towards biologically active molecules involving phytochemical investigation of medicinal plants as well as synthesis of glutarimide analogue	Bikram Singh	Panjab University, Chandigarh /
Musharof M Hossain	Development of <i>in vitro</i> protocols for mass propagation and conservation of some economically important orchids	Madhu Sharma	Panjab Univer- sity, Chandigarh / IHBT

M.Sc. /M. Pharma Dissertation/Report Supervised			
Amol Kalia	Polyphasic characterization of thermophilic bacteria.	Arvind Gulati	GNDU, Amritsar
Anu Walia	Evaluation of antimicrobial potential of Cedrus deodara	Bikram Singh	MM College of Pharmacy, Mullana, Ambala
Archit Parmar	Synthesis of 2-amino-1,4-naphthoquinone from aromatic nitro compounds using heterogeneous catalyst and evaluation of their biological potential	Bikram Singh	Global College of Pharmacy, Anandpur Sahib, Ropar
Aruna Narang	Selection of antagonistic and fusaric acid tolerant <i>Trichoderma</i> species	V Shanmugam	GNDU, Amritsar

Arvind Sharma	Isolation characterization and quanti- fication of isolated components from Picrorrhiza kurrooa	Vijai K Agnihotri	Baba Isher Singh College of Phar- macy, Gagra (Moga)
Charu Bhardwaj	Suzuki-Miyaura cross coupling reaction under different solvent and basic conditions	Pralay Das	Dr. B.R. Ambedkar NIT, Jalandhar
Dimple Sharma	Isolation, characterization and Pharmacological investigation of secondary metabolites from <i>Asparagus racemosus</i> growing in Western Himalayan region	Bikram Singh	Lord Shiva College of Pharmacy, Sirsa
Jyotsna Dayma	Role of polyphenols in <i>Agrobacterium</i> mediated genetic transformation of plants	Amita Bhattacharya	CSK HPKV, Palampur
Karamvir Kaur	Partial purification and characterization of extracellular protease from psychrotrophic bacteria	Ramesh C Kasana	GNDU, Amritsar
Monolina Pal	Green protocol for aza-Michael reactions: a useful media for natural product synthesis	Pralay Das	Banasthali Vidy- apith, Rajasthan
Navneet Bhullar	Characterization and screening of thermophilic bacteria for industrially important enzymes	Arvind Gulati	GNDU, Amritsar
Nisha Bhatia	Genetic transformation of apple root- stock MM106	Amita Bhattacharya	Suresh Gyan Vihar University, Jaipur
Prateek Sharma	Development of green process for biologically active cinnamic acid deriva- tives synthesis through Heck coupling reaction	Pralay Das	Shoolini University, Solan
Ravi Gautam	Biotechnological improvement of Bacopa monieri	Amita Bhattacharya	Dolphin PG Institute of Biomedical and Natural Science, Dehradun
Savita Meshram	Isolation, purification and screening of bacteria for cyclodextrin glycosyl transferase production	Ramesh C Kasana	Dr. H.S. Gour University, Sagar
Sheenam Aery	Development of methodologies towards synthesis of secondary metabolites	Pralay Das	Banasthali University, Rajasthan
Soni Thakur	Chemical and pharmacological investigation of <i>Curcuma aromatica</i> growing in Western Himalayan Region	Vijai K Agnihotri	Sobhit University Meerut

Vikrant Arya	Pharmacognostical and Phytochemical investigation of <i>Crataegus oxycantha</i> Linn. Fruits	Bikram Singh	ASBASJSM College of Pharmacy, Bela, Ropar		
B Tech Report Super	B Tech Report Supervised				
Ila Chawla	Validation of Shikimate kinase gene expression due to <i>Cucumber mosaic virus</i> infection	V Hallan	Thapar Institute, Patiala		
Kanika Bajwa	Comparision of the heterologous expression of Apple stem grooving virus coat protein gene in different expression vector	AA Zaidi	DY Patil institute of Biotechnology and Bioinformatics, Pune		
Shashank Sharma	Agrobacterium mediated genetic transformation of apple rootstock B9	Amita Bhattacharya	Jaipur Engineer- ing College & Research Centre, Jaipur		

INVITED LECTURES

AK Sinha: Relevance of green chemistry in natural product chemistry and synthetic organic chemistry, National Seminar on chemistry biology interface: Recent Trends. P.G. College Ranikhet, Almora, Uttarakhand, October 28–30, 2010.

AK Sinha: Green approaches for the synthesis of bioactive compounds, National Conference on Green Chemistry-Recent Trends and Applications. DAV College, Amritsar, (Pb.), September 28-29, 2010.

Arvind Gulati: Stress tolerant and rhizosphere competent plant growth promoting microbial inoculants for improving agriculture productivity. Amity Institute of Microbial Technology, Amity University, Noida, (U.P.), March 23, 2011.

Ashu Gulati: Application of electronic sensors for predicting tea quality, National Bilingual Conference on Agrionics and Food Processing Instrumentation, CSIO, Chandigarh, (U.T), September 26–28, 2010.

Ashu Gulati: Orthodox black tea and application of E-vision and E-tongue, DST Workshop on Tea Quality Enhancement and Rapid Measurement", Tea Research Association, Tocklai, Jorhat, (Assam), September 3, 2010.

MK Singh: Commercial cultivation technology of Gerbera and Rose, training programme for farmers, Department of Horticulture, Una, (H.P.), April 20, 2010.

MK Singh: Protected cultivation technology of lilium and alstroemeria, summer school on Protected Cultivation for Enhanced Profitability, CSK HPKV, Palampur, (H.P.), September 6, 2010.

Neeraj Kumar: Chemical investigations of medicinal plants used in ayurveda & popular publications, RoTP programme organized by Ayush on Dravyaguna, Rajiv Gandhi Govt. Ayurvedic College, Paprola (H.P.), September 16, 2010.

Neeraj Kumar: Quality standards of medicinal plants, RoTP programme organized by Ayush on Dravyaguna, Rajiv Gandhi Govt. Ayurvedic College, Paprola (H.P.), September 16, 2010.

Neeraj Kumar: Recent analytical techniques for quality control of medicinal plants and their herbal formulations, RoTP programme organized by Ayush on Quality Control & Pharmacognosy for Teachers of Ayurveda, Siddha and Unani Colleges dealing with medicinal plants, ISM Joginder Nagar (H.P.), June 17, 2010.

Neeraj Kumar: Traditional knowledge guided investigation of Himalayan medicinal plants for biologically active molecules, RoTP programme organized by Ayush on Quality Control & Pharmacognosy for Teachers of Ayurveda, Siddha and Unani Colleges dealing with medicinal plants, ISM Joginder Nagar (H.P.), June 17, 2010.

Neeraj Kumar: Stereochemistry and isomerism, In-House-In Service Training for Teachers of Army School, Yol Cantt, Dharmshala (H.P.), May 28, 2010.

Pralay Das: Chemistry and its diversity, Gaur Mahavidyalaya, Malda, West Bengal, December 8, 2010.

Pralay Das: Chemistry and diversity, In-House-In Service Training for Teachers of Army School, Yol Cantt, Dharmshala (H.P.), May 28, 2010.

PS Ahuja: In Science Camp under the Internship Programme Innovation of Science Pursuit for Inspired Research (INSPIRE) of DST, GNDU, Amritsar, (Pb.), May 24-25, 2010.

PS Ahuja: Salient Biotechnological Achievement at IHBT. Biotechnica Chandigarh–2010, Panjab Univrsity, Chandigarh (U.T.), November 17, 2010.

PS Ahuja: Recent efforts in characterization, cultivation and conservation of some important medicinal plants, International Conference on Challenging and Emerging Dimensions in Medicianl/Herbal Plants and their Products: A Global Perspective, Chennai Trade Centre, Chennai, (TN), November 26-28, 2010.

PS Ahuja: Chief Guest and keynote speaker in the National Symposium on Frontiers and Avenues in Plant Sciences, Shiva College, University of Delhi, Delhi, January 20, 2011.

PS Ahuja: Keynote address during the Workshop on Techniques for *in vitro* pharming isolation and characterization of secondary metabolites for sustainance of medicinal plants, Department of Botany, CCS University, Meerut (U.P.), March 7, 2011.

RD Singh: Perspective of medicinal and aromatic plants cultivation under protected environments, Summer School on Protected Cultivation for Enhanced Profitability, CSK HPKV, Palampur, (H.P.), September 22, 2010.

Raja Ram: Propagation of commercially imortant cut flower crop by tissue culture, training programme for farmers, Department of Horticulture, Una, (H.P.), April 20, 2010.

Sanjay Kumar: Understanding altered molecular dynamics in Himalayan ecosystem: implications for agricultural research under climate change scenario, International Conference on Preparing Agriculture for Climate Change organized by the Punjab Agriculture University, Ludhiana, (Pb.), February 7, 2011.

Sanjay Kumar: Agri-instrumentation for tea, genomics and environment, One day workshop during Golden Jubilee Celebration of CSIO, CSIO, Chandigarh, (U.T.), February 23, 2010

Sanjay Kumar: Bioprospecting genes, enzymes and processes from Himalayan flora for plant adaptation and synthetic biology, Central University of Punjab, Bathinda (Pb.), September 28, 2010.

Sanjay Kumar: Exploratory studies on climate change and adaptation of species complexes at technical session on Himalayan Biodiversity, International Workshop on Biodiversity and Climate Change" organized by Centre for Oceans, Rivers, Atmosphere and Land Sciences, Indian Institute of Technology, Kharagpur, (W.B.), December 19-22, 2010.

Som Dutt: Biotechnology: platform for sustaining mankind and nature, organized under DBT sponsored star college project scheme, Bioscience Division, Govt. College Dharmshala, (H.P.), October 29, 2010.

Subhash C Yadav: Development of antidiabetic Nanomedicine from Stevioside (2011), International Symposium on the Safe Use of Nanomaterials at Indian Institute of Toxicology Research, Lucknow, (U.P.), February 1–3, 2011.

V Shanmugam: Fusaric acid detoxification and chitinase expression in an antagonistic *Trichoderma harzianum* S17TH. BARD, Workshop on Trichoderma: Molecular mechanisms and applications of biocontrol in agriculture, Haifa, Israel, October 12–15, 2010.

GUEST LECTURES

Prof. AS Brar: Vice Chancellor, GNDU, Amritsar, (Pb.) New development and structure determination of polymers by NMR spectroscopy, April 9, 2010.

Dr. Ankit Walia: Canada, Protein kinase regulation, April 19, 2010.

Dr. Arabinda Mitra: Executive Director, Indo-US Science and Technology Forum (IUSSTF), Indo-US Science and Technology Cooperation: Prospective and opportunities, May 7, 2010.

Dr. Ganesh Bagler: Max-Planck Institute for Molecular Genetics, Computational modeling of protein structure using network analysis, MPI, Germany, May 18, 2010.

Prof. Daya Singh Sandhu: Fulbright-Nehru Senior Research Scholar, GNDU, Amritsar, (Pb.), Mental health, June 2, 2010.

Dr. Bal Ram Singh: Director, Botulinum Research Center, University of Massachusetts, Dartmouth, Botulinum neurotoxin vs. neuromedicine - basic and applied research, June 7, 2010.

Prof. Jean Kallerhoff: Associate Professor, Plant Biotechnology and Environmental Sciences, ECOLAB, INTP-ENSAT, Approaches towards sustainability, June 8, 2010.

Dr. Marina Barba: Director, Consiglio per la Ricerca e la sperimentazione in Agricoltura, Centro di Ricerca per la Patologia Vegetale, Rome, Plant Pathology Research Center: Main activities, July 2, 2010.

Sh. Kewal Krishan: Computer and Unicode, NIC, New Delhi, July 23, 2010

Prof. ML Sharma: Panjab University, Chandigarh, Plants sample preparation technique for ultramicrotomy and limitation, September 3, 2010.

Dr. Heike Schneider: Head, Research Division Transport Dynamics, Institute of Chemistry and Dynamics of the Geosphere, ICG-3, Phytosphere, Forschungszentrum Julich GmbH, Wilhelm-Johnen-Strabe, Julich, Germany, Phenotyping, November 19, 2010.

Dr. SK Sharma: Vice Chancellor, CSK HPKV, Palampur, (H.P.), Genetics as a career, January 24, 2011.

Dr. Gagan Garg: Assistant Professor, IIT Mandi, (H.P.), Mathematics, January 25, 2011.

Prof. S Ananthakrishnan: Adjunct Professor and Raja Ramanna Fellow, Pune University, Radio Astronomy, January 27, 2011.

Dr. Lalji Singh: Bhatnagar Fellow and Former Director, CCMB, Hyderabad, (A.P.), Mystery of our origin, January 27, 2011.

Dr. Lalji Singh: Bhatnagar Fellow and Former Director, CCMB, Hyderabad, (A.P.), Science of establishing individual identity: past, present and future, January 28, 2011

Dr. Vasudevan Ramesh: University of Manchester, March 4, 2011.

Dr. Heike Schneider: Head, Research Division, Transport Dynamics, Institute of Chemistry and Dynamics of the Geosphere, ICG-3, Phytosphere, Forschungszentrum Julich GmbH, Wilhelm-Johnen-Strabe, Julich, Germany, Do Acid Mucopolysaccharides play a major functional role in regulating plant water relations?, March 15, 2011.

Dr. Heike Schneider: Head, Research Division Transport Dynamics, Institute of Chemistry and Dynamics of the Geosphere, ICG-3, Phytosphere, Forschungszentrum Julich GmbH, Wilhelm-Johnen-Strabe, Julich, Germany, Nondestructive phenotyping— new approaches to evaluate resource use efficiency and stress tolerance of various model and crop plants, March 23, 2011.

Prof. Gerhard Kost: Department of Systematic Botany and Mycology, Head of the Herbarium Marburgense, Germany, Mycorrhiza-driving force of evolution, March 28, 2011.

TRAINING/WORKSHOP/MEETING ORGANIZED

Brain storming session on Floriculture in the Future, May 13, 2010: 17 participants; Coordinator: **Dr. Markandey Singh**

3rd meeting of the monitoring committee, CSIR on Rural, SC/ST, Women, North East & Tribal (RSWNET) Sector, June 11-12, 2010; Coordinator: **Dr. Virendra Singh**

Workshop on The Bioinformatics of Next Generation Sequencing, June 17-18, 2010: 16 participants; Coordinator: **Dr. Ravi Shankar**

Training on Identification, demarcation and benchmarking the ecological attributes of permanent plots for long-term monitoring and data recording, July 1-16, 2010: participants were the scientific /technical personnel and research scholars of CSIR-IIIM, Jammu; Coordinator: **Dr. Amit Chawla**

IHBT-Industry interactive meet under DSIR sponsored project entitled Technology & Innovation Management Centre at IHBT, Palampur, July 09, 2010: 9 participants; Coordinator: **Dr. Aparna Maitra Pati**

Meeting of scientists of National Remote Sensing Centre (NRSC-ISRO), Hyderabad and Institute of Himalayan Bioresource Technology, CSIR, Palampur, for initiating a joint collaborative program under the Geospatial Decision Support for Greening India Initiative – Resilience and Mitigating perspectives of Indian Vegetation under Climate Change, IHBT Palampur, July 28-29, 2010; Co-ordinator: **Er. Amit Kumar**

Workshop on Medicinal and Aromatic Plants at Chamba under DSIR sponsored project entitled Technology & Innovation Management Centre at IHBT, Palampur, August 17, 2010: 71 participants; Coordinator: **Dr. Aparna Maitra Pati**

IHBT- Herbal Industry interactive meet under DSIR sponsored project entitled Technology & Innovation Management Centre at IHBT, Palampur, August 23, 2010: 24 participants; Coordinator: **Dr. Aparna Maitra Pati**

IHBT-Food Industry interactive meet under DSIR sponsored project entitled Technology & Innovation Management Centre at IHBT, Palampur, August 27, 2010: 14 participants; Coordinator: **Dr. Aparna Maitra Pati**

Meeting of the Ayurvedic Pharmacopoeial Committee (an apex scientific body constituted by Govt. of India) at IHBT, September 8, 2010; Coordinator: **Dr. Brij Lal**

Training programme on Agrotechonology of medicinal and aromatic plants to the delegates of ETHIO Agri CEFT, Plc. Ethiopia at IHBT Palampur, September 16-October 15, 2010: Coordinator: **Dr. Rakesh Kumar**

Training on Biological sample handling and specimen preparation for transmission electron microscopy (TEM), September 27 - October 1, 2010, 15 participants; Coordinator: **Dr. Subhash Chandra Yadav**

Workshop on Cultivation of Himalayan aromatic oils for fragrances and flavors, organized by IHBT, Himalayan Phytochemical and Grower Association in association with Essential Oil Association of India, October 3, 2010, 44 participants; Coordinator: **Dr. Bikram Singh**.

Training programme on Medicinal & Aromatic Plant Production, January 18-20, 2011, 20 participants; Coordinator: **Dr. Virendra Singh**

INSPIRE (Innovation in Science Pursuit for Inspired Research) Internship—2010 Science Camp, January 24–28, 2011, 143 participants; Coordinator: **Dr. Aparna Maitra Pati**

Demonstration-cum-training programme on Cultivation and post harvest technology of commercially important cut flower crops, February 21-23, 2011: 41 participants; Coordinator: **Dr. Markandey Singh**

Demonstration-cum-training programme on Cultivation and post harvest technology of commercially important cut flower crops, March 15, 2011: 19 participants; Coordinator: **Dr. Markandey Singh**

Training on Handling and safe use of Scanning Electron Microscope, March 28-31, 2011, 8 Participants; Coordinator: **Dr. Subhash Chandra Yadav**

CONFERENCES/SYMPOSIA ORGANIZED

Symposium on Prospects of Stevia organized by IHBT Palampur on September 24-25, 2010: 100 participants; Conveners: **Dr. Sanat Sujat Singh** and **Dr. Ashok Kumar Yadav**

International Symposium on Ferns and Fern Allies: Diversity, Bioprospection and Conservation, November 10-12, 2010: 80 participants; Organizing Secretary: **Dr. Brij Lal**

Symposium on Magnetic Resonance in Pharmaceuticals and 17th Conference of National Magnetic Society, organized by GNDU, Amritsar and IHBT Palampur at GNDU, Amritsar from March 1-4, 2011; Coconvener: **Dr. Neeraj Kumar**

National symposium cum workshop on Application of TEM in Advance Nanobiology and Life Sciences, October 4-8, 2010: 45 participants; Convener: **Dr. Subhash Chandra Yadav**

VISITS ABROAD

Rakesh Kumar: To present paper at 7th BIOMET Conference at Albert-LUDWIGS-Univ. of Freeburg, Germany, April 12-14, 2010.

PS Ahuja and **RK Sharma:** To attend International Conference on progress of 1000 Plant Animal Reference Genomes Project and 2010 International Symposium on Tea (*Camellia sinensis*) Genome, Shenzhen, China, May 13-14, 2010.

Markandey Singh and **Sukhjinder Singh:** Exposure visit to scientific institutions in Taiwan under the scheme National Programme for training of scientists and technologists working in Govt. sector, Department of Science and Technology, Government of India, May 31-June 4, 2010.

V Shanmugam: To attend workshop on *Trichoderma*: Molecular Mechanisms and Applications of Biocontrol in Agriculture Technion-IIT, Haifa, Israel, October 12–15, 2010.

TRAININGS IMPARTED

Fifty eight (58) students from different Institutes/ Universities:

- Banasthali University, Rajasthan
- Thapar University, Patiala
- Shaheed Udham Singh College of Engg. & Tech., Tangori, Mohali
- Kanya Gurukul Mahavidyalaya, Haridwar
- Dr. DY Patil College of Biotech. & Bioinformatics, Pune
- Jaipur Engg. College & Research Centre, Jaipur
- Dr HS Gour University, Sagar
- Guru Nanak Dev University, Amritsar
- Dr. BR Ambedkar NIT, Jalandhar

- Punjab University, Chandigarh
- Punjabi University, Patiala
- Amity University, Noida
- Univ. Instt. of Engineering & Technology, Punjab University, Chandigarh
- Jaypee Univ. Instt. of Information Tech. Waknaghat, Solan
- Beant College of Engg. & Tech., Gurdaspur
- Suresh Gyan Vihar University Jaipur
- Maharishi Markendeshavar University, Mullana, Ambala
- Punjab Technical University, Jalandhar
- Baba Isher Singh College of Pharmacy, Gagra, Moga
- Amar Shaheed Baba Ajit Singh, Jujhar Singh Memorial Postgraduate College of Pharmacy, Bela, Ropar
- Rayat Institute of Pharmacy, Railmajra, Ropar
- Lord Shiva College of Pharmacy, Sirsa
- Shoolini University, Solan

LINKAGES

International

- CRA Centro di Ricerca per la Patologia Vegetale, Roma, Italy
- Ethio Agri-CEFT Plc, Ethiopia
- Institute of Chemistry and Dynamics of the Geosphere, ICG-3: Phytosphere, Forschungszentrum Jülich GmbH, Jülich, Germany
- Instituto de Bioquímica y Biología Molecular (IBBM), Facultad de Ciencias Exactas, Calles 47 y 115, 1900 La Plata, Argentina
- Pannon University, H-8200 Veszprem, Egyetem u. 10, Hungary
- Procter & Gamble, England, UK

National

Government/Autonomous/PSU

- · Biotech Consortium India Ltd., New Delhi
- Botanical Survey of India, Dehradun, Uttrakhand
- Commission for Scientific and Technical Terminology, Govt. of India, New Delhi
- CSK Himachal Pradesh Krishi Vishwavidyalaya, Palampur, H.P.
- District Rural Development Agency, Mandi, Himachal Prdaesh
- Dr.YS Parmar University of Horticulture and Forestry, Nauni, Solan, H.P.
- Govt. of Mizoram, Aizwal, Mizoram

- Guru Nank Dev University, Amritsar, Punjab
- Himachal Pradesh Horticultural Produce Marketing & Processing Corporation Limited (HPMC), Shimla, Himachal Pradesh
- Indo-Soviet Friendship College of Pharmacy, Moga, Punjab
- National Dairy Research Institute, Karnal, Haryana
- Panjab University, Chandigarh (UT)
- Punjab Agricultural University, Ludhiana, Punjab
- Punjabi University, Patiala, Punjab
- Sant Longowal Institute of Engg. Tech., Longowal, Sangrur, Punjab
- Space Applications Centre (SAC), ISRO, Ahmedabad, Gujarat
- Tea Research Association, Tocklai, Assam
- The Chief Conservator of Forests (Admn.) cum Project Director, Punchkula, Haryana
- TN Medical College & BYL Nair Ch. Hospital, Mumbai Central, Mumbai
- United Planters Association of South India (UPASI), Valparai, Tamil Nadu
- Uttrakhand Bamboo and Fiber Development Board (UBFDB), Dehradun, Uttrakhand

Private

- Andel Equipment Pvt. Ltd., Mohali, Punjab
- Aroma Aromatics and Flavours, Baddi, Solan, H.P.
- Baba Ghulam Shah Badshah University, Rajouri, J&K
- Contractor Agro Processing Pvt. Ltd., Ahmedabad, Gujarat
- Crystal Phosphate, Karnal, Haryana
- Jagat Foundry, Batala, Punjab
- Jallan Trinitea Processing Pvt. Ltd., Gurgaon, Haryana
- Kanan Devan Hills Plantation Pvt. Ltd., Munnar, Kerala
- Kangra Valley Extraction Pvt. Ltd., Chandigarh, (UT)
- Krishidhan Research Foundation Pvt. Ltd., Indore, Madhya Pradesh
- Krishna Food & Seeds Processors, Gurdaspur, Punjab
- Mahindra Shubhlabh Services Ltd., Mohali, Punjab
- Merck Specialties Pvt. Ltd., Bengaluru, Karnataka
- MESCO Equipments Pvt. Ltd., Kolkata, West Bengal
- Multiplex Bio-Tech Pvt. Ltd., Bangaluru, Karnataka
- Namiex Chemicals Pvt. Ltd., Pathankot, Punjab
- National Masala Mills (J&K) Pvt. Ltd., Anantnag, J&K
- Panacea Biotec Ltd., New Delhi
- Panacea Biotec Pvt. Ltd., Lalru, Punjab
- Rescholar Equipment, Ambala Cantt., Haryana

- Thapar University, Patiala, Punjab
- Thirumalai Chemicals Pvt. Ltd., Vellore, Tamil Nadu
- Vadamalai Consultancy Services, Bangaluru, Karnataka

NGO

- Yog Manav Vikas Trust, Banikhet, H.P.
- Farmer First Foundation, New Delhi

MEMORANDUM OF UNDERSTANDING (MoU)

Date	Agreement with	Purpose
June 16, 2010	NHPC, Nagwain, District- Mandi, Himachal Pradesh (Head Quarter at Faridabad, Haryana)	Plantation/ revegetation of 10 nos. closed dumping sites of Parbati H.E. Project Stage-II through Integrated Biotechnologi- cal approach
August 28, 2010	Punjabi University, Patiala	Revalidation
September 10, 2010	Wildlife Wing, Forest Department, Himachal Pradesh	Assessment of floral and habitat diversity and collection of data to compare / monitor vegetation of Great Himalayan National Park (GHNP), Wildlife Sanctuaries (WLFs) as part of Long Term Ecological Monitoring"
September 22, 2010	M/s Himachal Pradesh Horticultural Produce Marketing & Processing corporation Limited (HPMC), Nigam Vihar, Shimla - 171002	Processing of apple pomace for value added product development
September 23, 2010	Department of Clinical Pharma- cology, TN Medical College & BYL Nair Ch. Hospital Mumbai	Pertaining to the research targeting immunomodulatory activities of isolated and synthesized compounds
January 5, 2011	M/s Crystal Phosphate, 106, Shastri Grain Market, Karnal, Haryana	Synthesis of 5- Bromo-2-(3-Chloropyridin-2-yl)-2H-pyrazole-3-carboxylic acid
February 25, 2011	M/s Krishna Food & Seeds Processors Plot No. 26, Industrial Area Gurdaspur, Punjab	Cultivation and post harvest technology of commercially important cut flower crops

MEETING ATTENDED

Amit Kumar: Himachal Pradesh secretariat, Shimla, Application of geo-informatics in developmental planning- Gujarat experiences, November 10, 2010.

Brij Lal: CSIR, New Delhi, Second Sectoral Monitoring Committee Meeting on CSIR Network Projects, March 23, 2011.

Brij Lal: HRDC, Ghaziabad, Uttar Pradesh, Task Force Meeting of Comprehensive Traditional Knowledge Digital Library (CTKDL), April 26, 2010.

RD Singh and **Arvind Gulati**: NBRI, Lucknow, Brain storming session for the network project Bioprospection and Plant diversity for the XII Five Year Plan, September 28-29, 2010.

SK Uniyal: Department of Biotechnology, New Delhi, a meeting of Expert Group to take forward Indian Bioresource Information Network, June 25, 2010.

SK Vats and **Brij Lal**: Shimla, WWF- India and State Council for Science, Technology and Environment Consultation Meeting: Voices from High Altitudes- Mainstreaming in State Action Plan on Climate Change (SAPCC), January 17, 2011.

PARTICIPATION IN EXHIBITIONS

MK Singh, Mukhtiar Singh, Sukhjinder Singh, Sanjay Kumar, Ajay Parmar, Arvind K Verma, VS Dhadwal and Khushal Chand Katoch: CSIR Technofest (Agri. Theme), Pragati Maidan, New Delhi, November 14-17, 2010.

MK Singh: Agrovision-2011, Reshambagh, Nagpur, March 4-7, 2011.

MK Singh: Flower Show, Rotary Bhawan, Palampur (HP), March 20, 2011.

Sanjay Kumar, Arvind K Verma and Sukhjinder Singh: State Level Holi Mela, March 17-20, 2010.

Sanjay Kumar: Flower Show, Kangra Ghati Greesham Utsav, Police Ground Dharmashala, Dharmshala, June 6, 2010

Sukhjinder Singh: Rural Technology Mela at National Institute of Rural Development (NIRD), Hyderabad, February 2-5, 2011.

Virendra Singh and **Sukhjinder Singh**: Seminar-cum-demonstration on MAPs at Pasighat, Arunachal Pradesh, September 17-18, 2010.

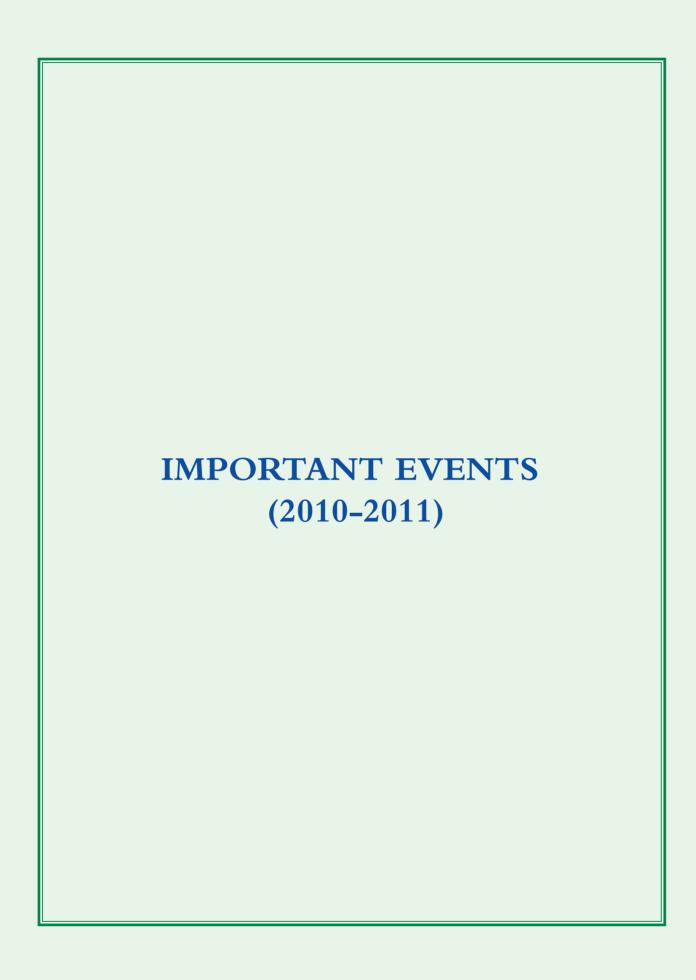
VISITORS

- Prof. AS Brar, Vice Chancellor, GNDU. Amritsar, April 09, 2010
- Dr. Ankit Walia, Canada, April 19, 2010

- Dr. Arabinda Mitra, Executive Director, Indo-US Science and Technology Forum (IUSSTF), May 7, 2010
- Dr. Ganesh Bagler, Max-Planck Institute for Molecular Genetics, Germany, May 18, 2010
- Prajapita Brahma Kumaries: Ishwariya Vishwa Vidyalaya, Palampur at IHBT, May 22, 2010
- Prof. Daya Singh Sandhu, Fulbright-Nehru Senior Research Scholar, GNDU, Amritsar, June 02, 2010
- Dr. Bal Ram Singh, Director, Botulinum Research Center, University of Massachusetts, Dartmouth, June 7, 2010
- Prof. Jean Kallerhoff, Associate Professor, Plant Biotechnology and Environmental Sciences, University Strasbourg, France, June 8, 2010
- Dr. Marina Barba, Director, Consiglio perla Ricercaela sperimentazione in Agricoltura, Centrodi Ricerca perla Patologia Vegetale, Rome, Italy, July 02, 2010
- Prof. ML Sharma, Panjab University, Chandigarh, September 3, 2010
- Dr. Ilio Montanari Jr., CPQBA-UNICAMP. Caixa Postal 6171. 13081-970 Campinas-SP, Brazil, September 24-25, 2010
- Mr. Nebiyu Birhane, Mr. Habtamu Kifle Kindie and Mr. Tadele Worku, Ethio Agri Ceft Plc, Addis Ababa, Ethiopia, September 24–25, 2010
- Dr. Marc Storms, FEI, The Netherlands, October 4-8, 2010
- Ms. Vandana Srivastava IDAS, Joint Secretary and Financial Adviser, October 25, 2010
- Dr. Joanne M Sharpe, Treasurer, International Association of Pteridologists, USA, November 10–12, 2010
- Christopher Roy Fraser-Jenkins, Royal Botanic Garden, Edinburgh, UK, November 10-12, 2010
- Annette Schölch, D-69121, Heidelberg, Langgewann 22, Germany, November 10-12, 2010
- Monica Palacio-Rios, Instituto de Ecología, A.C., Mexico, November 10-12, 2010
- Dr. Heike Schneider, Head, Research Division Transport Dynamics, Institute of Chemistry and Dynamics of the Geosphere, ICG-3, Phytosphere, Forschungszentrum Julich GmbH, Wilhelm-Johnen-Strabe, Julich, Germany, November 18-22, 2010 and March 11-23, 2011
- Dr. A Bagchi, Assistant Professor, University of Minnesota, USA, January 6, 2011
- Dr. Gagan Garg, Assistant Professor, IIT Mandi, H.P., January 25, 2011
- Prof S Ananthakrishnan, Adjunct Professor & Raja Ramanna Fellow, Electronic Science Deptt.,
 Pune University, Ganeshkhind, Pune, January 26–29, 2011
- Dr. Lalji Singh, Bhatnagar Fellow and Former Director, CCMB Hyderabad, January 27-29, 2011
- Dr. Umesh K Sharma, Scientist, DST, India, January 28, 2011
- Dr. Vasudevan Ramesh, University of Manchester, UK, March 4, 2011
- Dr. Gerhard Kost, Professor, Department of Systematic Botany and Mycology, Head of the Herbarium Marburgense, Germany, March 28, 2011

GROUP VISITORS

Visitors	No. of visitors
Students from Educational Institutes	834
Farmers, NGOs and Govt. Officials	964
Total Visitors	1798



National Technology Day

The institute celebrated the National Technology Day on May 11, 2010 and Prof. Khetrapal, Director, Centre of Biomedical Magnetic Resonance. Lucknow delivered the key note lecture on "The century of interdisciplinary research". Prof. Furgan Qamar, Vice Chancellor of the Central University,



Himachal Pradesh was the Guest of Honour on this occasion. The function was presided over by Prof. PK Seth, Chief Executive Officer, Biotech Park, Lucknow.

IHBT Foundation Day



The institute celebrated its 28th Foundation Day on June 7, 2010. Dr. Rajesh S Gokhale, Director, IGIB, New Delhi delivered the Foundation Day lecture on "Synthetic genomics harnessing the power of genomics to solve global challenges". Presiding over the function, Prof. KL Chopra, Former Director, IIT Kharagpur addressed the august gathering on the topic entitled "Ethical Issues for Science & Technology".

Exposure Visit

Four days exposure visit from June 28–July 1, 2010 to Puspa Gujral Science City, Kapurthala, Chandigarh and Industrial Area, Baddi was organized for school children under DSIR sponsored project entitled "Technology and Innovation Management Center at IHBT, Palampur". Total 30 students along with science teachers from two schools i.e. Govt. Sr. Sec. School, Khalet and S. Shobha Singh Govt. High School, Andreta participated.



Students and teachers with IHBT staff members

हिन्दी दिवस

हिन्दी दिवस समारोह के अवसर पर कुलपित, सी. एस.के.हि.प्र. कृषि विश्वविद्यालय, पालमपुर मंगलवार दिनांक 14.09.2010 को संस्थान के सभागार में ''कृषि जैवविविधता प्रबंधन'' विषय पर संभाषण दिया।



Symposium

The institute organised symposium on "Prospects of Stevia" during September 24-25, 2010 with an objective to provide platform for researchers, academicians and industrialists to interact and discuss various issues related to development of this crop at national level.



Prof. VL Chopra inaugurated the symposium by lighting the lamp

Participants of the symposium

CSIR Foundation Day

CSIR Foundation Day was celebrated on September 26, 2010 and Prof. KK Bhutani, Director, NIPER Mohali delivered the foundation day lecture on "Drug Discovery and Development: Necessity in Indian Context".

On this occasion, Chief Guest Prof. Prem Kumar Dhumal, Hon'ble Chief Minister of Himachal Pradesh inaugurated the "Regulatory Research Centre". Prof.VL Chopra, Former Member, Planning Commission presided over the function

Technology adoption award to flower grower

Sh. Ranjit Singh, a progressive flower grower initiated cultivation of commercial cut flowers like lilium and chrysanthemum at VPO Chachian, Kangra (H.P.). In view of the income realized by the grower by adopting IHBT technologies, he was awarded "Technology Adoption Award-2009" by IHBT.


CSIR FOUNDATION DAY



Prof. Prem Kumar Dhumal, Hon'ble Chief Minister, as Chief Guest on CSIR Foundation Day



Release of technical bulletin on Rose



CSIR Technology Adoption Award to Sh. Ranjit Singh on Foundation Day

Inauguration of Regulatory Research Centre (RRC)





Prof. Prem Kumar Dhumal, Hon'ble Chief Minister, H.P. inaugurating the RRC on September 26, 2010



A view of RRC

Workshop

Workshop on Himalayan aromatic oils for fragrances and flovours was jointly organized by IHBT, Essential Oil Association of India, Delhi & Himalayan Phytochemical and Grower's Association (H.P.) on October 3, 2010.



Symposium-cum-Workshop

A Symposium-cum-workshop on Application of TEM in Advance Nanobiology and Life Sciences was jointly organized by IHBT, Icon Analytical and FEI The Netherlands on October 4-8, 2010.



International Symposium on Fern

International Symposium on Ferns and Fern Allies: Diversity, Bioprospection and Conservation was organized during November 10-12, 2010 with the sponsorship of Indian Fern Society, Chandigarh. The symposium was attended by 80 participants including foreign delegates.




Fernery at IHBT

A Fernery was inaugurated by Prof. SS Bir, FNA, FNASc, Professor Emeritus of Botany, Punjabi University, Patiala, Punjab on November 10, 2010.



Prof. SS Bir inaugurated the Fernery



A view of the Fernery

CSIR Technofest-2010 (November 14-27, 2010)




IHBT AT CSIR TECHNOFEST-2010





INSPIRE




Students, teachers and IHBT faculty

The institute organised INSPIRE Internship–2010 Science Camp from January 24-28, 2011, sponsored by the Department of Science and Technology, Govt. of India, New Delhi. The camp was attended by 143 students.











Motivation of meritorious students of H.P. towards S&T under INSPIRE programme

Shanti Swarup Bhatnagar Memorial (Indoor Zonal) Tournament

The institute and CSIR Sports Promotion Board, New Delhi organized SSBMT during February 10-12, 2011. A total of 170 sport persons from 10 CSIR laboratories participated in the badminton, bridge, carom, chess etc.









A view of games

National Science Day

The institute celebrated National Science Day by observing Open Day on February 28, 2011 and students from schools in and around Palampur were apprised of the scientific research activities of the institute. Professor Dr. Narpinder Singh of GNDU, Amritsar, Punjab delivered a talk on "Food in India: Security and Post-harvest Processing- A Challenge".



RESEARCH COUNCIL

CHAIRMAN

Prof. Sudhir K Sopory, FNA

Vice Chancellor Jawahar Lal Nehru University, New Mehrauli Road, New Delhi-110 067

MEMBERS

Prof. Deepak Pental

Director

Centre for Genetic Manipulation of Crop Plants, Delhi University South Campus, New Delhi – 110021

Prof. JS Singh

Professor Emeritus Centre for Advanced Study in Botany Banaras Hindu University, Varanasi-221 005

Prof. Alok Bhattacharya

Professor School of Life Sciences, Jawaharlal Nehru University, New Delhi-110 067

Prof. KN Ganesh

Director

Indian Institute of Science Education and Research, Sutarwadi, Pashan, Pune-411 021

ERMANENT INVITEE

Head or Nominee

Planning & Performance Division (PPD) Council of Scientific & Industrial Research New Delhi-110 001

MEMBER SECRETARY

Dr. Aparna Maitra Pati

Scientist & Head Planning Project Monitoring & Evaluation CSIR-Institute of Himalayan Bioresource Technology, Palampur-176 061 (H.P.)

Dr. S Natesh

Senior Advisor & Head, International Collaboration Department of Biotechnology New Delhi - 110 003

Dr. Girish Sahni

Director
CSIR-Institute of Microbial Technology
Chandigarh-160 036

Dr. Chandra Shekhar

Director CSIR-Central Electronics Engineering Research Institute Pilani-333 031

Dr. Rajesh Jain

Joint Managing Director Panacea Biotec Ltd., New Delhi-110 044

DIRECTOR

Dr. PS Ahuja

CSIR-Institute of Himalayan Bioresource Technology, Palampur-176 061 (H.P.)

MANAGEMENT COUNCIL

CHAIRMAN

Dr. PS Ahuja

Director

CSIR-Institute of Himalayan Bioresource Technology

Palampur-H.P.

MEMBERS

Dr. Ram A Vishvakarma

Director

CSIR-Indian Institute of Integrative Medicine

Jammu-J&K

Dr. Sanjay Kumar

Scientist

CSIR-Institute of Himalayan Bioresource

Technology, Palampur-H.P.

Dr. Sanjay Unival

Scientist

CSIR-Institute of Himalayan Bioresource

Technology, Palampur-H.P.

Dr. Raja Ram

Principal Technical Officer

CSIR-Institute of Himalayan Bioresource

Technology, Palampur-H.P.

MEMBER SECRETARY

Sh. RK Dhar

Controller of Administration

CSIR-Institute of Himalayan Bioresource

Technology, Palampur-H.P.

Dr. Bikram Singh

Scientist

CSIR-Institute of Himalayan Bioresource

Technology, Palampur-H.P.

Dr. Aparna Maitra Pati

Scientist

CSIR-Institute of Himalayan Bioresource

Technology, Palampur-H.P.

Dr. Sudesh Yadav

Scientist

CSIR-Institute of Himalayan Bioresource

Technology, Palampur-H.P.

Sh. Sunil Kumr

Finance & Accounts Officer

CSIR-Institute of Himalayan Bioresource

Technology, Palampur-H.P.

IHBT Staff

Director

Dr. PS Ahuja

Scientist Gr. IV(6)

Dr. Anil Sood

Scientist Gr. IV(5)

Dr. RD Singh

Dr. Arvind Gulati

Dr. Bikram Singh

Dr. Sanjay Kumar

Dr. SAA Zaidi

Dr. AK Sinha

Dr. Virendra Singh

Dr. HP Singh

Dr. Madhu Sharma

Scientist Gr. IV(4)

Er. KK Singh

Sh. D Dhyani

Dr. Ashu Gulati

Dr. Brij Lal

Dr .RK Sud

Dr. Amita Bhattacharya

Dr. Aparna Maitra Pati

Er. GD Kiran Babu

Dr. Gopi Chand

Scientist Gr. IV(3)

Dr. SK Vats

Dr. Markandey Singh

Dr. V Shanmugam

Dr. Vipin Hallan

Dr. Sanjay K Uniyal

Dr. RK Sharma

Er. Amit Kumar

Dr. Y Sreenivasulu

Dr. Sudesh Kumar

Scientist Gr. IV(2)

Dr. Sanat Sujat Singh

Dr. Rakesh Kumar

Dr. Som Dutt

Di. Soili Duit

Dr. RC Kasana

Dr. Shashi Bhushan

Dr. Gopaljee Jha

Dr. Gireesh Nadda

Dr. Neeraj Kumar

Dr. Chandra Shekher Seth

Dr. Pralay Das

Dr .Vijai K Agnihotri

Dr. Amit Bafana

Dr. Ravi Shankar

Dr. Probir Kumar Pal

Dr. Subhash Chandra Yadav

Dr. Anil K Singh

Scientist Gr. IV(1)

Dr. Partha Ghosh

Er. Mohit Sharma

Dr. Ashok Kumar

Dr. Yogesh B Pakade

Principal Technical Officer

Sh. RKBindal

Dr. Raja Ram

Senior Technical Officer (3)

Sh. Mukhtiar Singh

Dr. RK Ogra

Sh. Om Prakash

Senior Technical Officer (2)

Dr. Kiran Kaul

Sh. RK Tandon

Sh. RS Shekhawat

Senior Technical Officer (1)

Sh. Sukhjinder Singh

Er. Sandeep Tripathi

Technical Officer

Sh. Vikrant Gautam

Sh. Ramdeen Prasad

Sh. JS Bisht

Sh. Rakesh Verma

Sh. Anil Kumar

Technical Assistant

Sh. Ramjee Lal Meena

Sh. Sanjay Kumar

Ms. Arti Katiyar

Sh. Jasbeer Singh

Sh. Mukesh Gautam

Sh. Sanjoy K Chanda

Sh. Om Parkash

Sh. Digvijay Singh

Sh. Prashanta Kumar Behera

Ms. Vijay Lata Pathania

Sh. Pabitra Gain

Ms. Meenakshi

Sh. Shiv Kumar

Sh. Arvind Kumar

Senior Technician (2)

Sh. Santosh Kumar

Sh. Gian Chand

Sh. Janak Singh

Sh. VS Dhadwal

Sh. Khushal Chand

Sh. Dhruv Kumar

Sh. Ajay Parmar

Sh. Karandeep

Sh. Om Prakash

Senior Technician (1)

Sh. Kewal Chand

Technician (2)

Sh. Bhushan Kumar

Sh. Harmesh Chand

Sh. Ramesh Kumar

Sh. Dhraub Kumar

Sh. Parveen Kumar Sh. Kuldip Singh

Technician (1)

Sh. Sanjay Kumar

Sh. Avinash Chander Rana

Sh. Sandeep Sood

Sh. Ranjeet Singh

Sh. Ajay Kumar

Sh. Susheel Kumar

Sh. Surjeet Singh

Sh. Arvind Kant

Smt. Jasveer Kaur

Sh. Vikas Kumar

Lab Assistant

Sh. Naresh Kumar Sh. Prem Parkash

Lab Attendant (1) Sh. Baldev Singh

Sh. Shyam Lal

Ms. Raini Devi Chettri

Sh. Yam Bahadur Chettri

Sh. Jagdish Chand

Sh. Uttam Chand

Sh. Balak Ram

Sh. Kuldip Singh

Sh. Balwant Raj

CSIR-IHBT Annual Report 2010-11

Sh. Girja Nand Sh. Deepak Sood Ms. Anupma Saini Sh. Shamsher Singh

Controller of Administration

Sh. RK Dhar

Finance & Accounts Officer

Sh. Sunil Kumar

Private Secretary

Sh. JK Prashar

Section Officer (Gen.)

Sh. Rajesh Punia

Section Officer (S&P)

Sh. Ajay Sharma

Senior Translator

Sh. Sanjay Kumar

Senior Stenographer

Sh. Didar Singh

Assistant Gr. I (General)

Sh. DR Mishra Sh. Shanti Kumar Sh. Raj Kumar Assistant Gr. I (F&A)

Sh. RP Sharma Sh. Manoj Kumar

Assistant Gr. I (S&P)

Smt. Vimla Devi

Security Assistant

Sh. Karan Singh Guleria

Assistant Gr. II (Gen.)

Sh. Parveen Singh

Ms. Santosh Kumari

Sh. Baldev

Sh. Kiran Kumar

Assistant Gr. II (F&A)

Smt. Aruna Kumari

Assistant Gr. II (S&P)

Sh. Rajeev Sood

Sh. Puneet Kumar

Assistant Gr.I II (Gen.)

Smt. Pooja Awasthi

Driver

Sh. Partap Chand Sh. Braham Dass

Coupon Clerk

Sh. Anand Sharma

Cook

Sh. Oman Singh

Sh. Karan Singh

Peon

Sh. Thaman Bahadur

Sh. Nand Lal

Chowkidar

Sh. Baleshwar Prasad

Sh. Parshotam Lal

Sh. Jagat Ram

Sh. Bahadur Ram

Sh. Ramesh Kumar

Sh. Kuldip Singh

Bearer

Sh. Bipan Kumar

Wash Boy

Sh. Shankar

Tea Maker

Sh. Bipan Gurang

Farash

Ms. Rujala Devi

Safaikarmchari

Ms. Krishna Devi

NEWLY JOINED

Scientific & Technical Staff Scientist	
Dr. Anil Kumar Singh	07.03.2011
Sr. Tech. Officer (1)	
Dr. Avnesh Kumari	13.01.2011 (A/N)
Technical Officer	
Sh. Vivesh Sood	21.01.2011
Sh. Vinayak S Madnalwar	21.02.2011
Sh. Mahesh Sukapaka	24.02.2011
Technical Assistant	
Sh. Arvind Kumar Verma, Tech. Asstt. Gr.III(1)	09.07.2010
Administrative Staff	
Stores & Purchase Officer Sh. Surinder Kumar	27 12 2010
Sii. Suringer Kumar	27.12.2010
Section Officer	
Sh. Inderjit Singh	22.11.2010
Executive Asstt	
Sh. Vipin Kumar,	29.10.2010
Sh. Laxmi Narayan Pandey	20.12.2010
SUPERANNUATION	
Sh. Brajinder Singh, Tech. Officer Gr. III(5)	31.12.2010
VOLUNTARY RETIREMENT SCHEME	
Ms. Renu Sood, Sr. Stenographer	04.09.2010
Sh. Amar Singh, Helper	25.01.2011
TRANSFER	
Sh. VK Julka, Stores & Purchase Officer to CSIR Complex, New Delhi	21.04.2010
Sh. Darshan Singh, Section Officer (F & A), IIIM, Jammu	21.04.2010
Sh. Devanand, Asstt.(Gen.) to NML Jamshedpur, Jharkhand	14.10.2010
Sh. Kailash Chand, Asstt. (S&P) to NISCAIR, Delhi	29.12.2011
Sh. Akhilesh Kumar, Asstt. (S&P) to AMPRI, Bhopal, MP	04.03.2011
RESIGNED	
Dr. D K Tewary, Scientist Gr. IV(2)	04.05.2010
Dr. Vineeta Tripathi, Scientist Gr. IV(1)	17.06.2010
Dr. Manoj K Modi, Scientist Gr. IV(2)	03.09.2010
Sh. Vijay R Thakre, Tech. Officer	13.09.2010

Scientist Fellow

Dr. Amit Chawla

Dr. Shivani

Dr. Ganesh B Bagler

Principal Investigators

Dr. Alka Kumari Dr. Jyoti Bhardwaj

Dr. Lakhmir Singh

CSIR-TWAS Fellow

Sh. Richard Chalo Mouki (Post Graduate Fellow)

Senior Research Fellow

Sh. N Ajit Singh

Ms. Priyanka Sood

Ms. Rupali Mehta

Sh. Arun Kumar

Sh. Karan Acharya

Sh. Praveen Rahi

Sh. Vikas Jaitak

Sh. Pankaj Bhardwaj

Ms. Kiran Devi

Sh. Upendra Kumar Sharma

Ms. Tanuja Rana

Sh. Vikas

Ms. Nandini Sharma

Sh. Vikrant Jaryan

Ms. Bandna

Sh. Rakesh Kumar

Ms. Pushpinder Kaur

Ms. Abha Chaudhary

Ms. Devinder Kaur

Sh. Upendra Sharma

Sh. Vinay Kumar

Sh. Vineet Kumar

Ms. Archana Thakur

Ms. Naina Sharma

Ms. Yashika Walia

Ms. Karnika Thakur

Ms. Parul Gahlan

Ms. Reenu Kumari

Sh. Dharminder Sharma

Ms. Shammi Bhatti

Ms. Rupali Jandrotia

Sh. Vishal Kumar

Junior Research Fellow

Sh. Sewa Singh

Sh. Anish Kaachra

Sh. Ramdhan

Sh. Praveen Guleria

Ms. Amrina Shafi

Ms.Rimpy Diman

Sh. Arun Kumar Shil

Sh. Nitul Ranjan Guha

Sh. Yogesh Abaso Thopate

Ms. Pritu Pratibha

Sh. Sandeep Kumar

Ms. Mrigaya Mehra

Ms. Sushila Sharma

Ms. Shalu

Sh. Indu Barwal

Sh. Andhare Nitin Hauserao

Ms. Vandna Chawla (JRF-INSPIRE FELLOW)

Sh. Aditya Kulshreshtha

आईएचबीटी से लौटे छात्र सम्मानित 🖊 हिमाचन नैव संबर्ध प्रोद्येशिकी 🖁

विस्त नीवस्ताता, नागतिय बच्चा ।
प्राथमान नीवसीयता प्रीवर्धिकारी प्राच्यान नीवसीयता प्रीवर्धिकारी प्राच्यान ।
प्रत्याप्त में अवस्थित (एक्टार हान्सिक प्रतिक्रित में प्राच्या नीवसी प्रतिक्रित में प्राच्या निवास ।
प्रत्याची प्रतिक्रित हान्या हिन्दी प्रत्याची व स्तिति नीवसी नीवसी मान्या नीवसीयता नीवसीयत

के विकिन्न कोची से इसकी में बैदिर में अपने



नगरेत कार्य के रेनचे इंटानेताका रचुना के विमित्तन मेवारी विद्यविन्हें को प्रमान पत्र प्रतान क्यांते हुए।

कार्य में जन सर्वात किया । स्थान के पोर्ट के पोर्ट की कार्य के प्रेर कार्य कार्य के कार्य कार्य के कार्य कार्य के कार्य

वैज्ञानिक तकनीकों पर मंथन

पालमुच्य 11 जून (भूप): देश के तकते कहे वैज्ञानिक संगठन सी.ऐस.आई.क्ट. इस जनीज केंद्रें हेतू विकस्तित तकनीकों पर मंत्रन हेतू

एक राष्ट्रीय करों या कार्यशास्त्र हिम्मान व जैव सम्पद्ध हो हो। पासे संस्थान प्रस्तानपूर में आगोजित की गई जिसमें देशभर में निवत ही एक आई अमा के 17 संबदनों

के 44 प्रतिनिधारी में उपस्थित एवं करवाई। कार्यकाल में हिम्मलय केव सम्पन्न प्रीकृतिको संस्थान के विदेशन छ, भी,एस, आहुन्स, एन ई आई एम. टी.

जोसहर असम के निदेशक दा, भी की राष्ट्र में ग्री एक आई. आर. के प्रतिनिध डा. एम.के, कुलांक्स किया करा से उपस्थित थे।

पुष्प विकास पर हुआ मंथन

फिन्स, राबीस स्पेति और फिनीर निर्दे के इब पुत्र उत्पद्धनों ने पान दिखा। पंत्रक कृषि विशे के पुत्र दिखा। दिखान के पूर्व विभावन्त्रक क परिद्वार कि ने अन्तर्रहीय स्तर

क्रियान की संबंध प्रीविकेटी संबंधन प्रत्यपुत्र में विकास संवंदी से तथा की विद्यालया प्रत्यपुत्र के सामार्थ (तथा) कर में स्थान के कि तिर की तथा प्रत्यपुत्र के सामार्थ (तथा) कर में स्थान के कि तिर की तथा मूर्त कर में स्थान के स्थान के स्थान के तथा के तथा के तथा प्रत्य सामार्थ के स्थान सामार्थिय क्षा कर में स्थान के तथा के तथा के तथा पूर्ण करने के तथा मार्थिय क्षा कर सामार्थ के स्थान के तथा तथा के तथा तथा तथा के तथा के तथा तथा तथा तथा तथा तथा तथा त



चाय की गुणवत्ता सुधार के उपाय बताए

आयोजन चेत्री वी स्टांड स्था में किया स्था हम जिल्ला स्था में पुणका सुकार के पुणका सुकार के लिए कर से लिख सार

प्रकार पहा हो है । विद्या हो किया है के किया है किया

कार्यः ५ सभ्यो (कार्यः) अञ्चलको को आक्री लोग्य वाय विकारत नेकारेका वर्ष वीर्वितियो अञ्चलक वी जानकारी दें. नहीं अस्तरत कार्यमूर्त के प्रोत्यक्ष में पात्र नुकरक कुल्य के विकार विकार स्थापन में में अस्तित जानकारी यो अस्तित वर्षों ही

विश्व व्यवस्थाः वी.स्य व्यवस्थाः युक्तकाः कर्येषः वे भी भाग करणस्य स्र्यूपे क्षेत्रेचे दिश्यः दिस्त इत्य विश्वितः से

पालमञ्जू (कांगहा)। प्रदेश में मानाप्रदेशक पुत्र उत्पास और सिरम्भ पर एक दिल्लीन नार्यस्था पर्यावरण संस्थाण में सहायक है कि विश्व प्राप्त स्वाव प्राप्त के विश्व प्राप्त स्वाव कि विश्व प्राप्त स्वाव कि विश्व प्राप्त कि विश्व कि व

'शोघ करते रहें वैज्ञानिक'

पार्थिक र्वत्राच्या स्थापित । विभाग विभाग विभाग विभाग स्थापित । विभाग व

फूलों से लदेगा लाहुल-स्पीति

THE



में नहें फिसलों की संभावनाए (तलाओं) उथा दिल स्वार करें जीता सामा के देश अपनों ने कुट के स्वार्थ के सी में दिल में सामा के देश के सी में दिल भारत है किया के सामा के देश के सी में दिल में सामा के देश के सी में दिल में सामा के सिक्त के सी में दिल में सामा के सिक्त के सी में दिल में सामा के सिक्त के सी में दिल में दिल के सिमा में किया में सामा के सिक्त के सी में सामा के सिक्त के सी में सामा के सिक्त के सी मा में सामा के सी में सामा के सी में सामा के सी मा में सी मा में सी में सामा के सी में सी में सामा के सी में सी मा में सी में सी

संस्थान में संगोष्ठी का आयोजन

पासनपुर, 18 दिसाना (अ.त.) : कृषि के क्षेत्र में संख्य व्यवसातीना का दौर है, जिसके चलते न्यं एकनीकों के बल पर जिस्तानी को अवसरी भारे अवगत करवामा जा रहा है। विज्ञावन नैव संपर्ध प्रोडींगिकी संस्थान आरे अत्यात करवामा जा रहा है। क्षणावत नह समय प्राच्छा कर स्थान पादम्बुद में मंगीकों के अववाद वर बांकि विशोधा का केन्द्रमण करों ने बताचा कि फसलों को जो विश्वान पुरुषका पहुँचाई है उन्हें उन्हों करों विशोधक तर करने में एक महत्त्वपूर्ण पुणिका निभाव है। उन्हें दशा यह विशाद हो विशोधनों के निय महत्त्वपूर्ण मन वार्ट है। इस संबोधि के चौदान विशोध विशोधनों के निय महत्त्वपूर्ण मन वार्ट है। इस संबोधि के चौदान विशोध विश्वान पर होगा व वार्टी करते किसानों के विश्व वन बीधारिया का इस खोजने का प्रवास होगा, जिन्हें अपी एक इस नहीं किया गया है। इस शंभोड़ों में क्ट्रियों से आप विशेष्ट्रों ने पी शियनते की है। संस्थान के निर्देशक छ. पी.भी. अधूना ने नताना कि संस्थान दारा नागवानी व कृषि पर लिहीब कार्य किया जा रहत है। संस्थान में लिहीबर्सों ने ऐसे कर्त शोध भी किए हैं जिसका भीष्य फानदा किसानों व बागवानों ने उठाना है।

लें छात्र : डा. शर्मा

सीएरअर्द्धआर इटनीशा कार्यक्रम गुल ्र अस्य प्रशास वर्षे प्रमुख्य की प्रशास करते हैं कर जी का अध्या किया उनकी नहीं के प्रशास अपनेता की का स्थास करते हैं कि वी वहां के प्रशास अपनेता की का स्थास की किया के प्रशास करता के कि

/मधुमेह से लड़गा गुणकारक स्टीविया

आईएचबीटी में दो दिवसीय कार्यशाद्भा शुरू



धलमपुर संएमआईअर के पलगुर किया रहीय क्रिमत्सय मैच संरघ् (कांगड़ा)। नंदानआठक के पानमूर्त किया एशीय हिमाइय जैया सीराय प्रीटिंगिकी सन्तान में सुक्रावा की नर्दीक्षित की संभावता किया का थे कियानिय सीरायी सुरू हुई। इसका मुकाइय मोजन आशी के पूर्व सन्दर्भ पहुंच्या की की सुर्व सन्दर्भ पहुंच्या की सीराय के पूर्व पर प्रकार दलते हर कहा कि स्ट्रेनिय

आपते क्या प्रक है। हा जेट्ट चेप्रहाने क्या कि अने वाले समय में इन शसती के उत्पादन से दिलान एवं उद्गमी जीवत लाभ उद्गीत का क्षप्रदेश सरीक्षी में देख के लिनिन प्रजर्वे से प्रमुख जैवानिक विकासित, इसोनों के प्रतिनिधिधी स्वरूप जनभा 100 प्रतिभागी इस कसला से संबंधित मुद्दी का चर्चा करेंगे। इस भीते। पर संस्थान के विदेशक ज परमधीर सिंह आहुत्ता, का विनेद मित हा अर्थना सिंह, या असीम, ज दिर अभित सुद, जा इसएस क्टोच, ठ के कुलपूर्वण, मुख्यमा दिले महित कर तथ लोग त्यीचार दो।

पालमपुर में फलों-फूलों के विषाणुओं पर मंथन

National workshop on CSIR technologies begins 294 un unit of the control and the co

प्रदेश के 54 पृष्य उत्पादकों ने आईएसबीटी कार्यशाला में लिया भाग

ord norm Dr. Fill. Has, 31 NTEST, Joshus, Assess: A.S. Standelli, G. U.S. R. net 12Fin. Al. For states, Dr. S. relaternia Graph CSAI Director Graph ing 10c CSIB Programmers

देश में मेरे का विकास बन करना है जा देव

कारण 250 हेन्सेया से आह भेव हैं अध्यक्षिक नक्तिक में पूर्ण स्टीविया की खेती की पर्याप्त विकास का सम्बद्ध सिंह अहुना संभावनाएं : पीएस आहुजा

Other diseases, comings I was finement the other state of the case of the case

Camp on research

में प्रदेश के पूर्व बताराओं के समूह को रिपलियर के अल्ब के प्रवास को तीतपुर को लगने के लिए स्वय

पा अनुरान प्राप्त करने का आग्ना किया। कार्यशासा में वा नवनीया शर्मा, किवन कुमा: बीग्रट, बिपैन

देव, अरुबी प्रतीकर, द्वा मासंदेव सिंह सहित कई प्रमुख वैद्यालियों ने अस्तरण्याताच्या विकास पर अपने

in science concludes

MI SCHEMEC CORCLINGES

Minimum Statement State

प्रामणुड - विकास तीव समा वीतामी सीवाम प्रामणुड में और प्रिकृति वीताम प्राप्त करान किया है। विकास क्षाप्त करान का अनोवन किया पर विकास की व्यवस्था की व्यवस्था करान की मुक्तानिक वीताम अपूर्वा ।

सगंघ तेल पौधों के अधिक दोहन से प्रजातियां खतरे में

त्र के कैसरित ।



Service to the control of the contro



औषधि एवं सुगंध उत्पादन की दी जानकारी

